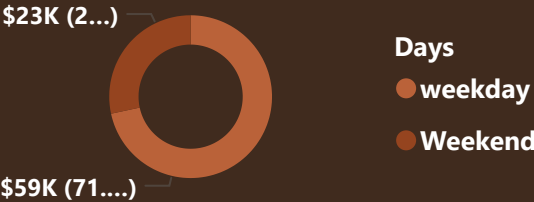
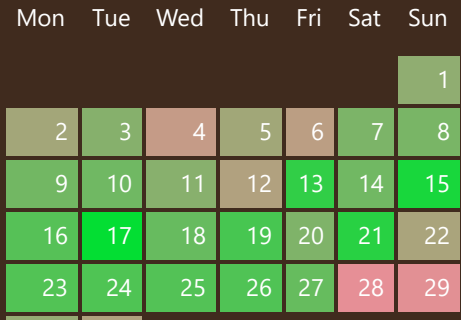


COFFEE SHOP SALES

Month&Year

January 2023



\$82K

TotalSales

▲ +inf vs LM



17K

TotalOrders

▲ +inf vs LM



25K


Total Quantity Sold

▲ +inf vs LM



sales trend over the period

Avg Daily Sales: \$2,635



Product by Sales



Hour	Mon	Tue	Wed	Thu	Fri	Sat	Sun
6	\$411	\$594	\$547	\$595		\$22	\$316
7	\$1,280	\$1,491	\$1,085	\$1,121	\$842	\$674	\$1,036
8	\$1,636	\$1,466	\$1,117	\$1,159	\$1,599	\$1,808	\$1,185
9	\$1,583	\$2,251	\$1,110	\$1,131	\$1,308	\$1,634	\$1,509
10	\$1,650	\$1,539	\$1,167	\$1,081	\$1,462	\$1,734	\$1,483
11	\$939	\$965	\$697	\$672	\$473	\$525	\$892
12	\$882	\$630	\$615	\$653	\$656	\$507	\$833
13	\$713	\$732	\$686	\$575	\$432	\$586	\$890
14	\$836	\$880	\$651	\$594	\$588	\$425	\$815
15	\$626	\$797	\$610	\$709	\$819	\$508	\$733

\$6,98,812

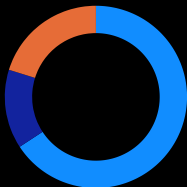
TotalSales

149116

TotalOrders

214470

Total Quantity Sold



● Sales

● Ord...

● Qua...

01-01-2023