

# Pizza Sales Performance Dashboard

38.31

Average Order Total

817.86K

Total Revenue

21.35K

Total Orders Placed

50K

Total Pizzas Sold

Friday Dinner Time

Busy\_day

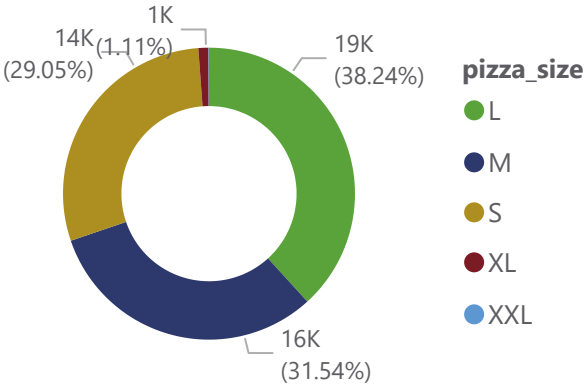
Best Selling Pizza

The Classic Deluxe Pizza

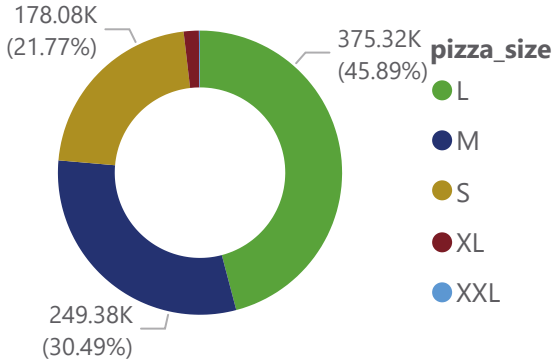
Worst Selling Pizza

The Brie Carre Pizza

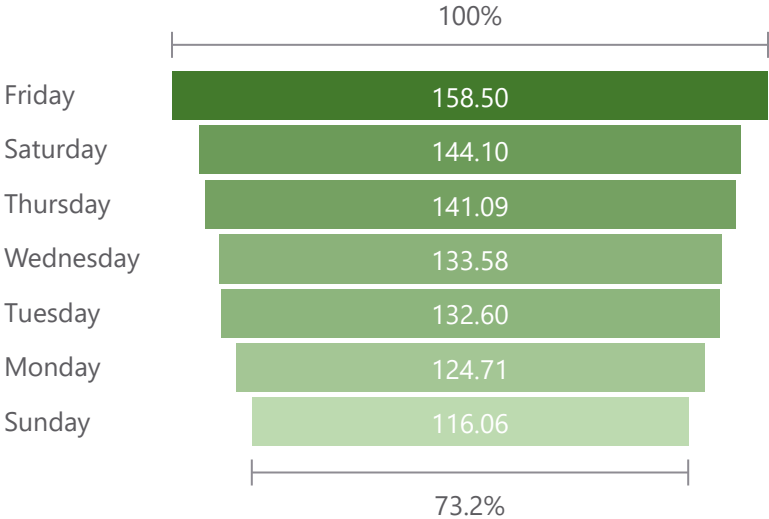
Total Pizzas Sold by Size



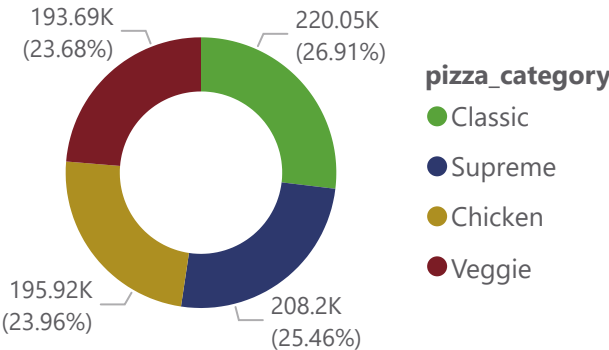
Revenue by Pizza Size



Average Pizza Made by Day of Week



Revenue by Pizza Category



pizza\_catego...

- ☐ Chicken
- ☐ Classic
- ☐ Supreme
- ☐ Veggie

Time slot

- ☐ Breakfast
- ☐ Dinner
- ☐ Lunch

Year, Quarter, ...

- ☐ 2015
- ☐ Qtr 1
- ☐ Qtr 2
- ☐ Qtr 3
- ☐ Qtr 4