



Google Developer Student Club

Bhilai Institute Of Technology Raipur

Connect Learn and Grow



GCCP Application Process

Google Cloud Career Practitioner


2. Refer this [FAQ Document](#) if you have any doubts/ queries.
3. To participate in this campaign, you are required to be a part of a campus which has a **registered Facilitator** for **Google Cloud Career Practitioners Pathway Campaign** as a part of GDSC Program.
4. Ensure you choose the right institution name before submitting because this campaign is primarily led by your campus Facilitator only. All the recognition and milestones will be shared with your campus Facilitators in the coming weeks.
5. Ensure and emphasise that you provide a NEW Skill Boosts Account link **created after Nov 3rd, 2022**. Else we will not accept them in the campaign
6. Ensure you provide the **correct email address** linked to the NEW Google Cloud Skill Boosts account in the form. Else we will not accept them in the campaign

All the submitted data will go through system validations and **anything that doesn't fall in the above criteria will be automatically rejected by the system**. No exceptions can be made once the form is submitted.

The last date to submit the form is **Nov 7th 10:00PM IST**

Thanks and looking forward to see you enrolled for the campaign 😊

shuklaarav10@gmail.com [Switch account](#)

 Draft saved

* Required

Email *

@gmail.com

Next

Page 1 of 5

Clear form

Never submit passwords through Google Forms.

This form was created inside of Google.com. [Privacy & Terms](#)



In addition, Credits may not be used to engage in mining cryptocurrency unless you obtain Google's written consent in advance, which consent may be revoked by Google in its discretion at any time.

You represent that (i) the credit is consistent with all applicable laws and regulations, including relevant ethics rules and laws; (ii) the provision of credits will not negatively impact Google's current or future ability to do business with your educational institution, (iii) You are not a resident of a US embargoed country, (v) You are not ordinarily a resident in a US embargoed country, and (iv) You are not otherwise prohibited by applicable export controls and sanctions programs from participating in the credit redemption program.

Communication & Tracking

* Google may contact you via email to provision benefits and send surveys and other communication related to the Google Cloud Career Practitioners Pathway Campaign.

* By joining, you agree to Google Cloud Training & your "Facilitators" tracking your grades and other activity in the learning program.

* By joining, you agree to share your contact information with your "Facilitators" so that they can reach out to you and help during the learning program.


I have read the above terms *

☒ Yes, I accept the terms

☐ I decline (By declining, you will not receive Google Cloud Skills Boost Access Code for the program)

[Back](#)

[Next](#)



Page 2 of 5

[Clear form](#)

Never submit passwords through Google Forms.

This form was created inside of Google.com. [Privacy & Terms](#)

Google Forms



ENG
IN



19:
06-11-202

5. Ensure and emphasise that you provide a NEW Skill Boosts Account link **created after Nov 3rd, 2022**. Else we will not accept them in the campaign

6. Ensure you provide the **correct email address** linked to the NEW Google Cloud Skill Boosts account in the form. Else we will not accept them in the campaign

All the submitted data will go through system validations and **anything that doesn't fall in the above criteria will be automatically rejected by the system**. No exceptions can be made once the form is submitted.

Your Full Name *

Your answer

Gender *

Choose

Select your institution name *

Choose



ENG
IN

1
06-11-2

International Institute of Information Technology (IIIT) - Bhubaneswar

Ahmedabad University

Kalyani Government Engineering College - Kalyani

School of Data Science and Forecasting - Indore

JSPM's Bhivarabai Sawant Institute of Technology & Research (BSIOTR) - Pune

Muthoot Institute of Technology and Science - Varikoli

Rajasthan Technical University - Kota

Gayatri Vidya Parishad College of Engineering for Women - Visakhapatnam

Ahmedabad Institute of Technology - Ahmedabad

Bhilai Institute of Technology - Raipur

Jawaharlal Nehru Technological University - Gurajada Vizianagaram



Please share your **Facilitator Referral Code** *

Note : Each campus facilitator has been assigned an **unique referral code**.
Please connect with the Facilitator in your campus to know more about it.

Your answer

Year of Graduation *

Choose

Do you have access to a working internet connection and a laptop with latest chrome browser? *

☐ Yes

☐ No

[Back](#)

[Next](#)

Page 3 of 5

[Clear form](#)

Never submit passwords through Google Forms.

This form was created inside of Google.com. [Privacy & Terms](#)

Google Forms

able to track your completions successfully.

1. Navigate to <https://www.cloudskillsboost.google>
2. Click on "Join" & create a New Account with an email address not used with Skills Boost Platform in the past. *(Creating an account is always free!)*

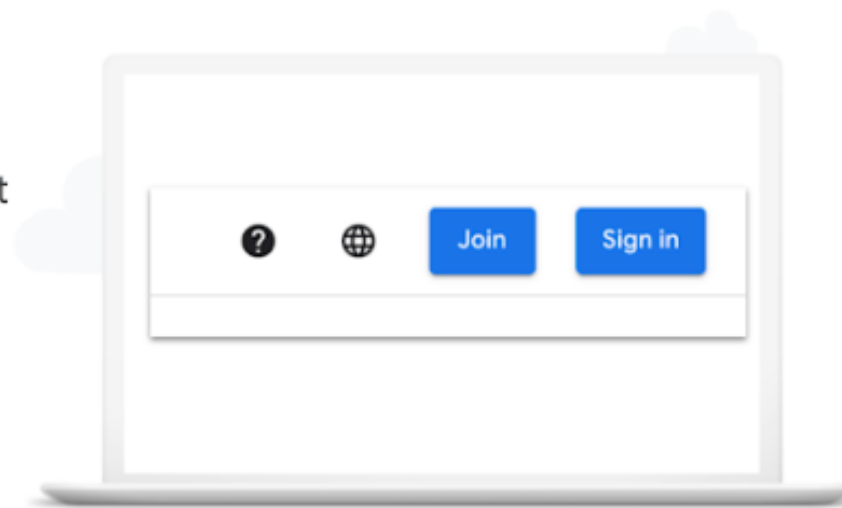
Note:


1. A New Account means creating the account on or after Nov 3rd, 2022 and before you submit the form
2. If you are using a mobile phone, then please switch to Desktop version for the best and exact experience.
3. For those who don't have an account : Follow the steps above to create an account for yourself.
4. For those who have an **existing account** : Since any of your old completions in the campaign won't be taken counted, it's best to **create a brand NEW account** on Google Cloud Skills Boost with a **different email ID** so that your progress can be tracked for those new badge completions. Hence please use the instructions below to create a new account.

Google Cloud

Join or Sign into
Google Cloud Skills Boost

In an Incognito/Private
browser window, go to:
www.cloudskillsboost.google.
Then click Join to create a new
account or Sign in to an
existing account.





Join

Sign in



st

nowledge

ption, now
ations.



Confirm your email address on Google Cloud Skills Boost

Hello! We need to verify that is your email address. Tap the button below to confirm:

[Confirm email address](#)

Didn't request this email?

No worries! Your address may have been entered by mistake. If you ignore or delete this email, nothing further will happen.

Thank you,
Google Cloud Skills Boost Support

© 2022 Qwiklabs, Inc. 325 Main Street, Cambridge, MA 02142 USA. You received this email to let you know about important changes to your Google Cloud Skills Boost account and services.

Gmail. [OK](#) [No thanks](#) [×](#)



www.cloudskillsboost.google.
Then click Join to create a new
account or Sign in to an
existing account.



Please verify that you have created a **NEW** account on Google Cloud Skills Boost *
on or after Nov 3rd, 2022.

☒ I verify

Confirm your email address linked to your Skills Boost Profile *

Make sure to **double check the email** that you provide with **no typos**.

Important Note : Enter the email which you used for creating the Skill Boosts Profile
above

Your answer

Back

Next

Page 4 of 5

Clear form

Never submit passwords through Google Forms.

This form was created inside of Google.com. [Privacy & Terms](#)

Google Forms

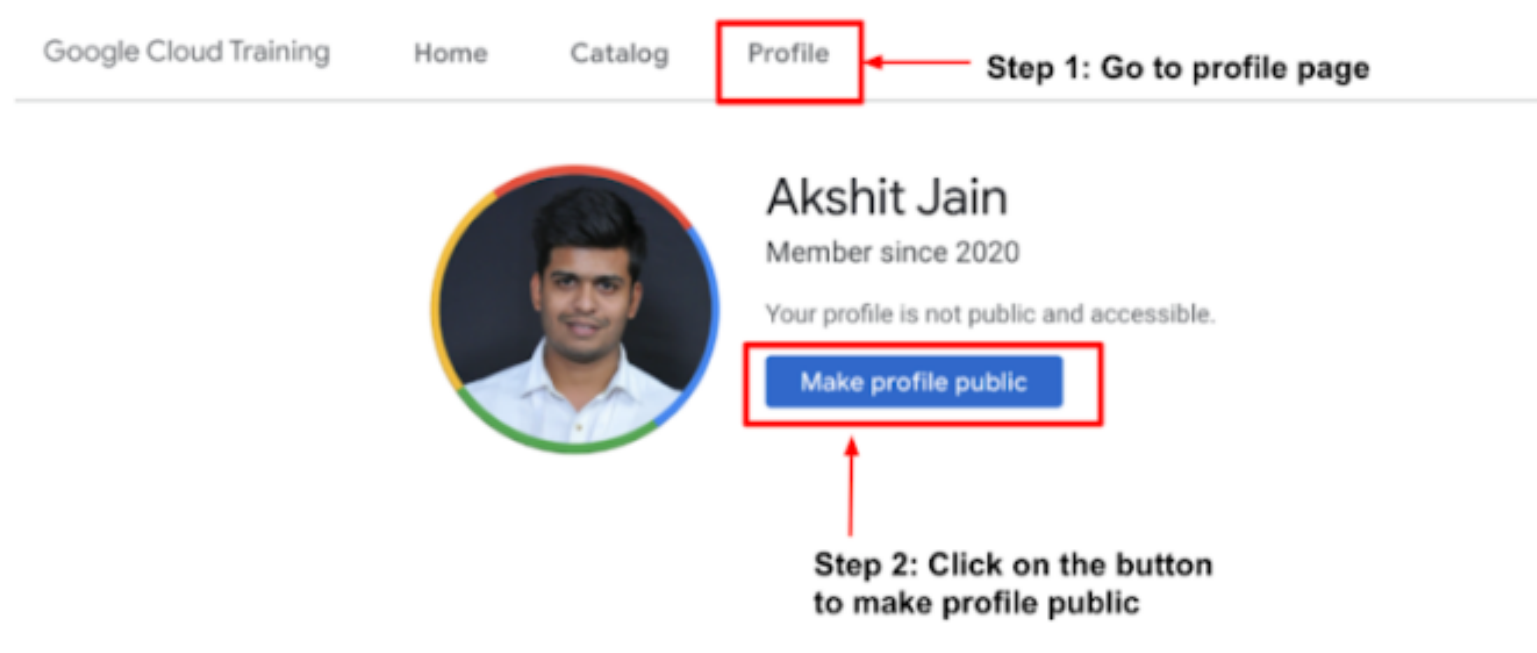


Great! You have a Google Cloud Skills Boost account. Please do remember to share your profile below so that we can track your progress in the program and send you your prizes when you win

1. Log-in to <https://www.cloudskillsboost.google/> if not already logged in
2. Once logged-in, then go to <https://www.cloudskillsboost.google/profile/activity>.
3. Now click on the blue button "**Make badge profile public**" besides your account picture and then "Make Profile Public" if there's a pop-up. (See screenshot below)
4. Give some time for the page to load. Once it loads, you will be on your profile page. Now **just share the browser URL below**. (That's your profile URL)

Here is a **small video (just 1 minute)** created by one of our facilitators that will walk you through how to do this and get your profile URL - <https://youtu.be/qFzNqjGYB9Y>
(You can watch it at 2x speed to go faster)

Get your Cloud Skills Boost Profile URL




[VERY IMPORTANT] Please share your Google Cloud Skills Boost Public Profile URL *





Engineer Learning Path

ns, configures, sets up, and deploys cloud solutions. This learning path guides you through a on-demand courses, labs, and skill badges that provide you with real-world, hands-on ogle Cloud technologies essential to the Cloud Engineering role. Once you complete the Google Cloud Associate Cloud Engineer certification to take the next steps in your



AARAV SHUKLA

Member since 2022

Your badge profile is public and accessible at
<https://www.google.com/cloudskills/badges/a44>

[Update settings](#)



2. Ensure you share your unique PROFILE_ID

<https://>

Paste your skill boost link here

[71c](#)

By completing and submitting this form, you declare that the information provided is true and correct to the best of your knowledge.

*

☒ I Acknowledge

By signing up, you agree to complete [Cloud Engineer Learning Pathway](#) on Google Cloud Skills Boost platform before 14th December, 2022.

*

☒ Yes, I Agree

Points to Note before you submit!

- Please be patient and ensure you have submitted everything correctly.
- If you provided a **WRONG** Google Cloud Skills Boost profile URL above, then your application will be rejected!
- If you already submitted an enrolment in the program before, note that any of your previous duplicate entries **WILL BE DELETED** and only your latest enrolment will be counted, thus you might lose out on important progress. So please **DO NOT** fill the form again
- The submission of your form does not guarantee your participation to the



Google Cloud
Google Cloud Career
Practitioners Pathway
Student Enrollment Form



Google Cloud Career Practitioners Pathway 2022 Student Enrolment Form

Thank you for enrolling for Google Cloud Career Practitioners Pathway Campaign!
Note: The submission of your form does not guarantee your participation to the campaign.

This form was created inside of Google.com. [Report Abuse](#)

Google Forms



For any Doubts You can do contact to

Naveen Agrawal

GDSC Lead

Mo.No.:- +91 89626 02229

Aarav Shukla

Managment Lead

& Cloud Facilitor

Mo.No.:- 9039799902



Google Developer Student Clubs

Bhilai Institute of Technology, Raipur