

Credit Card Transaction Report

Revenue

55M

Total Interest

7.84M

Amount

45M

Total Interest

7.84M

Card_Category	Sum of Revenue	Sum of Total_Trans_Amt	Sum of Interest_Earned
Blue	46139398	36957875	64,95,887.74
Silver	5586332	4586746	8,12,081.28
Gold	2454072	2024078	3,73,784.16
Platinum	1135608	953314	1,61,629.05
Total	55315410	44522013	78,43,382.23

Q4

Q3

Q2

Q1

Week_Start_Date

All

F

M

Low

Med

High

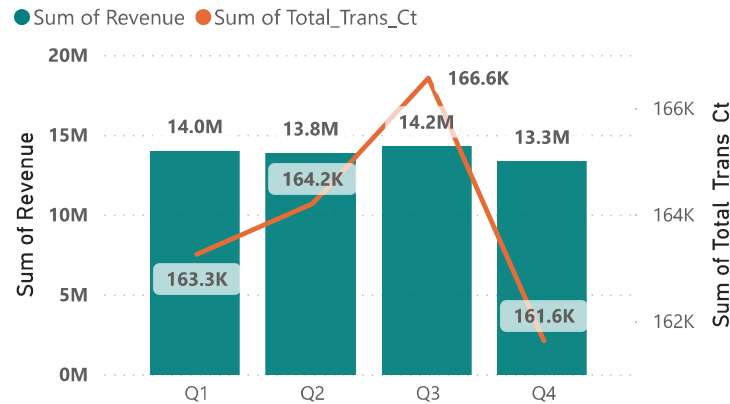
Silver

Blue

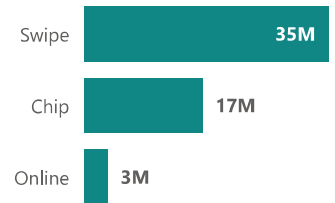
Gold

Platinum

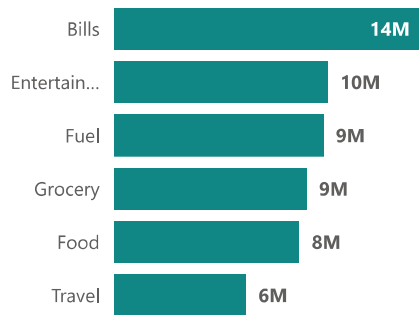
QTR Revenue and Total Trans Count



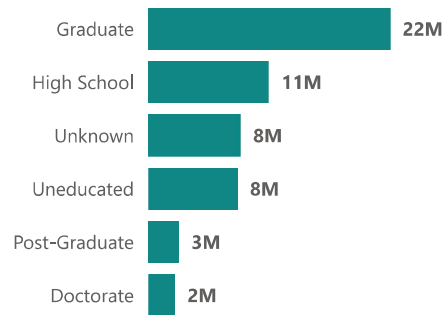
Revenue by Use Chip



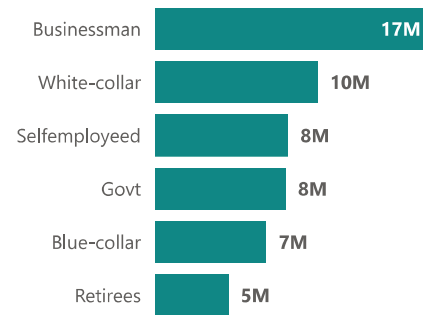
Revenue by Expenditure type



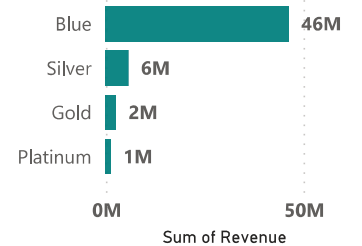
Revenue by Education



Revenue by Customer Job



Customer Acc Cost



Credit Card Customer Report

Q4

Q3

Q2

Q1

Week_Start_Date

All

Revenue

55M

Total Interest

7.84M

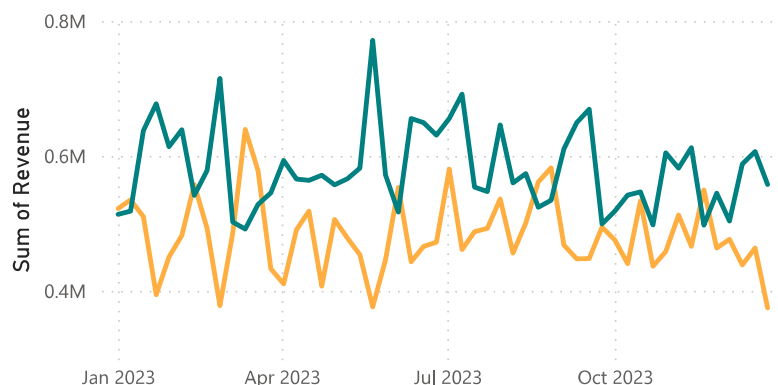
Income

576M

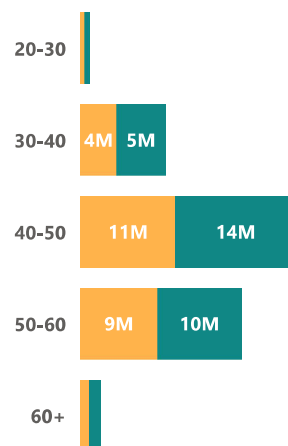
CSS

3.19

Revenue by Week



Revenue by Age Group



M

30M

F

25M

Silver

Blue

Gold

Platinum

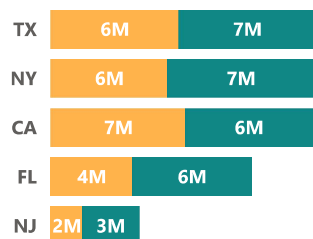
Swipe

Online

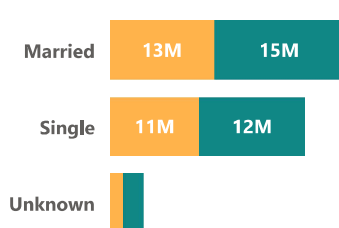
Chip

Customer_Job	Sum of Revenue	Sum of Interest_Earned	Sum of Income
Businessman	17387832	25,39,390.31	186959919
White-collar	10114656	14,41,073.93	103930055
Selfemployeed	8261758	11,19,741.81	75313288
Govt	8111701	11,60,016.37	88773989
Blue-collar	6904279	9,52,800.57	72262158
Retirees	4535184	6,30,359.24	48675030
Total	55315410	78,43,382.23	575914439

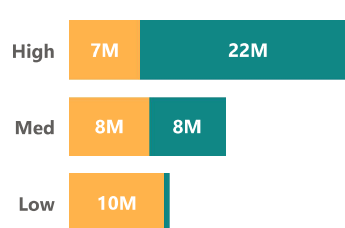
Top 5 States



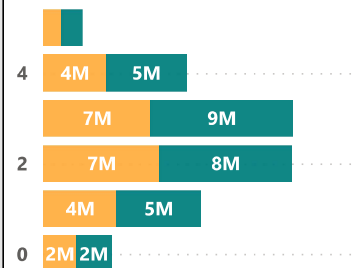
Revenue by Marital Status



Revenue by Income Group



Revenue by Dependent



Revenue by Education

