

Year Period Preset

Year Period

Business Date

RD Region and Name

Restaurant Name and No

Current Period

is any value

is any time

is any value

is any value

More + 2

Compliance Dashboard

Overall Recycling Rate Current vs Last Period

94%

Recycling Rate current period

81.08%

Recycling Rate last period

13

Difference PvsP

Waste and Recycling Leaderboard

MD Leaderboard

	MD Name	AVG Recycling Rate %
1	Ad Ncb	0.88
2	Jkm Okp	0.87
3	Lml Olee	0.87
4	Kpic l	0.87
5	Af Plopj	0.84
6	Kfeli Kkf	0.84
7	Ofi Ofdbtkf	0.83
8	Jklk Cfcca	0.83
9	Lm Cfoe	0.83
10	ld Pfnil	0.81

Regions and MD Leaderboard

COMPANY TARGET 75% FY26		
MD Name	RD Name	RR %
1 Ad mj	Bkp Ccpl	60.65%
2 Ad Ncb	ce Jepde (LB)	81.82%
3 Af Plopj	Db Jkpfncf	78.23%
4 Afekpe Dzni	Glc Iffe	61.37%
5 Btpjkc lirllopj	Bkp Ccpl	73.51%
6 Cfike Ncp	ce Jepde (LB)	74.93%
7 co ocj	Cfelfe Piknfilpi (Ec Kifn)	65.13%
8 Db Inlj	ce Jepde (LB)	63.94%
9 Dcj Kjp	Bkp Ccpl	64.85%
10 Dib kkj	Cfelfe Piknfilpi (Ec Kifn)	67.42%
11 Dll lkci	Db Jkpfncf	67.81%
12 eade lebi	Db Jkpfncf	68.92%

Waste Stream Splits

30%

Dry Mixed Recycling waste %

12%

Glass waste %

39%

Food waste %

=

81.29%

Recycling Rate

% of General waste in the total amount of waste

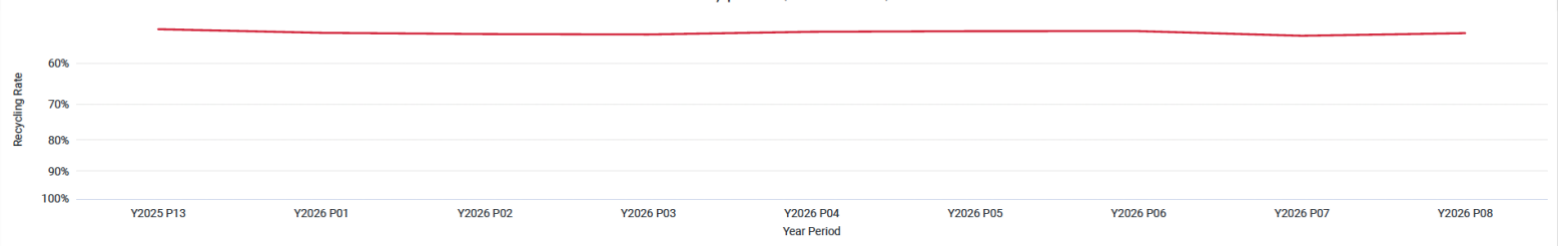
54%

General waste %

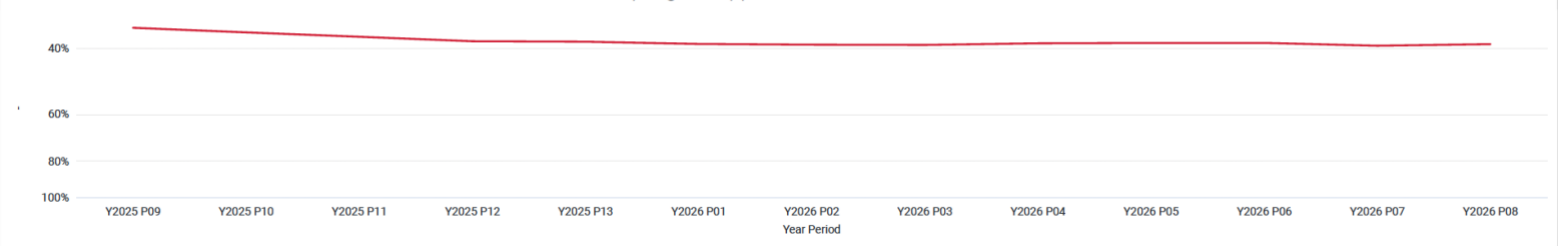
Period Breakdown (OPS Compliance)

These tiles are best when filtered on a specific period and affected by restaurant filters (RDs, MDs, restaurant names)

ORR by period (whole estate)



Overall Recycling Rate by period (selected RD/MD/restaurant)



Ops Compliance

> Above 70% = Green

60-70% = Amber

	Name	Y2025 P12	Y2025 P13	Y2026 P01	Y2026 P02	Y2026 P03	Y2026 P04
1	jceokfe	92.94%	93.09%	93.09%	93.09%	93.02%	93.09%
2	leliop Kpdij Jkik	86.85%	89.55%	88.61%	88.59%	89.91%	89.42%
3	Bekjp Kfne	81.06%	94.21%	94.07%	94.05%	94.05%	94.05%
4	Ocjofn Nkicff Jkik	78.65%	87.15%	86.63%	87.10%	88.16%	88.72%
5	iopkfe Cfelfe Ifl	76.87%	61.09%	54.72%	59.84%	61.80%	52.74%
6	Ocjofn Jlkppcc Jkik	75.50%	87.03%	87.48%	80.23%	79.52%	79.54%
7	Jnej Kp Kkp Okj	73.99%	72.50%	70.13%	72.64%	57.35%	65.07%
8	Gikep	73.84%	79.34%	78.91%	72.34%	68.04%	71.36%
9	leliop Cfike Ifl	73.40%	73.78%	74.99%	56.50%	64.92%	64.53%
10	Beoj Cpee	73.28%	64.92%	69.74%	60.74%	59.08%	54.44%

Collections Breakdown

These tiles are best when filtered on a specific period and affected by restaurant filters (RDs, MDs, restaurant names)

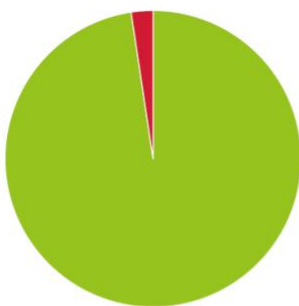
21663817

Number of successful collections

25584

Number of missed collections

Total collections



Reasons for missed collection

