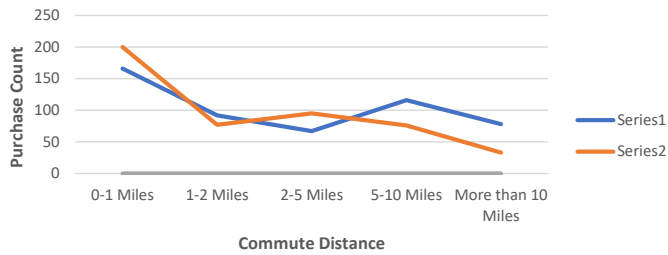


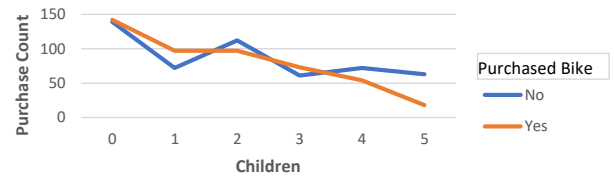
BIKE SALES DASHBOARD

Purchase Per Commute Distance



Count of Purchased Bike

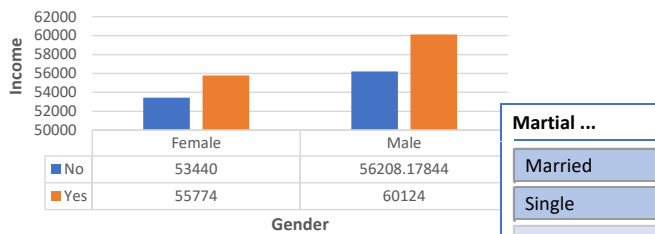
Purchase rate Per number of Children



Children

Average of Income

Average Purchase Per Gender



Gender

Marital ...

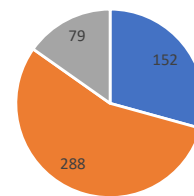
Married

Single

(blank)

Count of Purchased Bike

Purchase Per Region



Region

Europe

North America

Pacific

Gender

Female

Male

Purchased Bike

Count of Purchased Bike

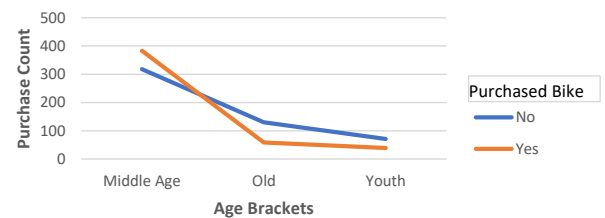
Purchase Per Customer Income



Income

Count of Purchased Bike

Purchase Per Age Range



Age Ranges