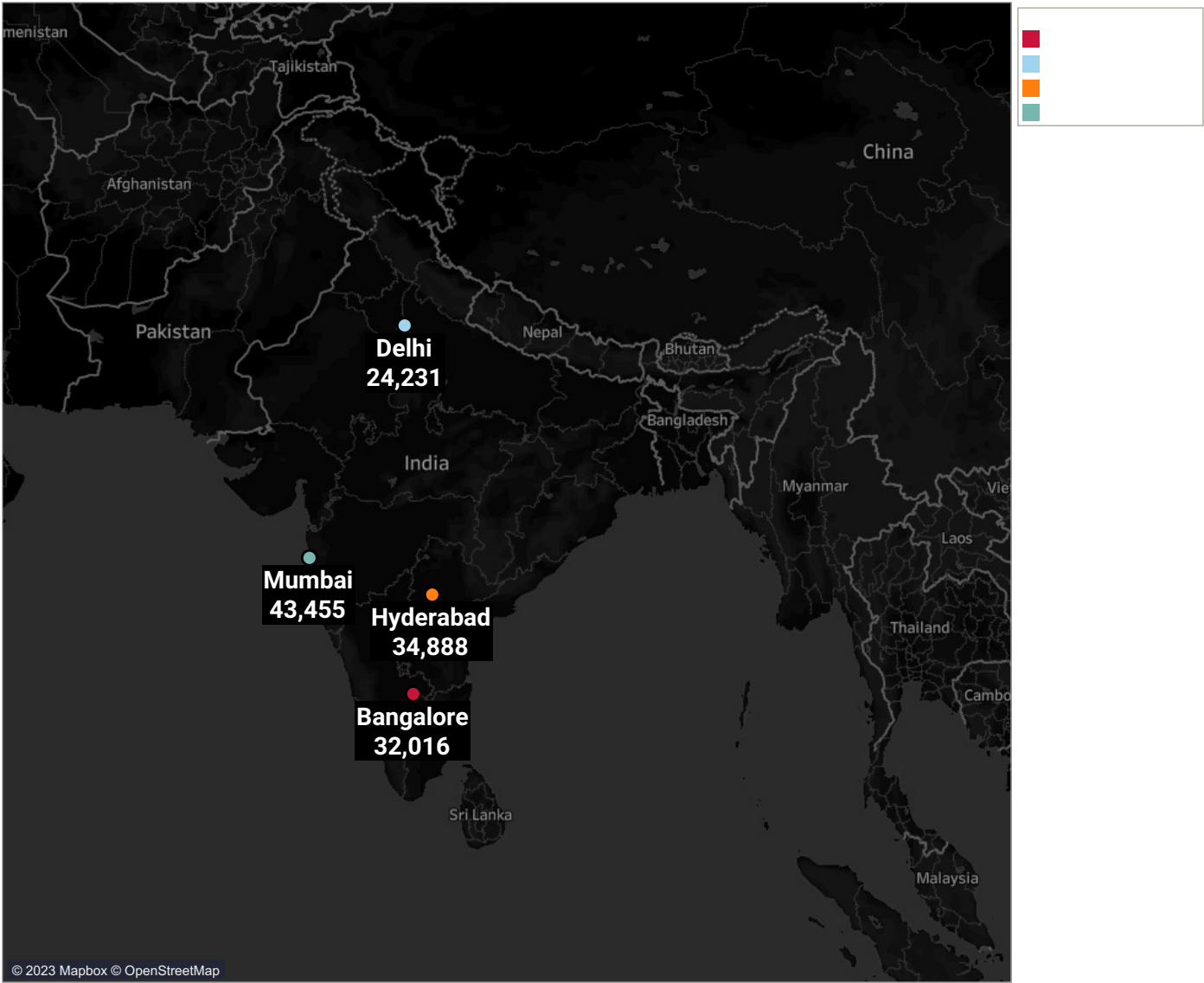



RADISSON ANALYSIS STORY

Mumbai has made highest number of successful booking 43,455	Elite and Premium room classes are the top 2 highest revenue contributor	Other Platforms and MakeYourTrip contributed 42% of the tota check out	All the properties have average of 25% Cancellation rate and 50% of Occupancy rate
---	--	--	--



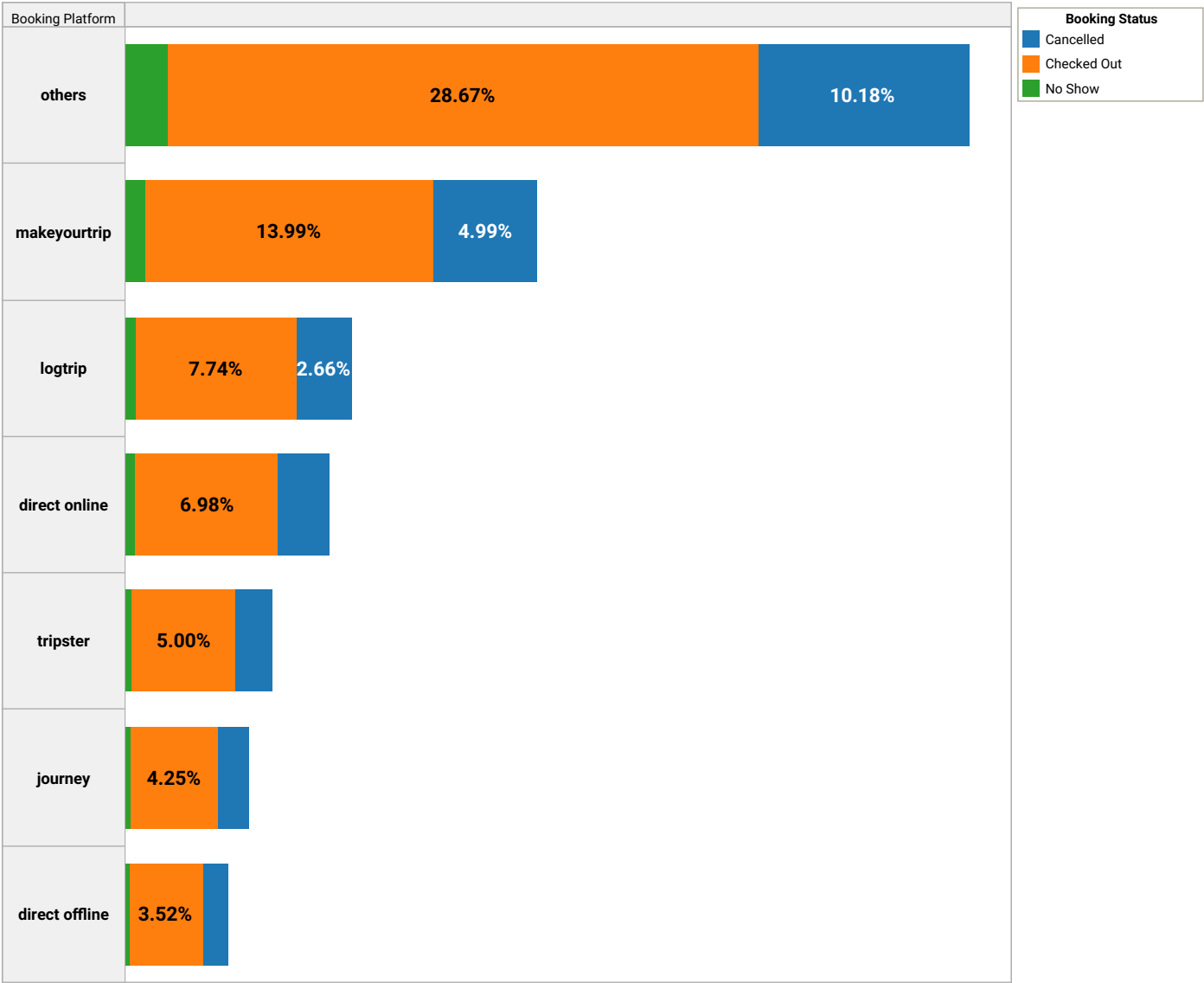
RADISSON ANALYSIS STORY

Mumbai has made highest number of successful booking 43,455	Elite and Premium room classes are the top 2 highest revenue contributor	Other Platforms and MakeYourTrip contributed 42% of the tota check out	All the properties have average of 25% Cancellation rate and 50% of Occupancy rate
---	--	--	--



RADISSON ANALYSIS STORY

Mumbai has made highest number of successful booking 43,455	Elite and Premium room classes are the top 2 highest revenue contributor	Other Platforms and MakeYourTrip contributed 42% of the tota check out	All the properties have average of 25% Cancellation rate and 50% of Occupancy rate
---	--	--	--



RADISSON ANALYSIS STORY

Mumbai has made highest number of successful booking 43,455	Elite and Premium room classes are the top 2 highest revenue contributor	Other Platforms and MakeYourTrip contributed 42% of the tota check out	All the properties have average of 25% Cancellation rate and 50% of Occupancy rate
---	--	--	--

Property Name	Property Id (..	Revenue	Capacity	Successful Bookings	Occupancy Percentage	Cancelled Booking Percentage	
Radisson Bay	16562	56.44M	9,016	4,820	53.46%	25.27%	
	17562	51.91M	7,636	3,424	44.84%	25.44%	
	18562	69.26M	11,132	7,333	65.87%	24.70%	
	19562	82.44M	8,832	5,812	65.81%	24.33%	
Radisson Blu	16561	57.93M	6,716	4,418	65.78%	25.51%	
	17561	73.92M	7,820	5,183	66.28%	24.52%	
	18561	56.04M	9,844	6,458	65.60%	24.17%	
	19561	72.96M	10,764	5,736	53.29%	24.65%	
Radisson City	16560	54.93M	8,740	4,693	53.70%	24.12%	
	17560	88.00M	11,316	6,013	53.14%	25.06%	
	18560	61.01M	10,028	6,638	66.19%	24.03%	
	19560	81.88M	9,108	5,979	65.65%	26.38%	
Radisson Exotica	16559	118.45M	11,132	7,338	65.92%	24.61%	
	17559	94.00M	9,292	6,142	66.10%	24.01%	
	18559	47.84M	11,776	5,256	44.63%	24.35%	
	19559	60.02M	8,740	4,705	53.83%	24.48%	
Radisson Grands	16558	36.06M	4,784	3,153	65.91%	25.06%	
	17558	74.73M	9,384	5,036	53.67%	25.66%	
	18558	46.25M	8,372	4,475	53.45%	24.98%	
	19558	54.49M	9,844	4,371	44.40%	24.55%	
Radisson Palace	16563	89.14M	10,764	7,147	66.40%	25.26%	
	17563	101.51M	9,568	6,337	66.23%	24.38%	
	18563	44.84M	8,924	4,728	52.98%	25.95%	
	19563	68.60M	10,120	5,413	53.49%	25.35%	
Radisson S..	17564	66.13M	8,924	3,982	44.62%	24.79%	