

Information Access with Apache Lucene

Metodi per il Ritrovamento dell'Informazione

Laurea Triennale in Informatica

Università degli Studi di Bari Aldo Moro

Marco Polignano

marco.polignano@uniba.it

Code Repository & Requirements

Code repository

https://github.com/marcopoli/MRI_2022_23

Requirements

- Java SDK 1.8+
- IDE: NetBeans, IntelliJ, Eclipse

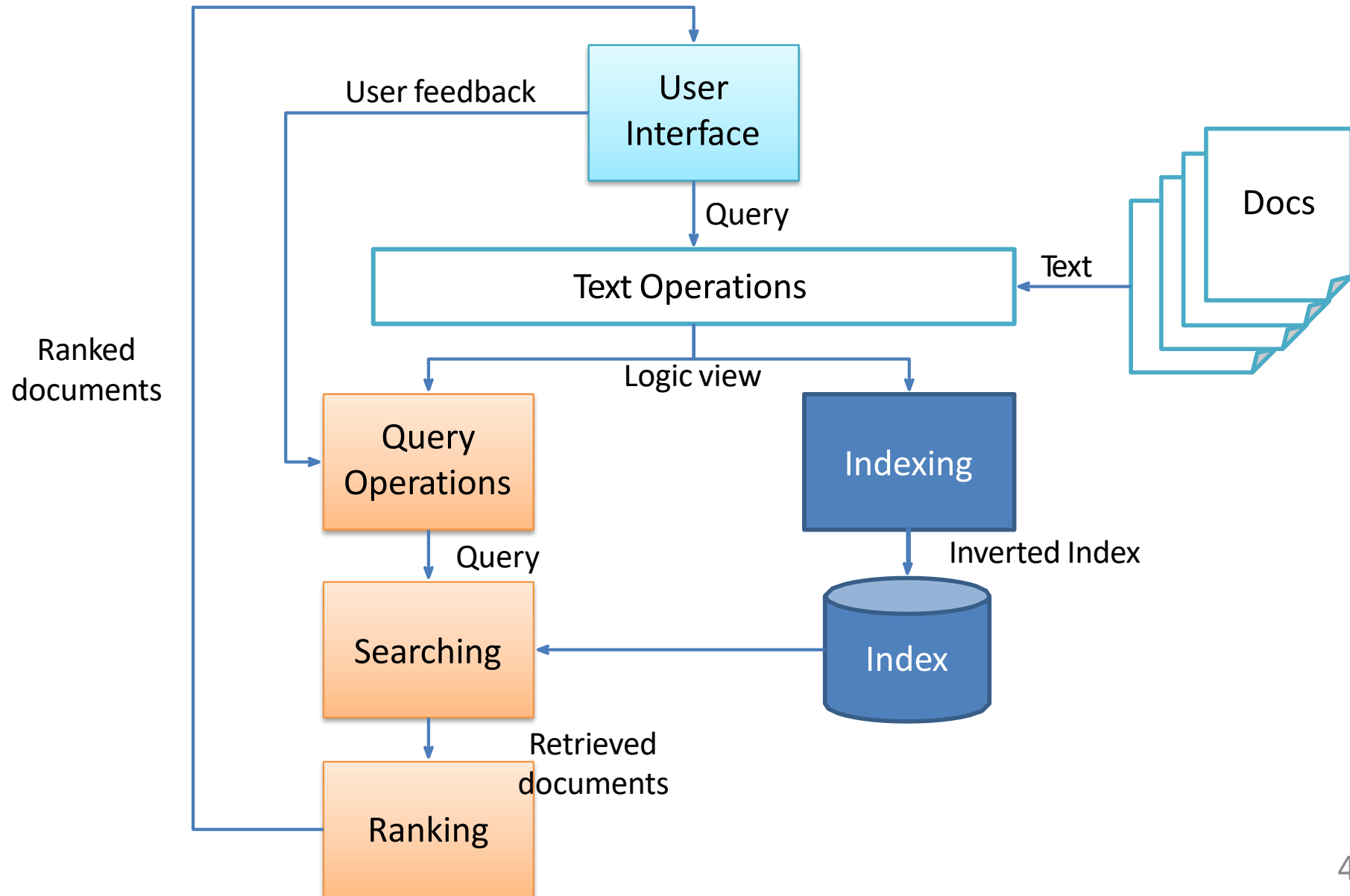
- **Maven:**

<https://maven.apache.org/guides/getting-started/maven-in-five-minutes.html>

Recap

SEARCH ENGINE

Information Retrieval Process



Information Retrieval Model


$\langle D, Q, F, R(q_i, d_j) \rangle$

- D: document representation
- Q: query representation
- F: query/document representation framework
- $R(q_i, d_j)$: ranking function

Bag-of-words representation


Document/query as unordered collection of words

John likes to watch movies. Mary likes too. John also likes to watch football games.




```
{"John": 1, "likes": 2, "to": 3, "watch": 4, "movies": 5, "also": 6, "football": 7, "games": 8, "Mary": 9, "too": 10}
```


Term-Document matrix



- 'It's a friend of mine — a **Cheshire Cat**,' said **Alice**: 'allow me to introduce it.'
- 'It's the oldest rule in the **book**,' said the **King**. 'Then it ought to be Number One,' said **Alice**.



- **Alice** watched the White **King** as he slowly struggled up from bar to bar, till at last she said, 'Why, you'll be hours and hours getting to the **table**, at that rate.'
- **Alice** looked round eagerly, and found that it was the Red **Queen**. 'She's grown a good deal!' was her first remark.



- In the pool of light was a billiards **table**, with two figures moving around it. **Alice** walked toward them, and as she approached they turned to look at her.
- **Alice** lay back, and closed her eyes. There was the Red **Queen** again, with that incessant **grin**. Or was it the **Cheshire cat's grin**?

Term-Document matrix

	D1	D2	D3
Cheshire Cat	1	0	1
Alice	2	2	2
book	1	0	0
King	1	1	0
table	0	1	1
Queen	0	1	1
grin	0	0	2

Term-Document matrix

	D1	D2	D3
Cheshire Cat	1	0	1
Alice	2	2	2
book	1	0	0
King	1	1	0
table	0	1	1
Queen	0	1	1
grin	0	0	2

Query:

Alice AND Queen



0
1
0
0
0
1
0

Inverted Index

Index

Page numbers in **bold face** refer to key term definitions

Page numbers in *italics* refer to images or diagrams

Page numbers followed by a "t" indicate a table

A

absolute temperature scale, **350–351**

absolute zero, **351**

acceleration of gravity, A.23t

accuracy, A.5

acetic acid (CH_3COOH)

buffers, 575–576, 581–582

conjugate acid-base pairs, 540

ionization constant, 553, 554t

manufacture of, 451

titrations, 590–592

as weak acid, 144t, 145, 551–552

acid-base pairs, conjugate, **540–544**

acid-base reactions, **538**

autoionization of water, 545–547

gas-forming exchange, 150–151

net ionic equations for, 148–150

neutralization, 146–150, 561–566t

of salts, 146–151, 561–566

air, 342–343, 366–370, 380–381, 706

alkyl groups, **70–71**

alcohols, 64, 505–507

aldehydes, 278–279

alkali metals, **55**, 106

alkaline batteries, 670

alkaline earth metals, **55**

alkaline fuel cells, 674

alkalosis, 576

alkanes, **68–71**, 277–278, A.25–A.26

alkenes, **280–283**, A.26–A.27

alkyl group, **70–71**, A.25–A.26

alkynes, **281**, A.27

allotropes, **23–24**, 208, 403–405

alpha particles, 38–39, **693–696**, 697, 699–700

alpha radiation, **693**

alpha rays, 36–37

aluminum (Al), 7, 8t, 103, 634–635, 682

amines, 544–**545**

ammonia (NH_3)

amines, 545

Brønsted-Lowry base, 538–539


complex ions, 567

ionization constant, 554, 561

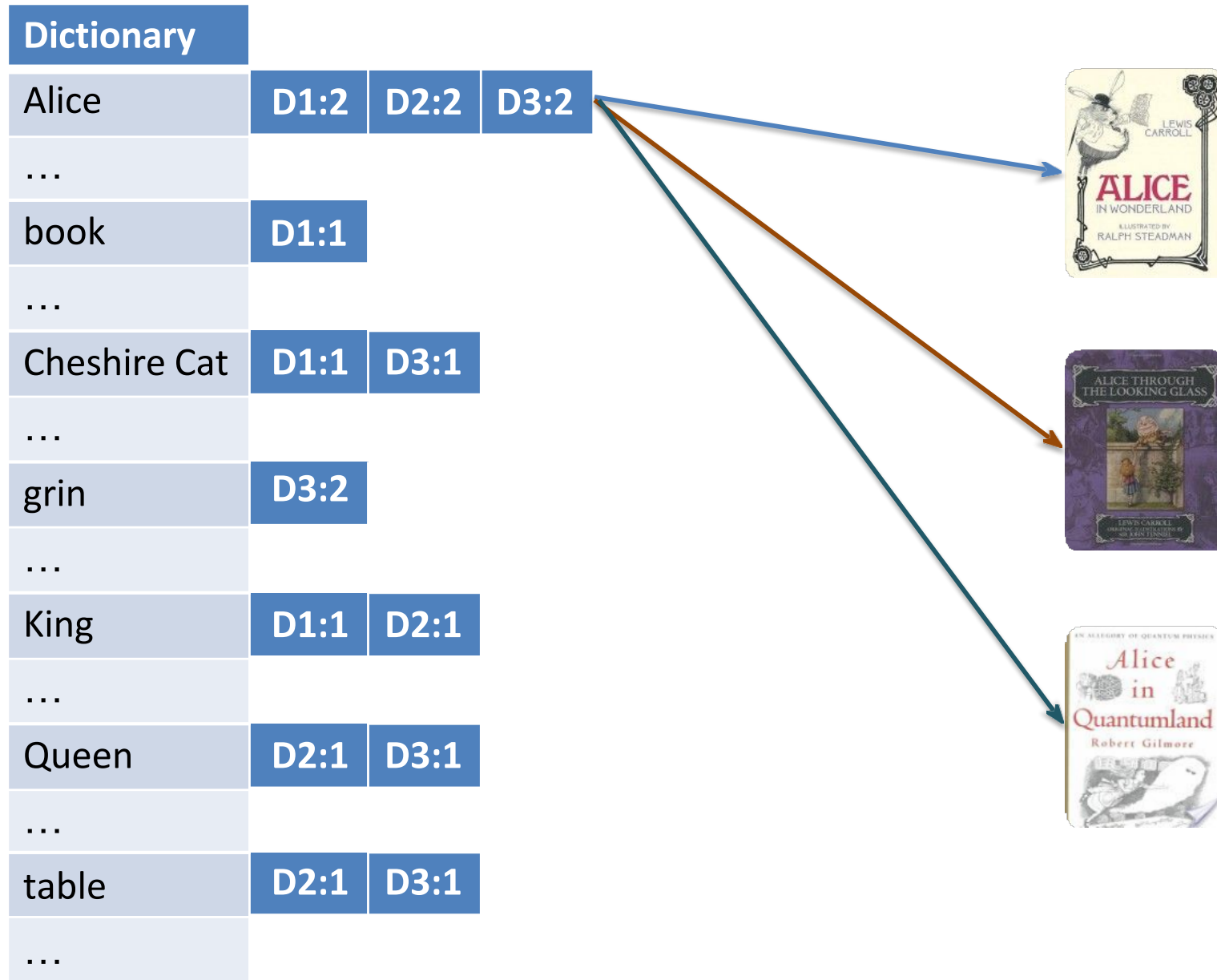
Inverted Index

Dictionary			
Alice	D1:2	D2:2	D3:2
...			
book	D1:1		
...			
Cheshire Cat	D1:1	D3:1	
...			
grin	D3:2		
...			
King	D1:1	D2:1	
...			
Queen	D2:1	D3:1	
...			
table	D2:1	D3:1	
...			

Inverted Index






Inverted Index

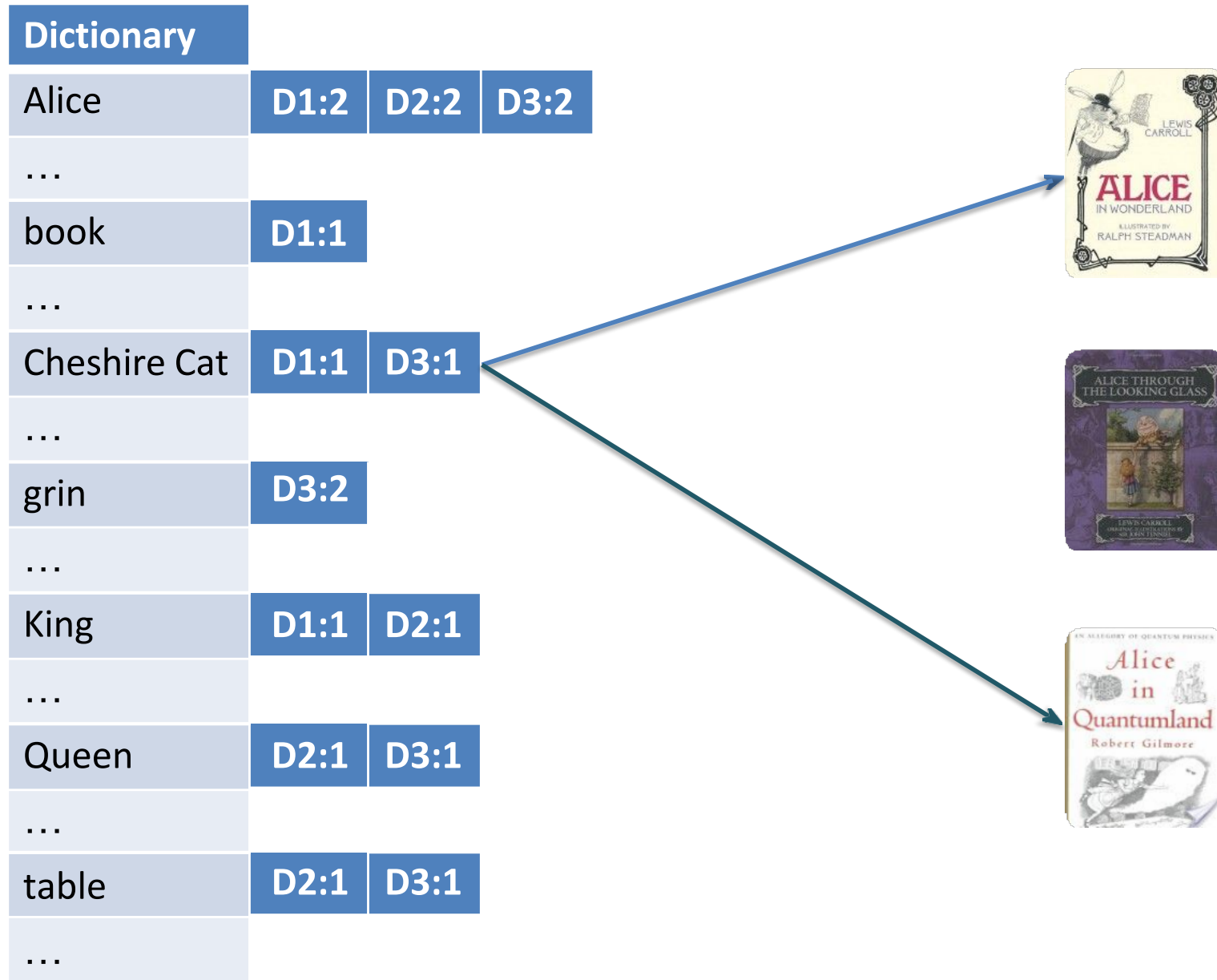


Inverted Index

Dictionary			
Alice	D1:2	D2:2	D3:2
...			
book	D1:1		
...			
Cheshire Cat	D1:1	D3:1	
...			
grin	D3:2		
...			
King	D1:1	D2:1	
...			
Queen	D2:1	D3:1	
...			
table	D2:1	D3:1	
...			







Inverted Index






Inverted Index

Dictionary			
Alice	D1:2	D2:2	D3:2
...			
book	D1:1		
...			
Cheshire Cat	D1:1	D3:1	
...			
grin	D3:2		
...			
King	D1:1	D2:1	
...			
Queen	D2:1	D3:1	
...			
table	D2:1	D3:1	
...			






Inverted Index

Dictionary			
Alice	D1:2	D2:2	D3:2
...			
book	D1:1		
...			
Cheshire Cat	D1:1	D3:1	
...			
grin	D3:2		
...			
King	D1:1	D2:1	
...			
Queen	D2:1	D3:1	
...			
table	D2:1	D3:1	
...			






Inverted Index

Dictionary			
Alice	D1:2	D2:2	D3:2
...			
book	D1:1		
...			
Cheshire Cat	D1:1	D3:1	
...			
grin	D3:2		
...			
King	D1:1	D2:1	
...			
Queen	D2:1	D3:1	
...			
table	D2:1	D3:1	
...			

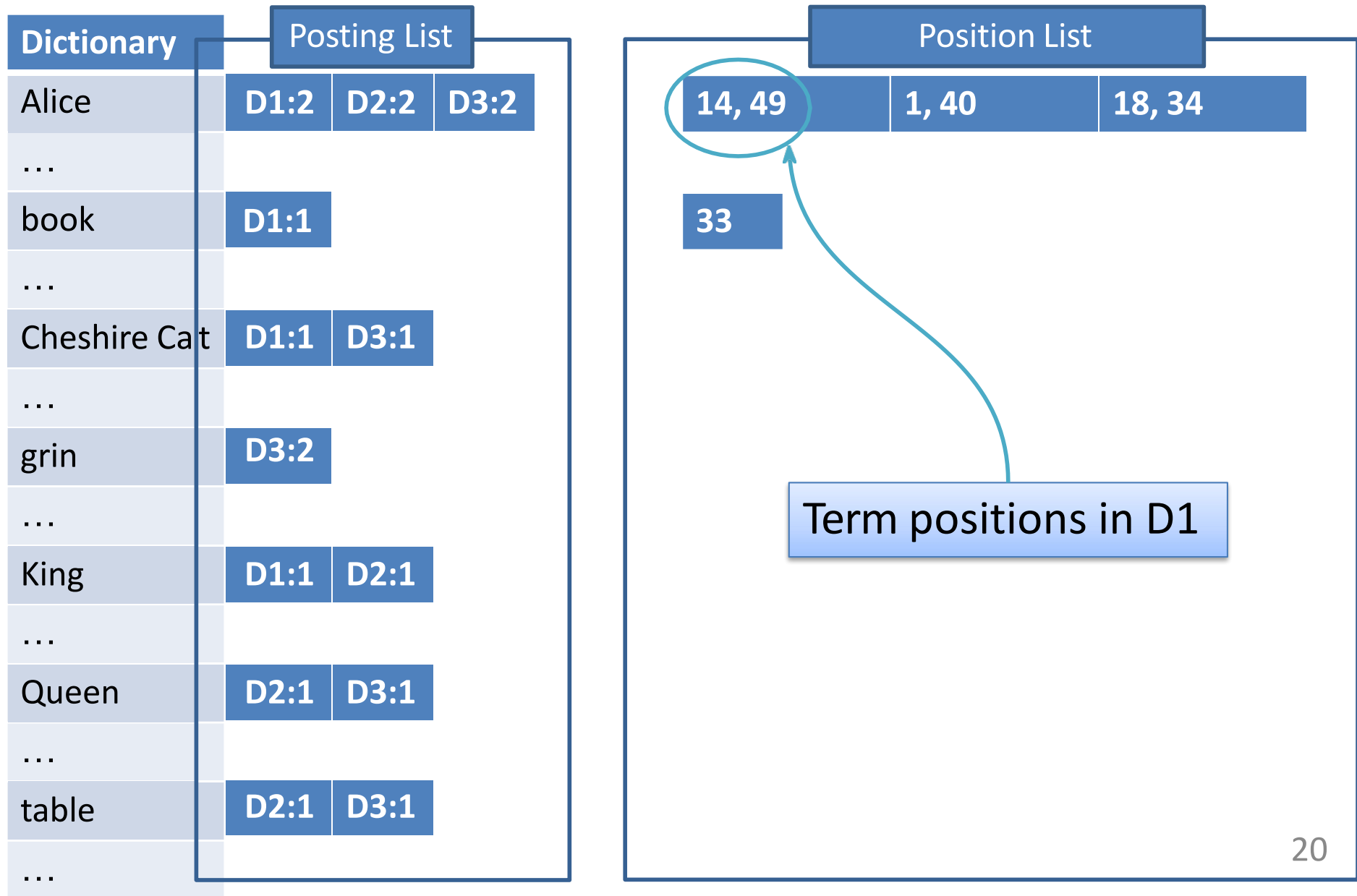


Inverted Index

Dictionary			
Alice	D1:2	D2:2	D3:2
...			
book	D1:1		
...			
Cheshire Cat	D1:1	D3:1	
...			
grin	D3:2		
...			
King	D1:1	D2:1	
...			
Queen	D2:1	D3:1	
...			
table	D2:1	D3:1	
...			



Inverted Index



Inverted Index: query processing

Dictionary	
Alice	D1:2 D2:2 D3:2
...	
book	D1:1
...	
Cheshire Cat	D1:1 D3:1
...	
grin	D3:2
...	
King	D1:1 D2:1
...	
Queen	D2:1 D3:1
...	
table	D2:1 D3:1
...	

AND (intersection \cap)

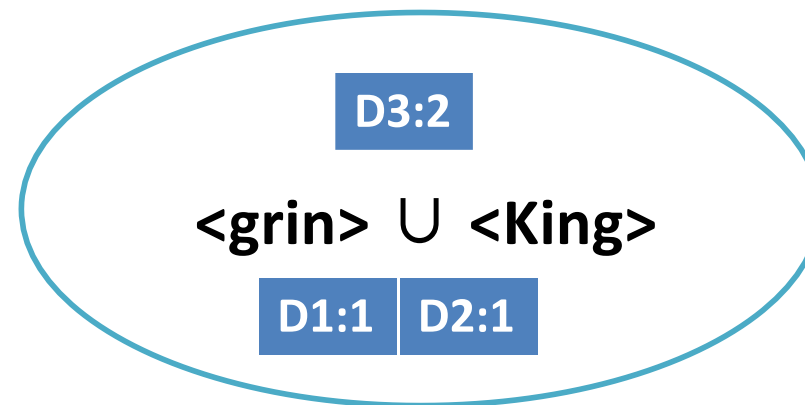


Alice AND King \rightarrow (D1, D2)

Inverted Index: query processing

Dictionary			
Alice	D1:2	D2:2	D3:2
...			
book	D1:1		
...			
Cheshire Cat	D1:1	D3:1	
...			
grin	D3:2		
...			
King	D1:1	D2:1	
...			
Queen	D2:1	D3:1	
...			
table	D2:1	D3:1	
...			

OR (union \cup)

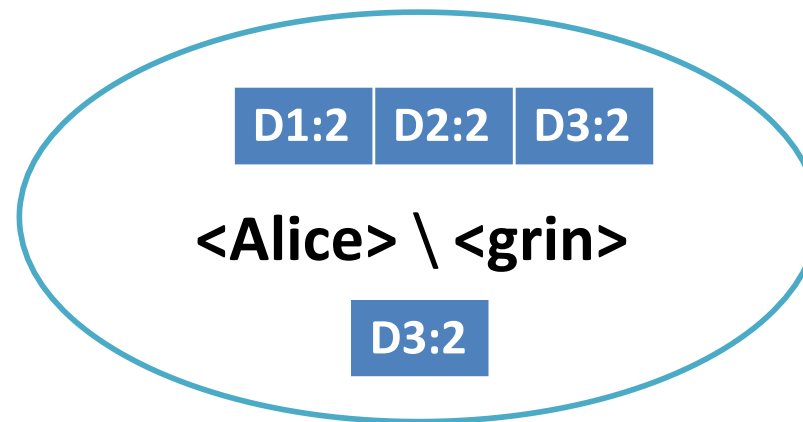


Alice OR King \rightarrow (D1, D2, D3)

Inverted Index: query processing

Dictionary	
Alice	D1:2 D2:2 D3:2
...	
book	D1:1
...	
Cheshire Cat	D1:1 D3:1
...	
grin	D3:2
...	
King	D1:1 D2:1
...	
Queen	D2:1 D3:1
...	
table	D2:1 D3:1
...	

NOT (complement \)



Alice NOT grin -> (D1, D2)

Term-weight

- Measures the term relevance in a document
 - component value in the document representation
 - TF*IDF
 - TF (term frequency): term occurrences in the document
 - IDF (inverse document frequency): inverse to the number of documents in which the term occurs

$$tf * idf(t, d) = tf(t, d) * \log \frac{|D|}{|\{d \in D : t \in d\}|}$$

Term-weight

- Measures the term relevance in a document
 - component value in the document representation
 - TF*IDF
 - TF (term frequency): term occurrences in the document
 - IDF (inverse document frequency): inverse to the number of documents in which the term occurs

$$tf * idf(t, d) = tf(t, d) * \log \frac{|D|}{|\{d \in D : t \in d\}|}$$

Number of documents in the collection

idf

TF*IDF insights

- **increases proportionally** to the term frequency in the document
- **decreases** to the number of documents in which the term belongs
 - common words are generally more frequent in the collection
- **IDF depends on the collection, TF on the document**

Inverted index/TF*IDF

- TF: computed by term occurrences in the posting list
- IDF: computed by the posting list cardinality

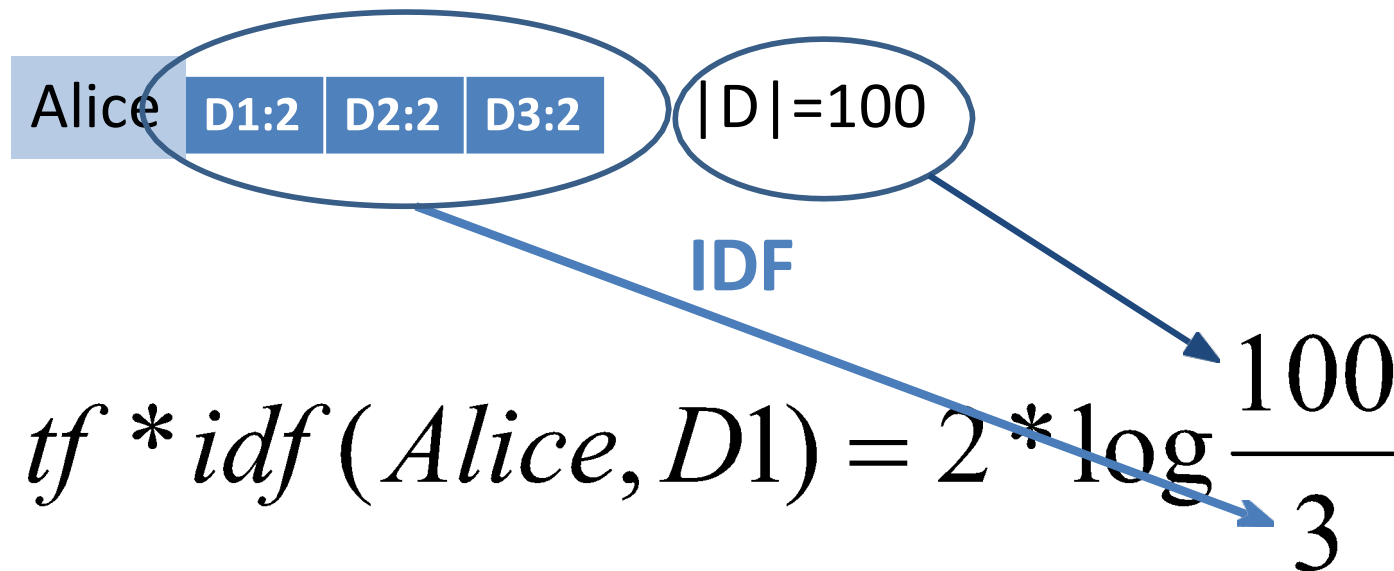


TF

$$tf * idf(Alice, D1) = 2 * \log \frac{100}{3}$$

Inverted index/TF*IDF

- TF: computed by term occurrences in the posting list
- IDF: computed by the posting list cardinality





<http://lucene.apache.org>

APACHE LUCENE

Documentation

https://lucene.apache.org/core/8_11_2/index.html

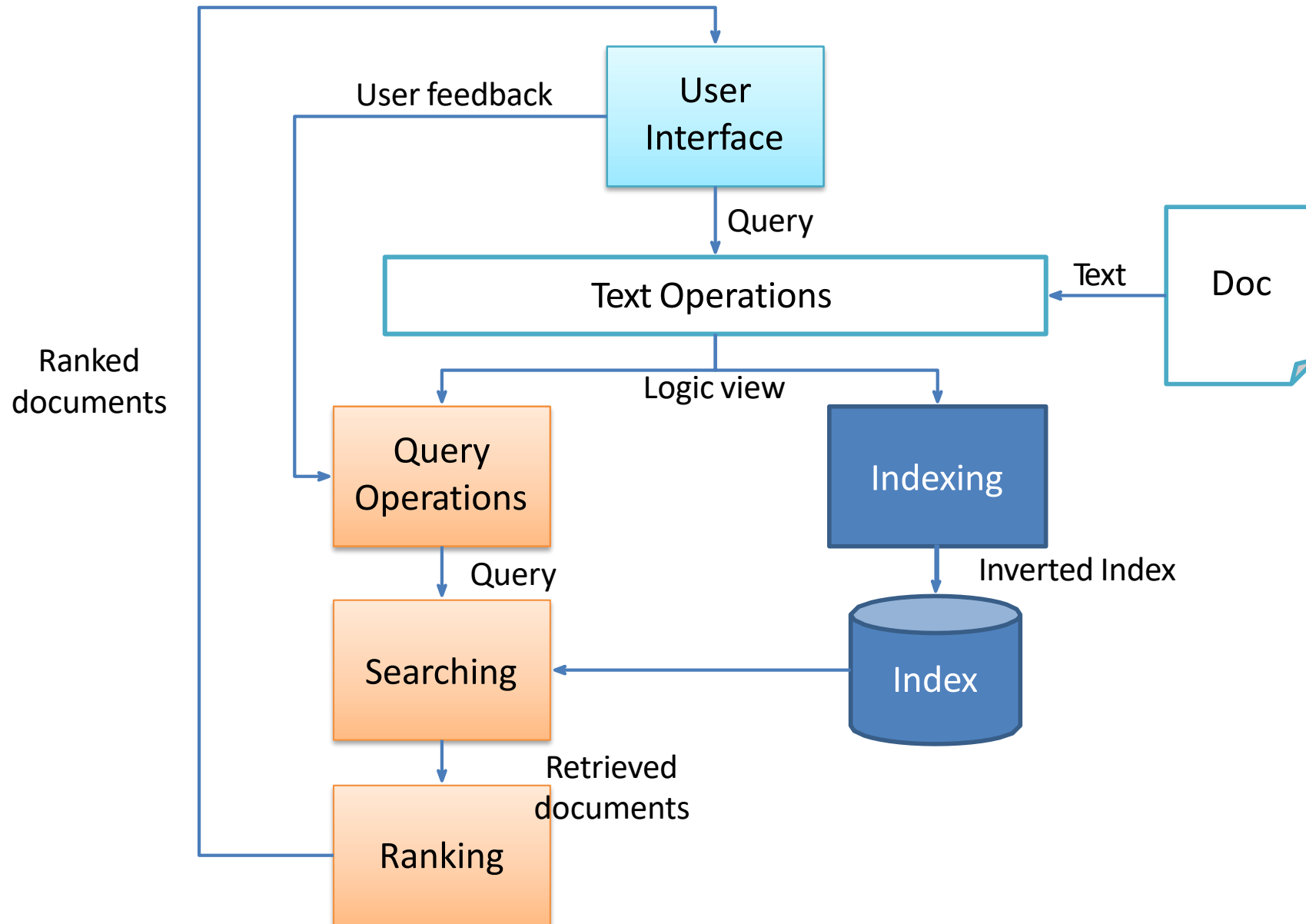
Apache Lucene

- Apache Software Foundation project
 - <http://lucene.apache.org>
- What Lucene is
 - Search library: indexing and searching Application Programming Interface (API)
- What Lucene is not
 - Search engine (no crawling, server, user interface, etc.)

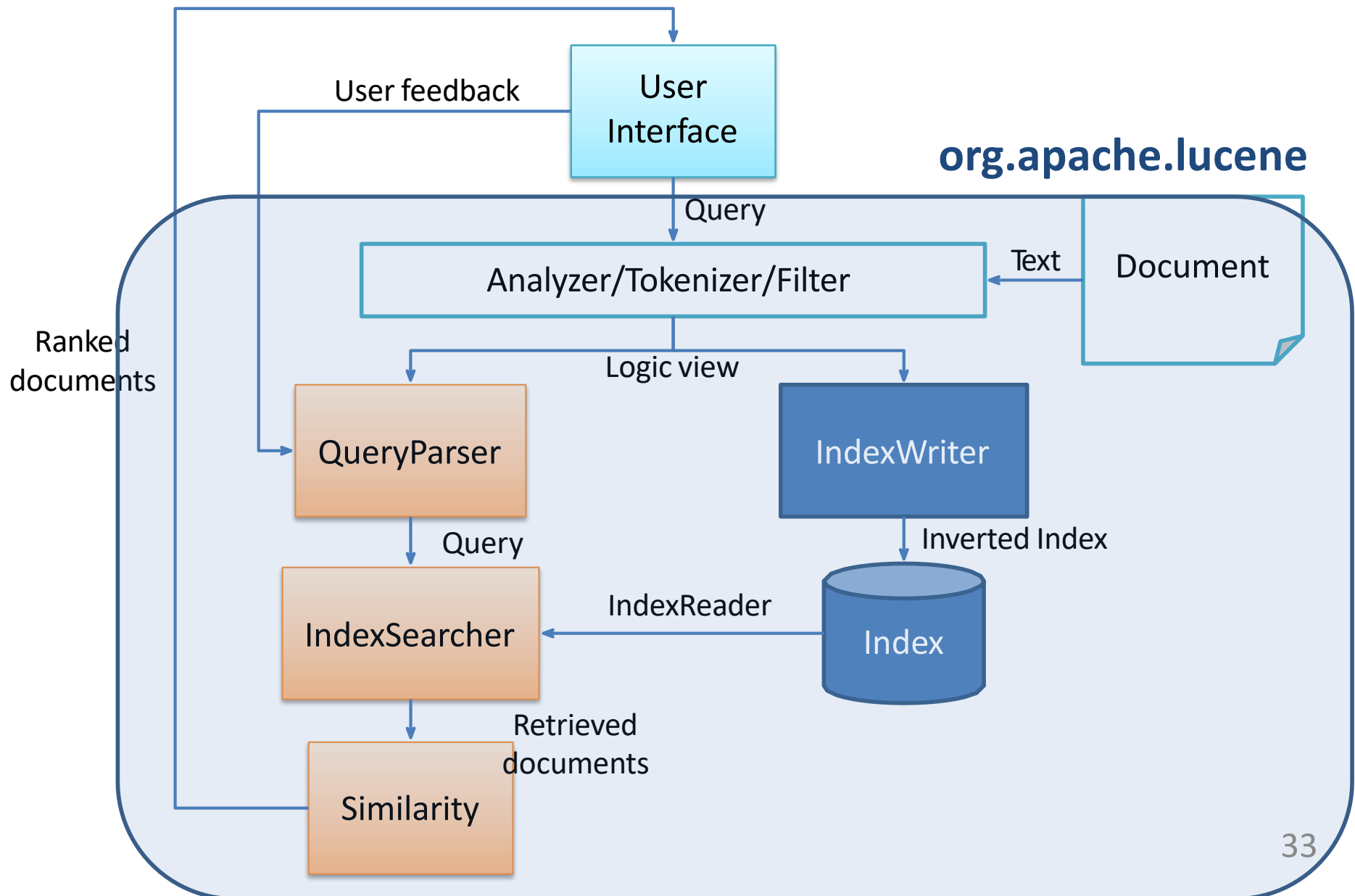
Lucene

- Full-text search
- High performance
- Scalable
- Cross-platform
- 100%-pure Java
- Porting in other languages:
 - Perl, C#, C++, Python, Ruby e PHP

Information Retrieval Process



Information Retrieval Process



Lucene Model 1/2

- Based on **Vector Space Model**
- Features:
 - **multi-field** document
 - **tf-term** frequency: number of matching terms in field
 - **lengthNorm**: number of tokens in field
 - **idf**: inverse document frequency
 - **coord**: coordination factor, number of matching
- Terms
 - field boost
 - query clause boost

Lucene Model 1/2

$$score(q,d) = coord(q,d) \cdot queryNorm(q,d) \cdot \sum_{t \in q} (tf \cdot idf^2 \cdot boost(t) \cdot norm(t,d))$$

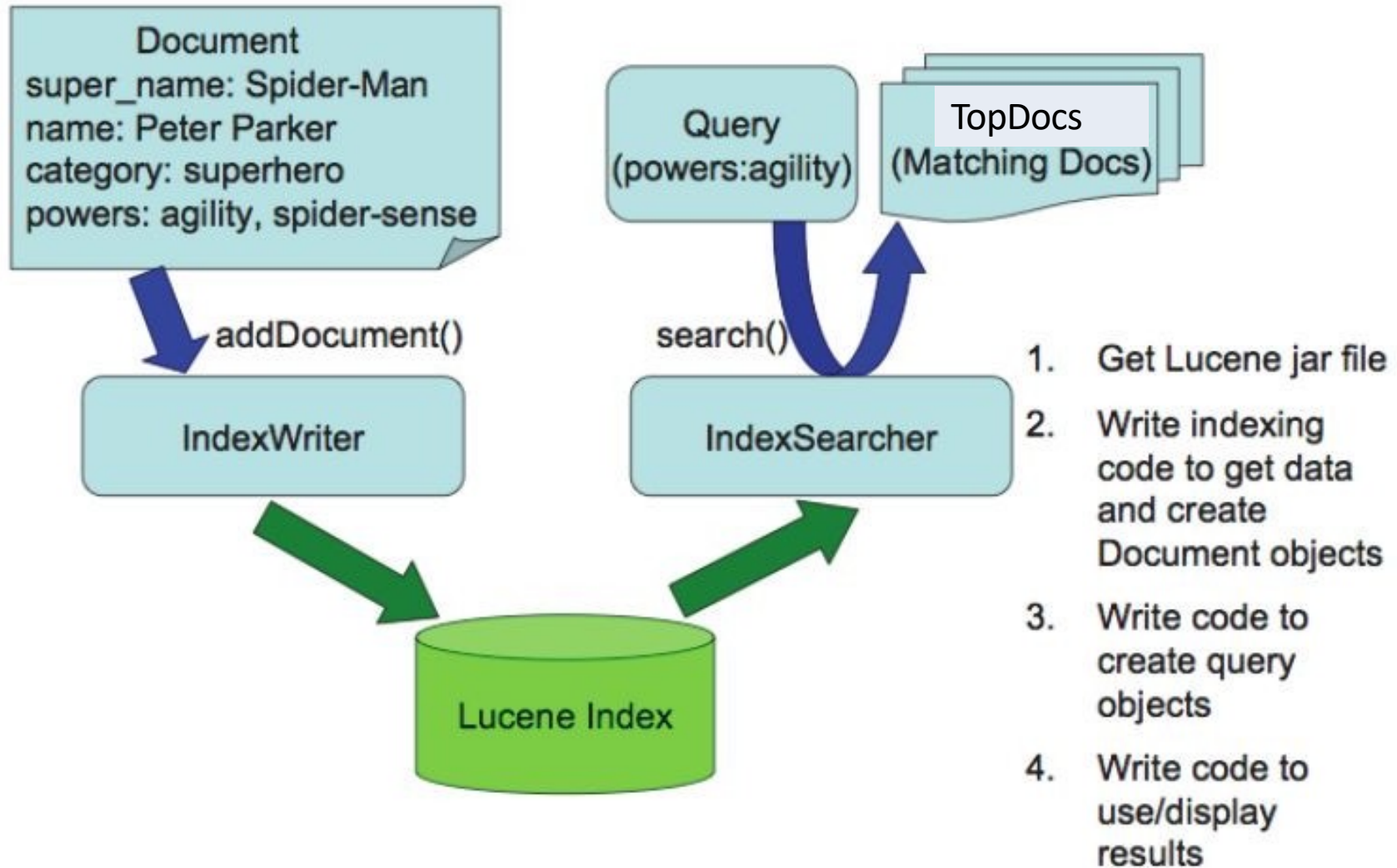
$$tf(t) = (\# occur(t))^{1/2}$$

$$idf(t) = 1 + \log\left(\frac{numDocs}{docFreq + 1}\right)$$

- $coord(q,d)$ score factor based on how many query terms are found in the specified document
- $queryNorm(q,d)$ is a normalizing factor used to make scores between queries comparable
- $boost(t)$ term boost
- $norm(t,d)$ encapsulates a few (indexing time) boost and length factors

More info https://lucene.apache.org/core/8_6_2/core/index.html

Lucene



Document: Fields Representation

<http://www.bbc.co.uk/news/technology-15365207>

NEWS TECHNOLOGY

Home | UK | Africa | Asia-Pac | Europe | Latin America | Mid-East | South Asia | US & Canada | Business

19 October 2011 Last updated at 11:55 GMT

41 Share f t e

Rory Cellan-Jones
Technology correspondent
More from Rory | Follow Rory on Twitter



Android serves up its Ice Cream Sandwich

COMMENTS (62)

October could prove a key month in the smartphone wars. Last week saw the launch of the latest iPhone, next week we expect to see the first Nokia Windows Phone 7 handsets - and today Google has unveiled the latest version of its Android operating system.

At first glance, Ice Cream Sandwich looks as though it will set a new benchmark for what a clever phone should be able to do.

"Ice Cream Sandwich?" I hear non-Android users ask.

Each version of the operating system is named after a popular dessert, so you have to get used to bizarre statements like "People are at the heart of Ice Cream Sandwich", as [Google's blog said this morning](#).

The delights of ice cream, and the Samsung Galaxy Nexus phone designed to showcase the system, were unveiled at an event in Hong Kong, and there's [a YouTube video showing what it's about](#).



The new system uses facial recognition to unlock the phone instead of the traditional passcode to unlock the phone.

Comments

Sign in or register to comment and rate comments.

All posts are **reactively-moderated** and must obey the **house rules**.

All Comments (62)

Order by: **Oldest First** ▾ **Highest Rated** ▴ **Lowest Rated**

1. **GrahamZ**

19TH OCTOBER 2011 - 13:14

At Last !!

Can't wait for it to be rolled out across the majority of handsets (ultimately unifying them). Hopefully it won't be too long before I can update my Galaxy....

Document: Fields Representation

<http://www.bbc.co.uk/news/technology-15365207>

URL: StringField

Date: StringField (see DateTools)

19 October 2011 last updated at 11:55 GMT

Authors: TextField

Rory Cellan-Jones

Technology correspondent
More from Rory | Follow Rory on Twitter

Android serves up its Ice Cream Sandwich

Title: TextField

October could prove a key month in the smartphone wars. Last week saw the launch of the latest iPhone, next week we expect to see the first Nokia Windows Phone 7 handsets - and today Google has unveiled the latest version of its Android operating system.

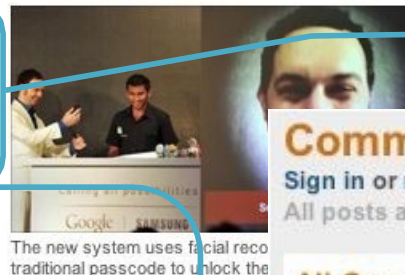
At first glance, Ice Cream Sandwich looks as though it will set a new benchmark for what a clever phone should be able to do.

"Ice Cream Sandwich?" I hear non-Android users ask.

Each version of the operating system is named after a popular dessert, so you have to get used to bizarre statements like "People are at the heart of Ice Cream Sandwich", as [Google's blog](#) said this morning.

The delights of ice cream, and the Samsung Galaxy Nexus phone designed to showcase the system, were unveiled at an event in Hong Kong, and there's a [YouTube video](#) showing what it's about.

Content: TextField



Abstract: TextField

Comments

Sign in or register to comment and rate comments.

All posts are **reactively-moderated** and must obey the **house rules**.

All Comments (62)

Order by: Oldest First Highest Rated Lowest Rated

1. GrahamZ

19TH OCTOBER 2011 - 13:14

At Last !!

Can't wait for it to be rolled out across the majority of handsets (ultimately unifying them). Hopefully it won't be too long before I can update my Galaxy....

Comments: TextField

Document

- A collection of *Fields* which give structure to the document
- Each Field is added to the document
- A Field has three parts
 - Name
 - Type
 - Value
 - text (String, Reader or pre-analyzed TokenStream)
 - binary (byte[])
 - numeric (a Number)
- A Field may be stored in the index (TYPE_STORED), so it may be returned with hits on the document.
- Use FieldType for personalized types

Hello World 1/3

- Setup a Java Maven project in your IDE

```
<dependencies>
  <dependency>
    <groupId>org.apache.lucene</groupId>
    <artifactId>lucene-core</artifactId>
    <version>8.11.2</version>
  </dependency>
  <dependency>
    <groupId>org.apache.lucene</groupId>
    <artifactId>lucene-analyzers-common</artifactId>
    <version>8.11.2</version>
  </dependency>
  <dependency>
    <groupId>org.apache.lucene</groupId>
    <artifactId>lucene-queryparser</artifactId>
    <version>8.11.2</version>
  </dependency>
  <dependency>
    <groupId>org.apache.lucene</groupId>
    <artifactId>lucene-queries</artifactId>
    <version>8.11.2</version>
  </dependency>
</dependencies>
```


Hello World 2/3

See the class `di.uniba.it.mri2223.lucene.HelloWorld`

```
//Open a directory from the file system (index directory)
FSDirectory fsdir = FSDirectory.open(new File("./resources/helloworld").toPath());
//IndexWriter configuration
IndexWriterConfig iwc = new IndexWriterConfig(new StandardAnalyzer());
//Index directory is created if not exists or
//overwritten
iwc.setOpenMode(IndexWriterConfig.OpenMode.CREATE);
//Create IndexWriter
IndexWriter writer = new IndexWriter(fsdir, iwc);
//Create document and add
//fields
Document doc = new Document();
doc.add(new TextField("super_name", "Spider-Man", Field.Store.NO));
doc.add(new TextField("name", "Peter Parker", Field.Store.NO));
doc.add(new TextField("category", "superhero", Field.Store.NO));
doc.add(new TextField("powers", "agility, spider-sense",
Field.Store.NO));
//add document to index
writer.addDocument(doc);
//close IndexWriter
writer.close();
```

Hello World 3/3

```
//Create the IndexSearcher
IndexSearcher searcher = new IndexSearcher(DirectoryReader.open(fsdir));
//Create the query parser with the default field and analyzer
QueryParser qp = new QueryParser("name", new StandardAnalyzer());
//Parse the query
Query q = qp.parse("name:parker powers:agility");
//Search
TopDocs topdocs = searcher.search(q, 10);
System.out.println("Found " + topdocs.totalHits.value + " document(s).");
```

Field Constructors

- `Field(String name, byte[] value, IndexableFieldType type)`
Create field with binary value.
- `Field(String name, byte[] value, int offset, int length, IndexableFieldType type)`
Create field with binary value.
- `Field(String name, BytesRef bytes, IndexableFieldType type)`
Create field with binary value.
- `Field(String name, Reader reader, IndexableFieldType type)`
Create field with Reader value.
- `Field(String name, CharSequence value, IndexableFieldType type)`
Create field with CharSequence value.
- `Field(String name, TokenStream tokenStream, IndexableFieldType type)`
Create field with TokenStream value.

Adding documents to an Index

- `addDocument(Iterable<? extends IndexableField> doc)`

Adds a document to this index.

- `addDocuments(Iterable<? extends Iterable<? extends IndexableField>> docs)`

Atomically adds a block of documents with sequentially assigned document IDs, such that an external reader will see all or none of the documents.

Exercise 1

- Index the famous novel **Alice In Wonderland** in a Lucene searchable index.
- You should index each **Chapter** as a separate Lucene Document.
- Each Document should contain:
 1. The Title of the Book
 2. The Author of the Book
 3. The title of the Chapter
 4. The text of the Chapter
- The text of the Chapter should store the Term Vector and tokens offsets.

Exercise 1

- Start from the project Stored on GitHub!

https://github.com/marcopoli/MRI_2022_23/exercises/

Text Operations

- Tokenization
 - split text in token
- Stop word elimination
 - remove common words and closed word class (e.g. function words)
- Stemming
 - reducing inflected (or sometimes derived) words to their stem

More info

https://lucene.apache.org/core/8_6_2/analyzers-common/index.html

Text Analysis

- Analyzer: encapsulates the analysis process
 - Tokenize a text by performing any number of operations on it
 - Responsible for building the TokenStream consumed by the indexing and searching processes
- Tokenizer: is a TokenStream
 - Responsible for breaking up incoming text into tokens
- TokenFilter: is also a TokenStream and is responsible for modifying tokens that have been created by the Tokenizer

Analizers

- KeywordAnalyzer
 - Returns a single token
- WhitespaceAnalyzer
 - Splits tokens at whitespace
- Simple Analyzer
 - Divides text at non letter characters and lowercases
- StopAnalyzer
 - Divides text at non letter characters, lowercases, and removes stop words
- StandardAnalyzer
 - Tokenizes based on sophisticated grammar that recognizes e-mail addresses, acronyms, etc.; lowercases and removes stop words (optional)

Analizers

The quick brown fox jumped over the lazy dogs

- WhitespaceAnalyzer:

[The] [quick] [brown] [fox] [jumped] [over] [the] [lazy] [dogs]

- SimpleAnalyzer:

[the] [quick] [brown] [fox] [jumped] [over] [the] [lazy] [dogs]

- StopAnalyzer:

[quick] [brown] [fox] [jumped] [lazy] [dogs]

- StandardAnalyzer:

[quick] [brown] [fox] [jumped] [over] [lazy] [dogs]

Analizers

"XY&Z Corporation - xyz@example.com"

- WhitespaceAnalyzer:

[XY&Z] [Corporation] [-] [xyz@example.com]

- SimpleAnalyzer:

[xy] [z] [corporation] [xyz] [example] [com]

- StandardAnalyzer:

[xy&z] [corporation] [xyz@example.com]

Tokenizers

- Tokenization is the process of breaking input text into small indexing elements, e.g. tokens
- A Tokenizer is a TokenStream and is responsible for breaking up incoming text into tokens. Usually Analyzer will use a Tokenizer as the first step in the analysis process

source string: “full-text lucene.apache.org”

- StandardTokenizer
 - “full” “text” “lucene.apache.org”
- WhitespaceTokenizer
 - “full-text” “lucene.apache.org”
- LetterTokenizer
 - “full” “text” “lucene” “apache” “org”

TokenFilters

- A TokenFilter is also a TokenStream and is responsible for modifying tokens that have been created by the Tokenizer. LowerCaseFilter
- StopFilter
- LengthFilter
- PorterStemFilter
 - stemming: reducing words to root form
 - rides, ride, riding => ride
 - country, countries => countri

Test Analyzer

See the class `di.uniba.it.mri2223.lucene.TestAnalyzer`

```
public static List<String> getTokens(Reader reader, Analyzer analyzer) throws
    IOException {
    List<String> tokens = new ArrayList<>();
    TokenStream tokenStream = analyzer.tokenStream("text", reader);
    tokenStream.reset();
    CharTermAttribute cattr = tokenStream.addAttribute(CharTermAttribute.class);
    while (tokenStream.incrementToken()) {
        String token = cattr.toString();
        tokens.add(token);
    }
    tokenStream.end();
    return tokens;
}
```

Custom Analyzer

See the class `di.uniba.it.mri2223.lucene.MyAnalyzer`

```
public static final CharArraySet STOP_WORDS;

static {
    final List<String> stopWords = Arrays.asList("a", "an", "and", "are",
    "the", "is", "but", "by");
    final CharArraySet stopSet = new CharArraySet(stopWords, false);
    STOP_WORDS = CharArraySet.unmodifiableSet(stopSet);
}
```

@Override

```
protected TokenStreamComponents createComponents(String fieldName) {
    Tokenizer source = new LetterTokenizer();
    TokenStream filter = new LowerCaseFilter(source);
    filter = new StopFilter(filter, STOP_WORDS);
    return new TokenStreamComponents(source, filter);
}
```

Lucene Search

- IndexReader: interface for accessing an index
- QueryParser: parses the user query
- IndexSearcher: implements search over a single IndexReader
 - search(Query query, int numDoc)
 - TopDocs -> result of search
 - TopDocs.scoreDocs returns an array of retrieved documents (ScoreDoc)

Lucene Search

See the class `di.uniba.it.mri2223.lucene.TestSearch1`

```
FSDirectory fsdir = FSDirectory.open(new
File("./resources/helloworld").toPath()); IndexSearcher searcher = new
IndexSearcher(DirectoryReader.open(fsdir));
//Single term query
//Query q = new TermQuery(new Term("name", "parker"));
//Boolean query
BooleanQuery.Builder qb = new BooleanQuery.Builder();
qb.add(new TermQuery(new Term("name", "parker")), BooleanClause.Occur.SHOULD);
qb.add(new TermQuery(new Term("powers", "agility")),
BooleanClause.Occur.SHOULD); Query q = qb.build();
TopDocs topdocs = searcher.search(q, 10);
System.out.println("Found " + topdocs.totalHits.value + " document(s).");
```

Lucene QueryParser

- Example:
 - `queryParser.parse("name:SpiderMan");`
- good human entered queries, debugging
- does text analysis and constructs appropriate queries
- not all query types supported

QUERY SYNTAX 1/2

- title:"The Right Way" AND text:go
 - Phrase query + term query
- Wildcard Searches
 - tes* (test - tests - tester)
 - te?t (test – text)
 - te*t (tempt)
 - tes?
- Fuzzy Searches (Levenshtein Distance) (TERM)
 - roam~ (foam – roams)
 - roam~0.8
- Range Searches
 - mod_date:[20020101 TO 20030101]
 - title:{Aida TO Carmen}
- Proximity Searches (PHRASE)
 - "jakarta apache"~10

QUERY SYNTAX 2/2

- Boosting a Term
 - jakarta^4 apache
 - "jakarta apache"^4 "Apache Lucene"
- Boolean Operator
 - NOT, OR, AND
 - + required operator
 - - prohibit operator
- Grouping by ()
- Field Grouping
- title:(+return +"pink panther")
- Escaping Special Characters by \

QUERY (BY CODE) 1/2


```
TermQuery query = new TermQuery(new Term("name", "Spider-Man"))
```

- explicit, no escaping necessary
- does not do text analysis for you
- Query
 - TermQuery
 - BooleanQuery
 - PhraseQuery
 - FuzzyQuery / WildcardQuery /
- See **TestSearch1** for examples of TermQuery and BooleanQuery

QUERY (BY CODE) 2/2

```
TermQuery tq1 = new TermQuery(new Term("name","pippo"))  
TermQuery tq2 = new TermQuery(new Term("name","pluto"))
```

```
BooleanQuery.Builder qb = new BooleanQuery.Builder();  
qb.add(new TermQuery(new Term("name", "parker")),  
    BooleanClause.Occur.SHOULD);  
qb.add(new TermQuery(new Term("powers", "agility")),  
    BooleanClause.Occur.SHOULD);
```



SHOULD -> OR
MUST -> AND
MUST_NOT -> NOT

DELETING DOCUMENTS

IndexWriter

- `deleteDocuments(Term... terms)`
- `deleteDocuments(Query... queries)`
- `updateDocument(Term term, Iterable<? extends IndexableField> doc)`
Updates a document by first deleting the document(s) containing term and then adding the new document.
- `updateDocuments(Term delTerm, Iterable<? extends Iterable<? extends IndexableField>> docs)`
Deletes and adds a block of documents with sequentially assigned document IDs, such that an external reader will see all or none of the documents.
- deleting does not immediately reclaim space

Develop a “little” search engine

FIRST PROJECT

Exercise 1

Build a “little” search engine that indexes and searches text files into a folder

- main class **IndexSE** takes the folder name and the index directory name as arguments
 - the class indexes all the “.txt” into the folder
- main class **SearchSE** takes the index directory name and the query as arguments
 - the class searches the index

Exercise 1

See classes:

```
. di.uniba.it.mri2223.lucene.se.IndexSE  
. di.uniba.it.mri2223.lucene.se.SearchSE
```

IndexSE

```
FSDirectory fsdir = FSDirectory.open(new File(args[1]).toPath());
IndexWriterConfig iwc = new IndexWriterConfig(new StandardAnalyzer());
iwc.setOpenMode(IndexWriterConfig.OpenMode.CREATE);
IndexWriter writer = new IndexWriter(fsdir, iwc);
File[] files = dir.listFiles();
for (File file : files) {
    if (file.isFile() && file.getName().endsWith(".txt")) {
        Document doc = new Document();
        doc.add(new StringField("id", file.getAbsolutePath(),
Field.Store.YES));
        doc.add(new TextField("text", new FileReader(file)));
        writer.addDocument(doc);
    }
}
writer.close();
```

SearchSE

```
FSDirectory fsdir = FSDirectory.open(new File(args[0]).toPath());
IndexSearcher searcher = new IndexSearcher(DirectoryReader.open(fsdir));
//Create the query parser with the default field and analyzer
QueryParser qp = new QueryParser("text", new StandardAnalyzer());
//Parse the query
Query q = qp.parse(args[1]);
//Search
TopDocs topdocs = searcher.search(q, 10);
for (ScoreDoc sdoc : topdocs.scoreDocs) {
    System.out.println("Found doc, path=" +
searcher.doc(sdoc.doc).get("id") + ", score" + sdoc.score);
}
```