

ITA Assessment Report - 2014-01-01 to 2024-12-31

Summary Statistics

Total Examinations: 1002

Pass Rate: 66.67%

Band Distribution:

- High Pass: 328 (32.73%)

- No Pass: 334 (33.33%)

- Low Pass: 340 (33.93%)

Score Statistics

Average Score: 2.02

Median Score: 2.03

Score Range: 0.00 - 3.00

Question-specific Statistics

Question 1 Average: 2.02

Question 2 Average: 1.99

Question 3 Average: 2.00

EAP Requirement Summary

EAP 6016 REQUIRED: 490 (48.90%)

EAP 6016 NOT REQUIRED: 512 (51.10%)

Examiner Statistics

Total Examiners: 6

Average Exams per Examiner: 167.00

Examiner Scoring Analysis

Jay: Average Score = 2.00, Number of Exams = 178

Kasumi: Average Score = 2.00, Number of Exams = 161

Dmitri: Average Score = 2.04, Number of Exams = 167

Sarah: Average Score = 1.98, Number of Exams = 175
Natalia D.: Average Score = 2.06, Number of Exams = 165
Jim: Average Score = 2.02, Number of Exams = 156

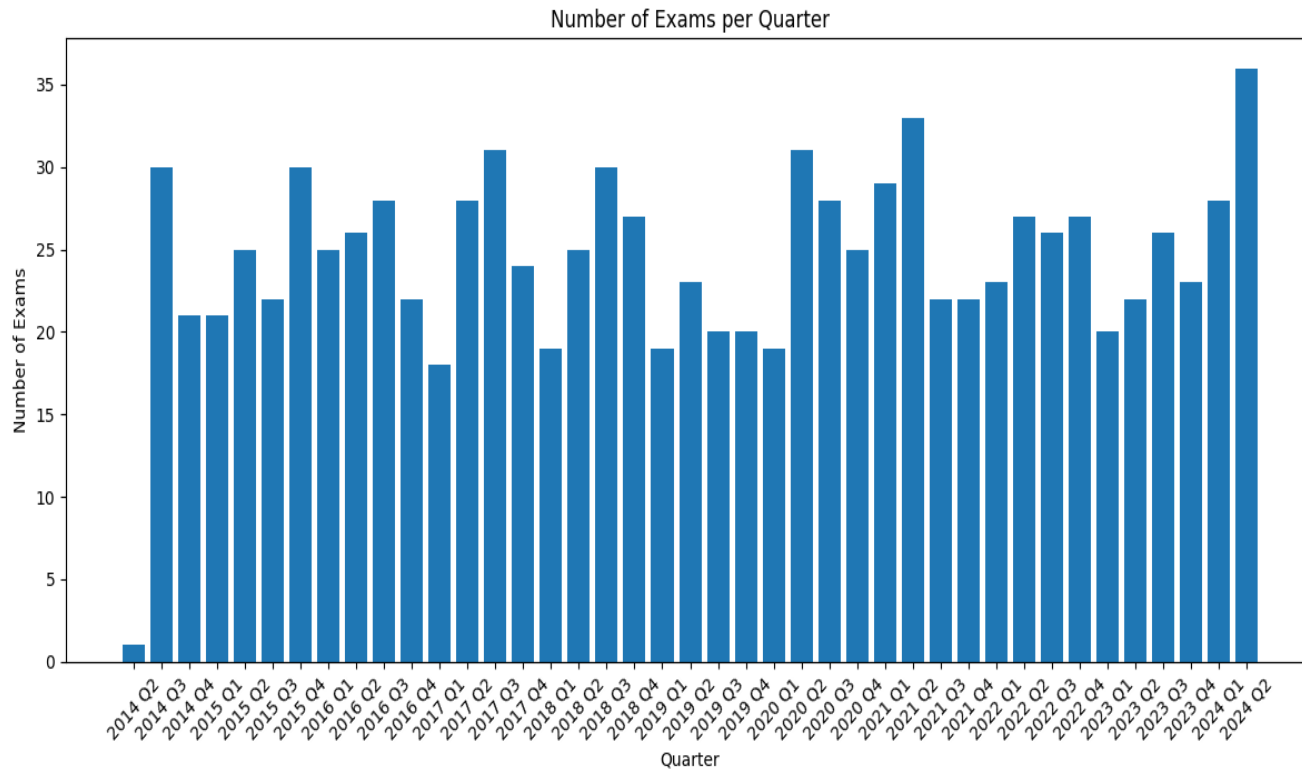
Temporal Analysis

Busiest Quarter: 2024 Q2 with 36 exams
Overall Trend: Increasing

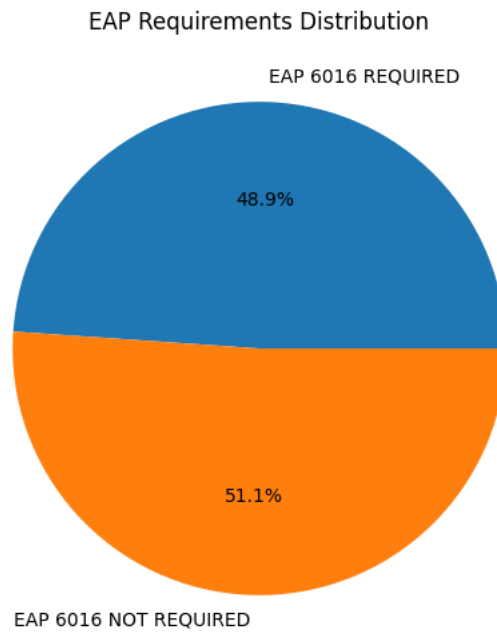
Quarter	Number of Exams
2014 Q2	1
2014 Q3	30
2014 Q4	21
2015 Q1	21
2015 Q2	25
2015 Q3	22
2015 Q4	30
2016 Q1	25
2016 Q2	26
2016 Q3	28
2016 Q4	22
2017 Q1	18
2017 Q2	28
2017 Q3	31

2017 Q4	24
2018 Q1	19
2018 Q2	25
2018 Q3	30
2018 Q4	27
2019 Q1	19
2019 Q2	23
2019 Q3	20
2019 Q4	20
2020 Q1	19
2020 Q2	31
2020 Q3	28
2020 Q4	25
2021 Q1	29
2021 Q2	33
2021 Q3	22
2021 Q4	22
2022 Q1	23
2022 Q2	27

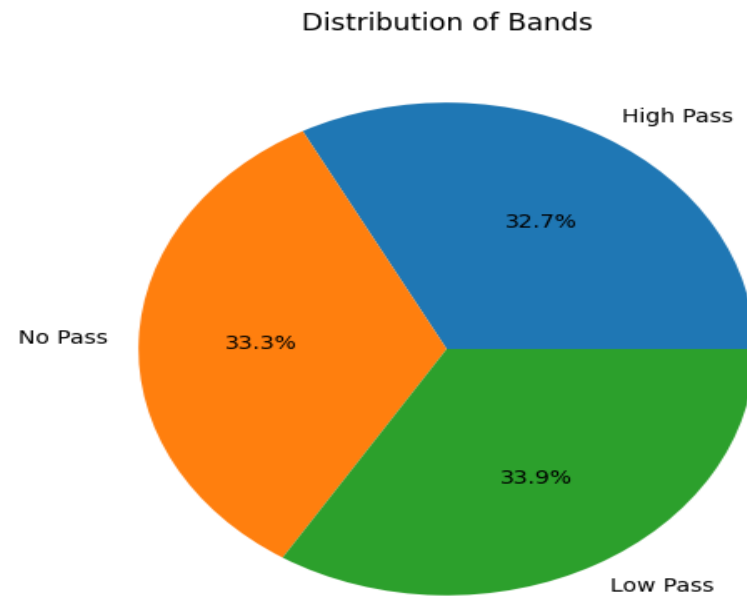
2022 Q3	26
2022 Q4	27
2023 Q1	20
2023 Q2	22
2023 Q3	26
2023 Q4	23
2024 Q1	28
2024 Q2	36



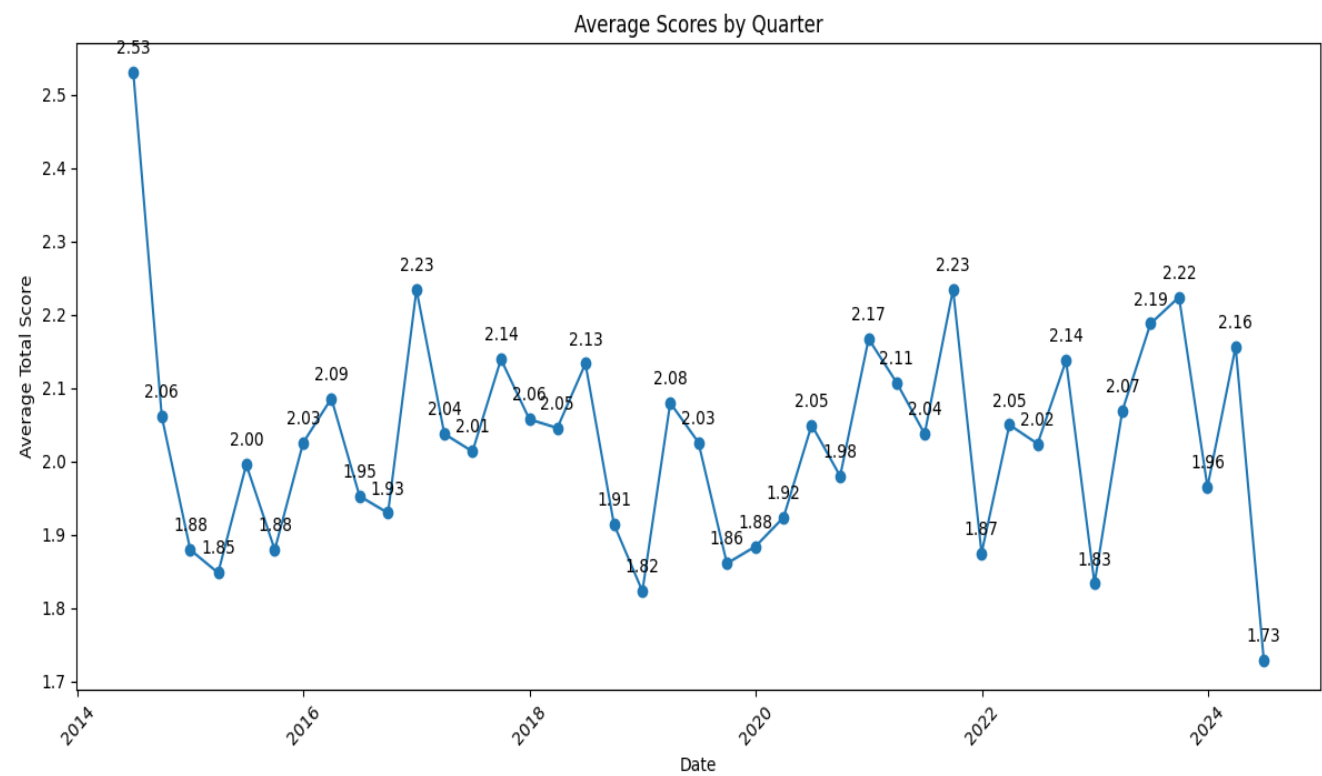
EAP Requirements Analysis



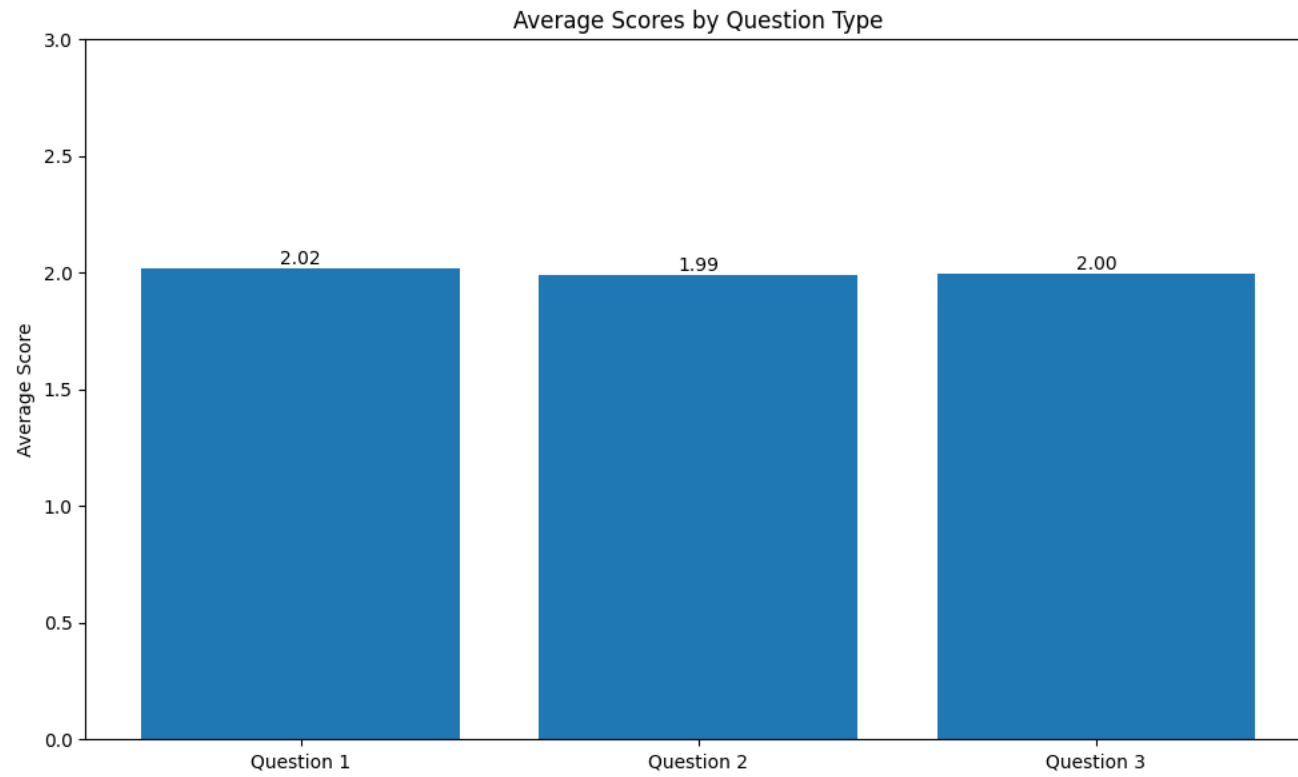
Band Distribution



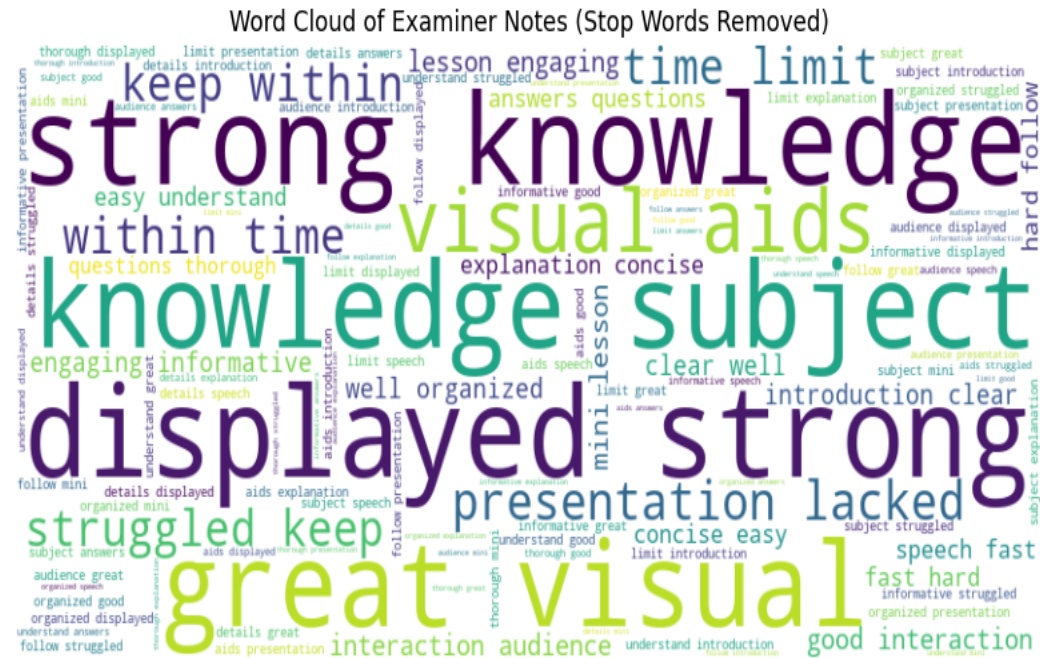
Average Monthly Scores Over Time



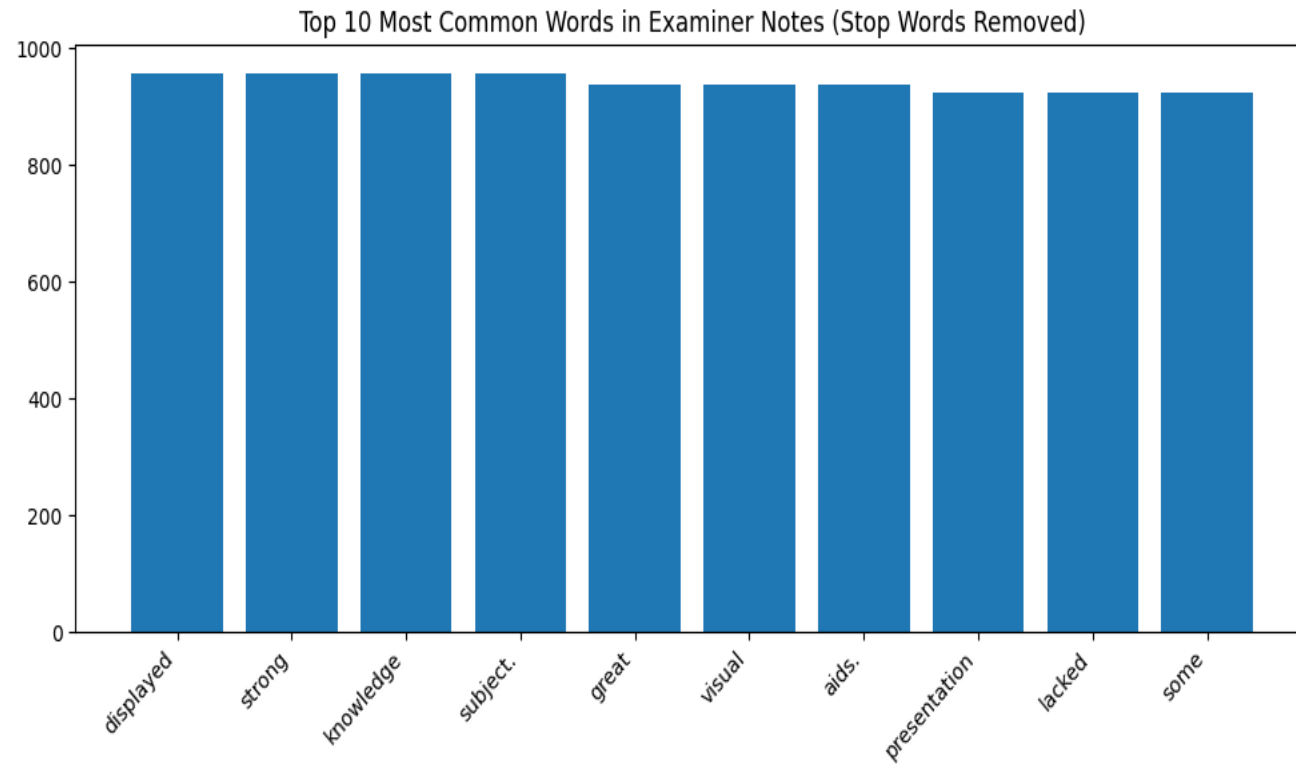
Average Scores by Question



Examiner Notes Word Cloud



Common Words in Notes



Score Distribution by Examiner

