

Dashboard

Details

2020

Sales Dashboard Monthly

Year, Month

Multiple selections

80.79K

Sum of Sales

7276

Sum of Profit

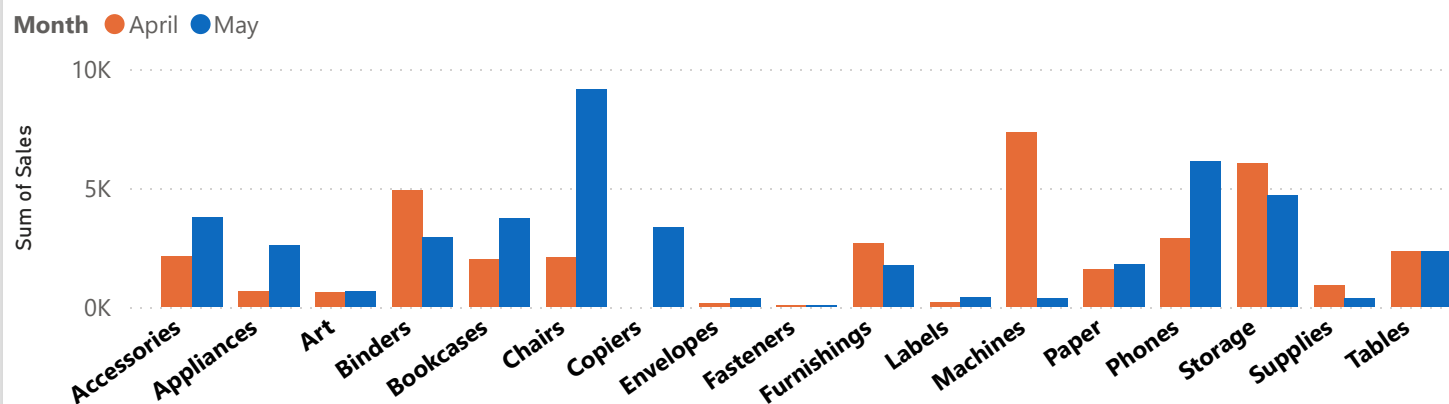
17.2%

Average of Discount

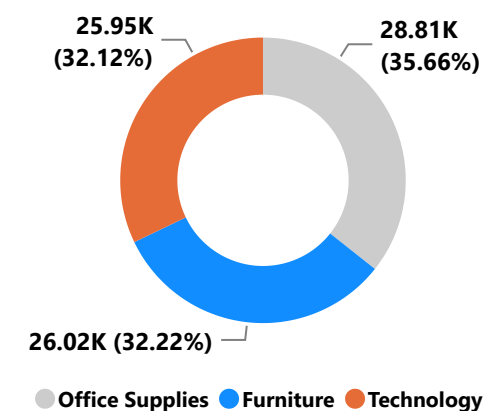
1620

Sum of Quantity

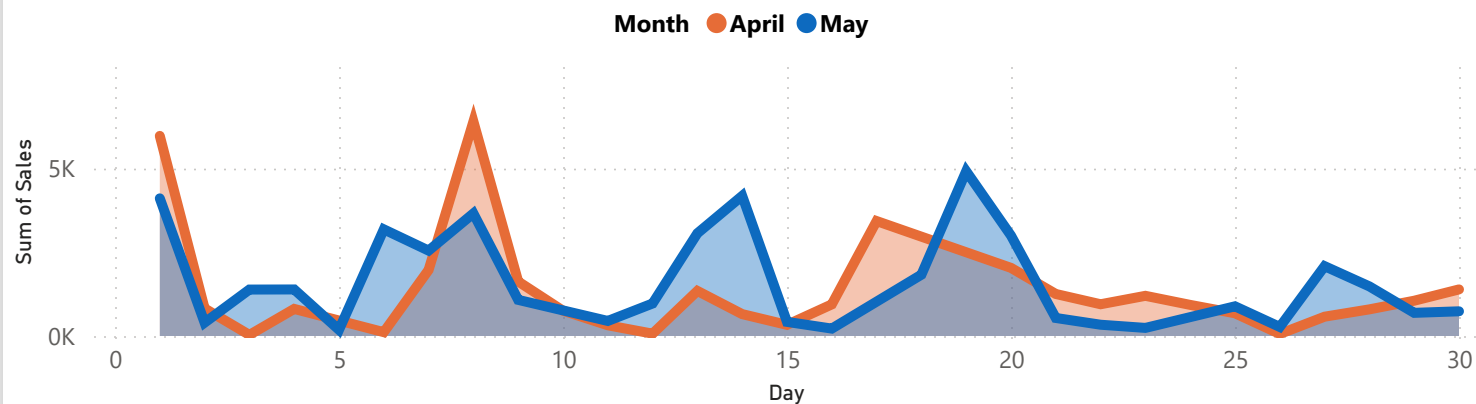
Sales by Sub-Category and Month



Sum of Sales by Category



Sales by Day and Month



Top 10 Customers

Customer Name	Sum of Profit	Sum of Sales
Brian Moss	754	2,229.20
Denise Monton	1281	2,747.30
Karen Ferguson	632	2,633.60
Nick Crebassa	445	5,282.70
Pauline Johnson	608	1,418.20
Penelope Sewall	1058	3,377.00
Total	6580	23,889.50