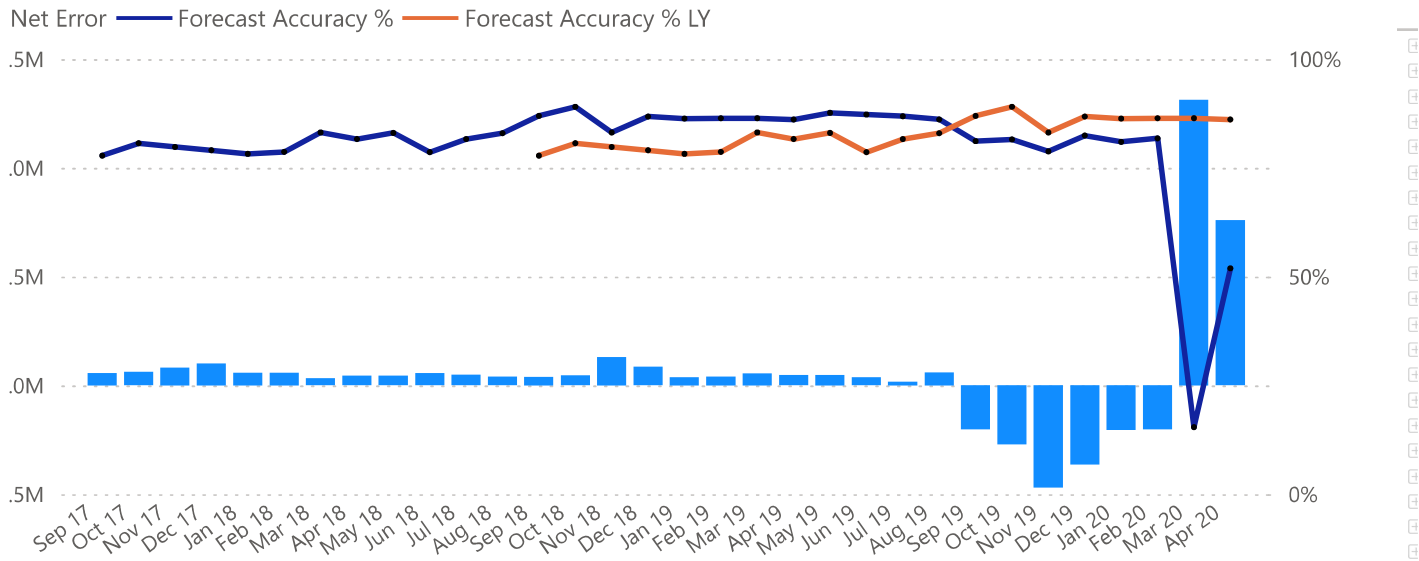
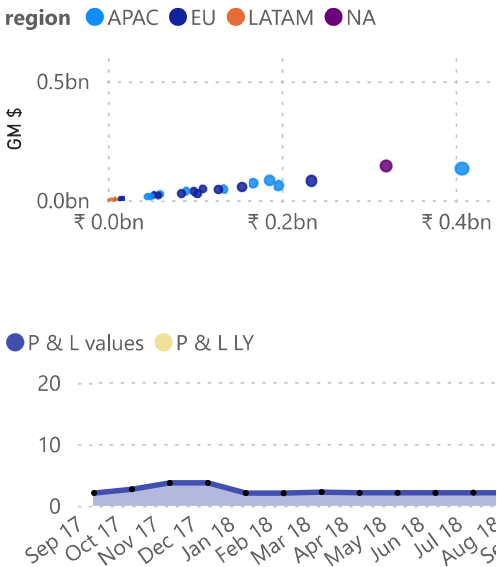
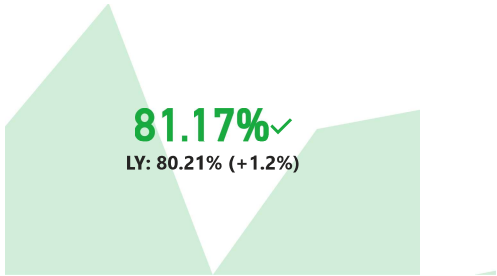


Ask a question about your data

Line Item	LY	YoY	YoY %
Gross Sales	2,467.97	7,370.14	298.63
Pre Invoice Deduction	578.56	1,727.02	298.50
Net Invoice Sales	1,889.41	5,643.12	298.67
Post Discounts	417.86	1,243.53	297.59
Post Deductions	239.23	663.42	277.31
Total Post Invoice Deduction	657.10	1,906.95	290.21
Net Sales	1,232.31	3,736.17	303.18
Manufacturing Cost	737.81	2,197.28	297.81
Freight Cost	32.58	100.49	308.44
Other Cost	5.09	15.52	305.20
Total COGS	775.48	2,313.29	298.31
Gross Margin	456.84	1,422.88	311.46
Gross Margin %	37.07	0.76	2.05
IM / Unit	5.36	5.35	99.73
Operational Expense	-512.59	-1,945.30	379.50
Net Profit	-55.76	-522.43	936.96
Net Profit %	-4.52	-7.11	157.19
Total	1,232.31	3,736.17	303.18



Segment	Net Error	Risk	Net Error %	Forecast Accuracy %	ABS Error %
Segment					

Choose File

My_Bussiness_work.pbix