

Mental Health Survey Report

Resilient Youth Australia

Date Sun Aug 08 2021

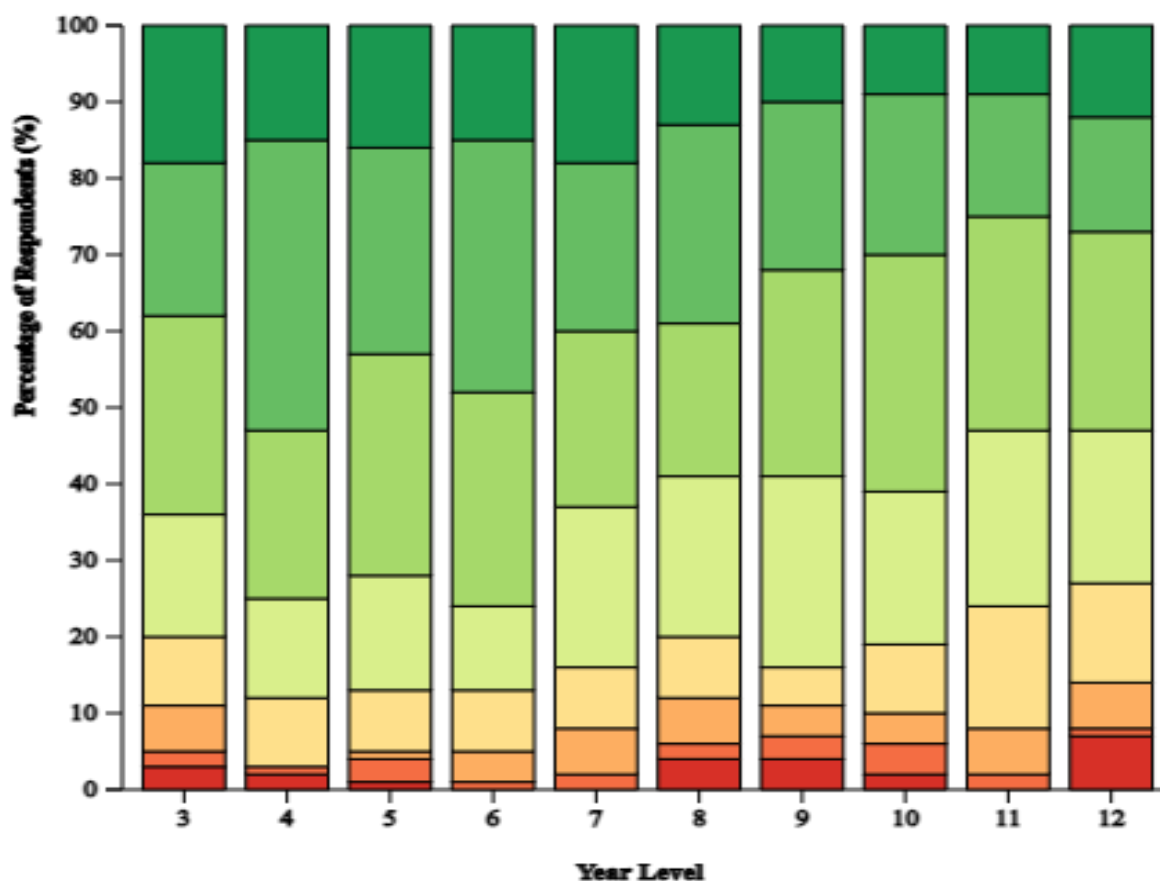
GENDER Overview

Gender of survey participants and proportions

F	M	P	O	grade
41 (41%)	57 (57%)	2 (2%)	0%	3
48 (48%)	46 (46%)	6 (6%)	0%	4
45 (45%)	48 (48%)	7 (7%)	0%	5
43 (43%)	54 (54%)	3 (3%)	0%	6
49 (49%)	51 (51%)	0%	0%	7
44 (44%)	53 (53%)	2 (2%)	1 (1%)	8
48 (48%)	47 (47%)	2 (2%)	3 (3%)	9
54 (54%)	41 (41%)	4 (4%)	1 (1%)	10
70 (70%)	28 (28%)	1 (1%)	1 (1%)	11
44 (44%)	49 (49%)	3 (3%)	4 (4%)	12

CANTRIL Overview

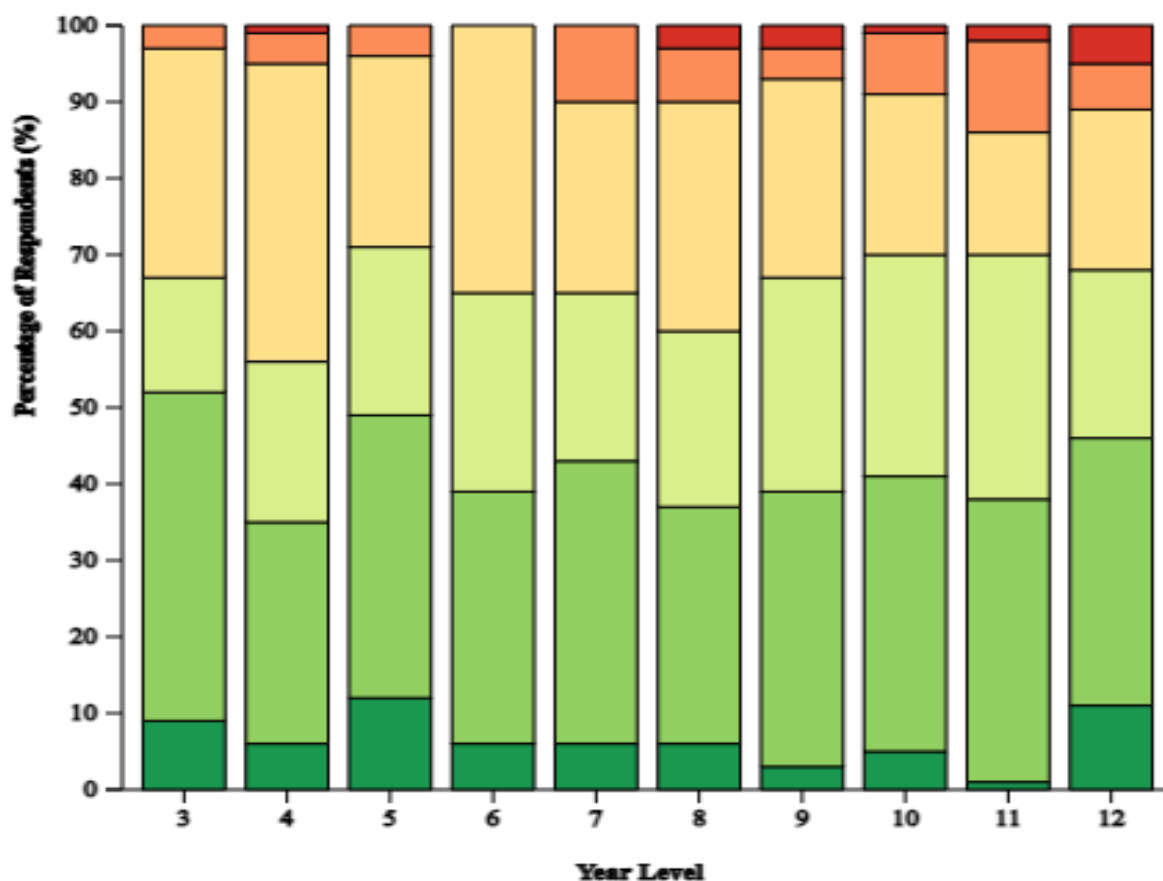
Life Satisfaction: - 1 (worst - red) - 8 (best - green).



1	2	3	4	5	6	7	8	grade
3 (3%)	2 (2%)	6 (6%)	9 (9%)	16 (16%)	26 (26%)	20 (20%)	18 (18%)	3
2 (2%)	1 (1%)	0%	9 (9%)	13 (13%)	22 (22%)	38 (38%)	15 (15%)	4
1 (1%)	3 (3%)	1 (1%)	8 (8%)	15 (15%)	29 (29%)	27 (27%)	16 (16%)	5
0%	1 (1%)	4 (4%)	8 (8%)	11 (11%)	28 (28%)	33 (33%)	15 (15%)	6
0%	2 (2%)	6 (6%)	8 (8%)	21 (21%)	23 (23%)	22 (22%)	18 (18%)	7
4 (4%)	2 (2%)	6 (6%)	8 (8%)	21 (21%)	20 (20%)	26 (26%)	13 (13%)	8
4 (4%)	3 (3%)	4 (4%)	5 (5%)	25 (25%)	27 (27%)	22 (22%)	10 (10%)	9
2 (2%)	4 (4%)	4 (4%)	9 (9%)	20 (20%)	31 (31%)	21 (21%)	9 (9%)	10
0%	2 (2%)	6 (6%)	16 (16%)	23 (23%)	28 (28%)	16 (16%)	9 (9%)	11
7 (7%)	1 (1%)	6 (6%)	13 (13%)	20 (20%)	26 (26%)	15 (15%)	12 (12%)	12

CHS Overview

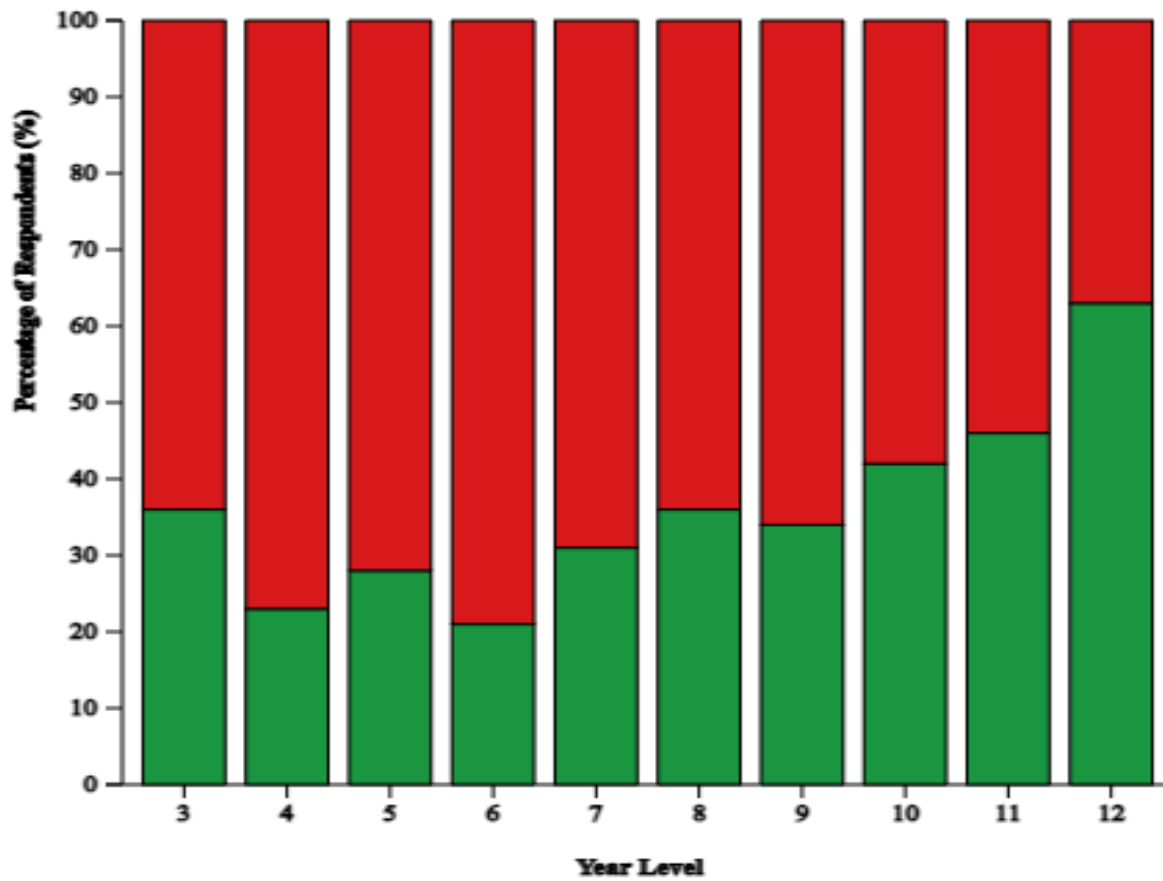
Hope: All (Green) - None (Red).



All	Lots	Some	Most	Little	None	grade
9 (9%)	43 (43%)	15 (15%)	30 (30%)	3 (3%)	0%	3
6 (6%)	29 (29%)	21 (21%)	39 (39%)	4 (4%)	1 (1%)	4
12 (12%)	37 (37%)	22 (22%)	25 (25%)	4 (4%)	0%	5
6 (6%)	33 (33%)	26 (26%)	35 (35%)	0%	0%	6
6 (6%)	37 (37%)	22 (22%)	25 (25%)	10 (10%)	0%	7
6 (6%)	31 (31%)	23 (23%)	30 (30%)	7 (7%)	3 (3%)	8
3 (3%)	36 (36%)	28 (28%)	26 (26%)	4 (4%)	3 (3%)	9
5 (5%)	36 (36%)	29 (29%)	21 (21%)	8 (8%)	1 (1%)	10
1 (1%)	37 (37%)	32 (32%)	16 (16%)	12 (12%)	2 (2%)	11
11 (11%)	35 (35%)	22 (22%)	21 (21%)	6 (6%)	5 (5%)	12

GAD-2 Overview

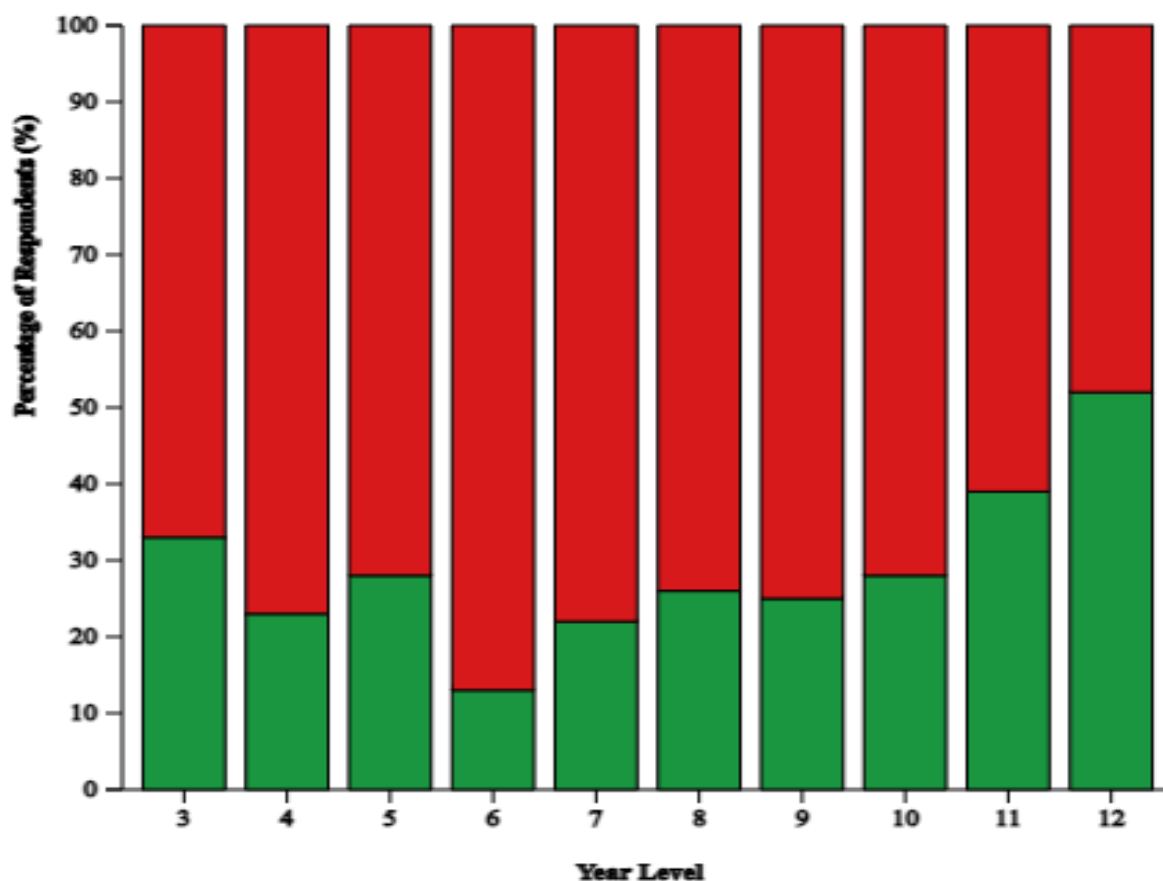
Anxiety: Anxious (Red) - Not Anxious (Green)



Anxious	Not Anxious	grade
36 (36%)	64 (64%)	3
23 (23%)	77 (77%)	4
28 (28%)	72 (72%)	5
21 (21%)	79 (79%)	6
31 (31%)	69 (69%)	7
36 (36%)	64 (64%)	8
34 (34%)	66 (66%)	9
42 (42%)	58 (58%)	10
46 (46%)	54 (54%)	11
63 (63%)	37 (37%)	12

PHQ-2 Overview

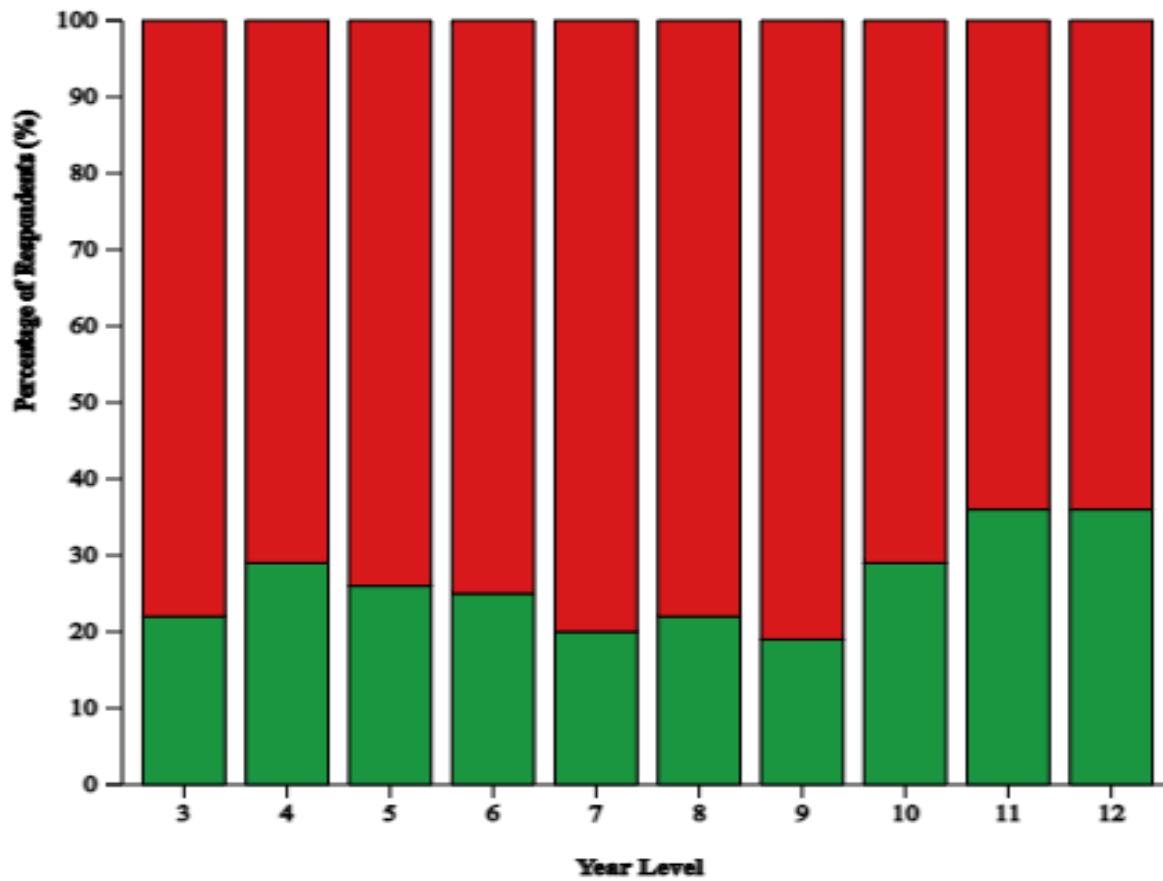
Depressed: Anxious (Red) - Not Depressed (Green)



Depressed	Not Depressed	grade
33 (33%)	67 (67%)	3
23 (23%)	77 (77%)	4
28 (28%)	72 (72%)	5
13 (13%)	87 (87%)	6
22 (22%)	78 (78%)	7
26 (26%)	74 (74%)	8
25 (25%)	75 (75%)	9
28 (28%)	72 (72%)	10
39 (39%)	61 (61%)	11
52 (52%)	48 (48%)	12

CSI-4 Overview

Engagement: Disengaged (Red) - Engaged (Green)



Disengaged	Engaged	grade
22 (22%)	78 (78%)	3
29 (29%)	71 (71%)	4
26 (26%)	74 (74%)	5
25 (25%)	75 (75%)	6
20 (20%)	80 (80%)	7
22 (22%)	78 (78%)	8
19 (19%)	81 (81%)	9
29 (29%)	71 (71%)	10
36 (36%)	64 (64%)	11
36 (36%)	64 (64%)	12