



Overall



Vehicle Type



Revenue



Cancellation



Rating



Overall

Vehicle Type

Revenue

Cancellation

Ratings

DATE

01-07-2024 27-07-2024

Total Customer

35.75K

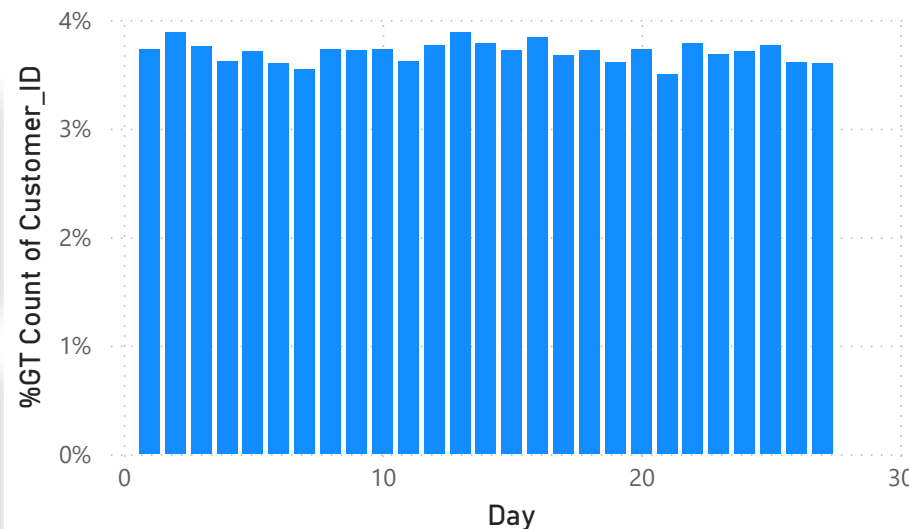
Total Booking

36.46K

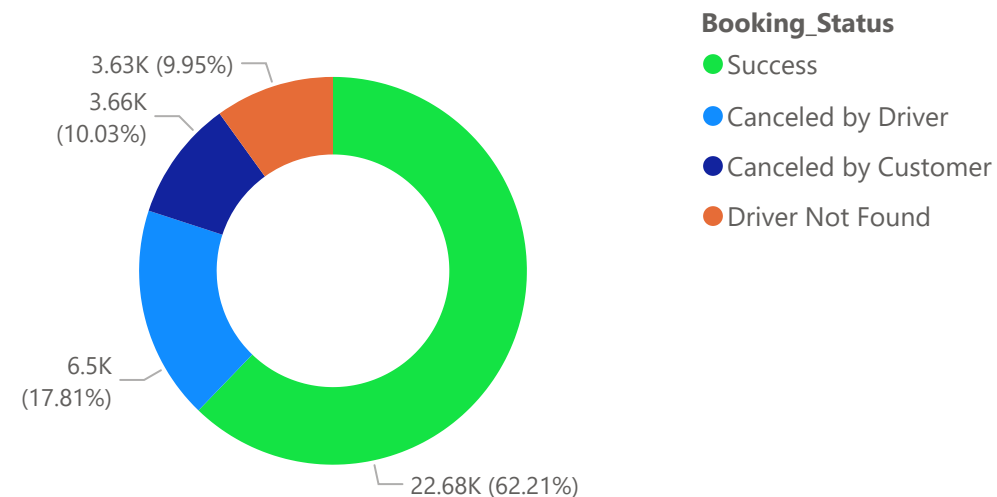
Total Booking Values

20M

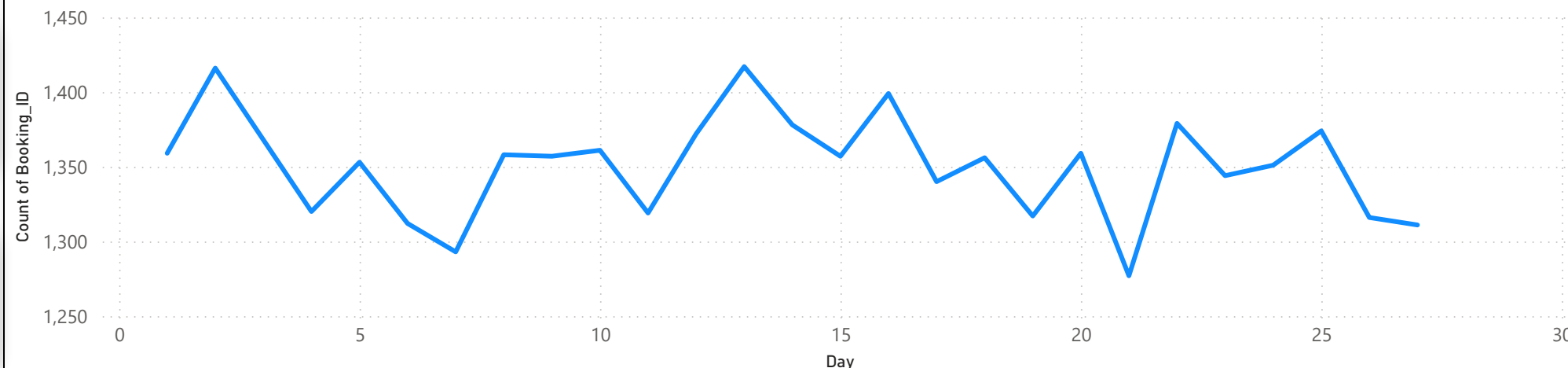
%GT Count of Customer_ID by Day



BOOKING STATUS



Ride Volume Over Time





Overall

Vehicle Type

Revenue






Cancellation

Ratings

DATE

01-07-2024

27-07-2024

Vehicle Type	Total Booking Value	Success Booking Value	Avg. Distance Travelled	Total Distance Travelled
 Prime Sedan	5.18K	3.27K	15.65	81K
 Prime SUV	5.27K	3.25K	15.49	82K
 Prime Plus	5.13K	3.14K	15.16	78K
 Mini	5.09K	3.16K	15.42	78K
 Auto	5.21K	3.22K	6.20	32K
 Bike	5.29K	3.32K	15.79	83K
 E-Bike	5.31K	3.33K	15.69	83K



Overall

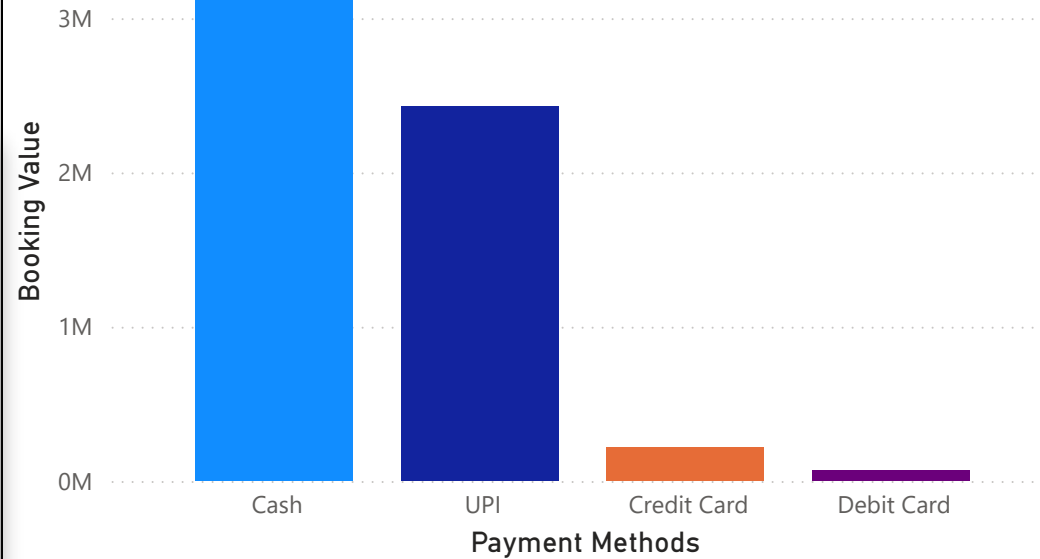
Vehicle Type

Revenue

Cancellation

Ratings

Revenue by Payment Methods



DATE

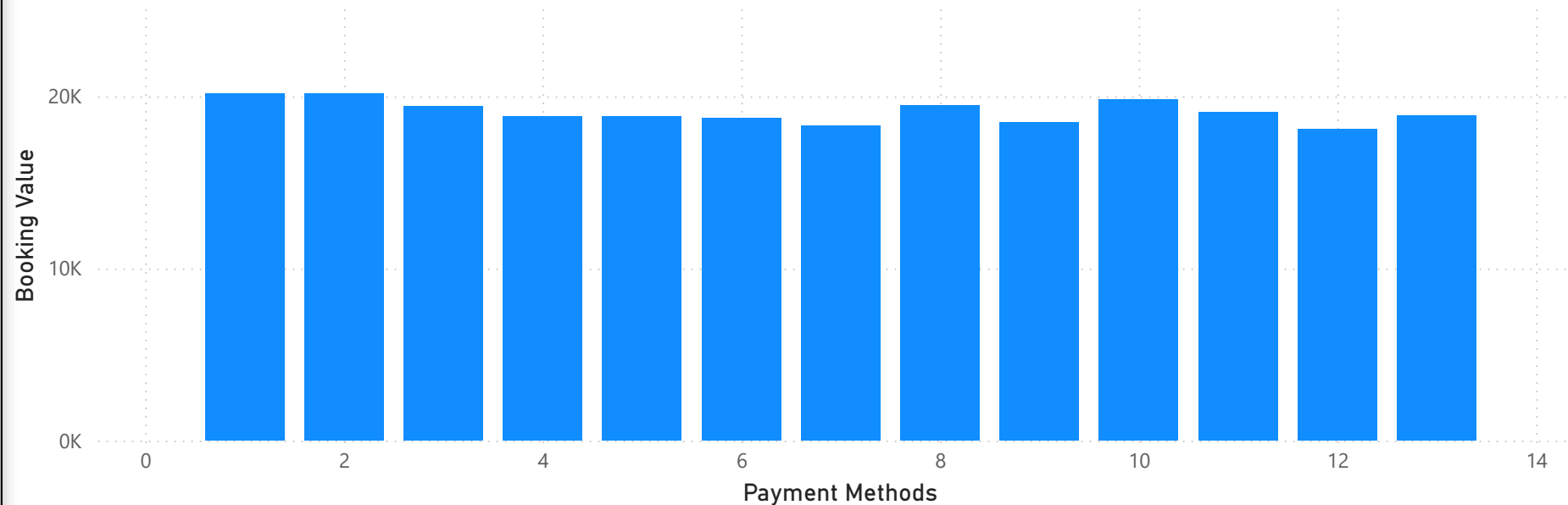
01-07-2024

13-07-2024

Top 5 Customers

Customer_ID	Sum of Booking_Value
CID219102	3783
CID749265	3429
CID307511	3242
CID688426	3188
CID771510	2110
Total	16755

Revenue by Distance





Overall

Vehicle Type

Revenue

Cancellation

Ratings

DATE

01-07-2024

13-07-2024

Total Bookings

17.61K

Succeded Booking

17.44K

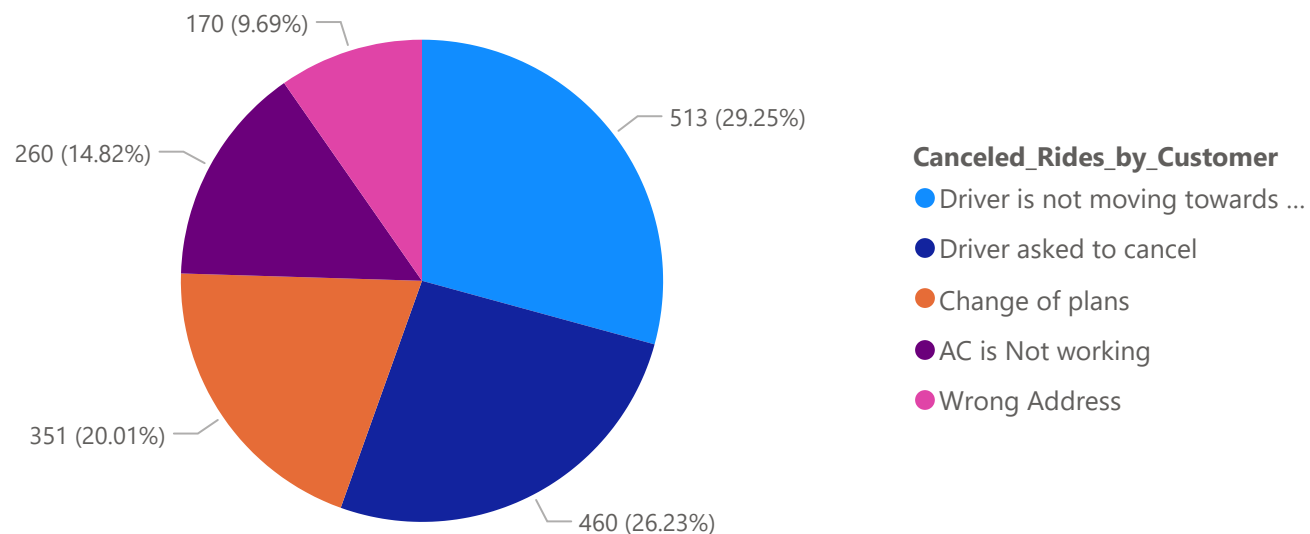
Cancelled Bookings

17.44K

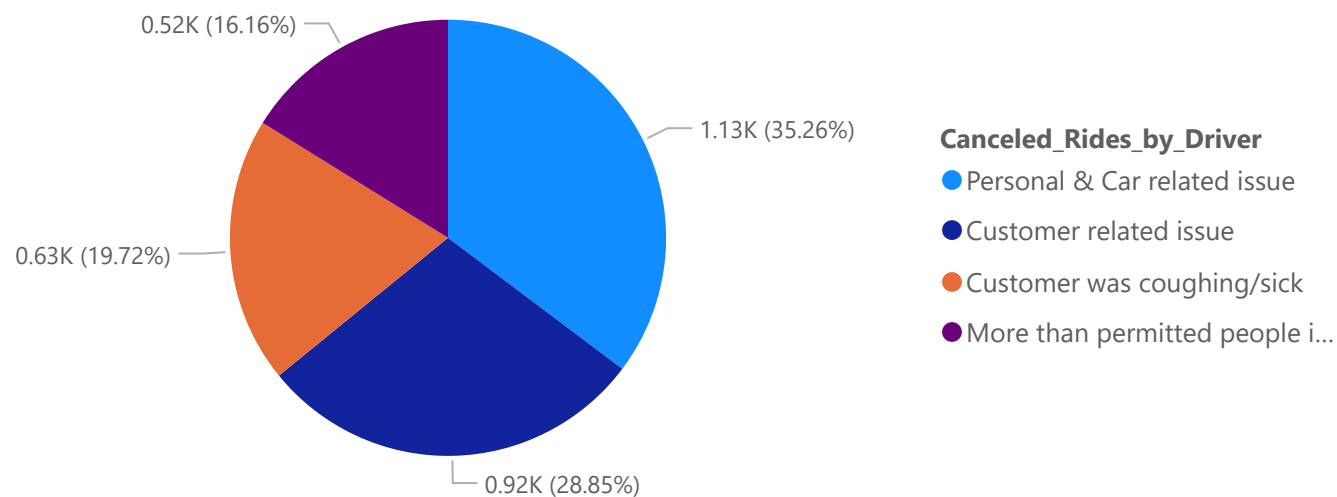
Cancellation Rate

17.44K

Canceled by the customers



Canceled by the drivers





Overall

Vehicle Type

Revenue

Cancellation

Ratings

DATE

01-07-2024






30-07-2024



Driver Ratings

						
Prime Sedan	Prime SUV	Prime Plus	Mini	Auto	Bike	E-Bike
4.00	4.01	4.01	3.99	3.99	3.98	4.02

Customer Ratings

						
Prime Sedan	Prime SUV	Prime Plus	Mini	Auto	Bike	E-Bike
3.99	3.99	4.00	4.01	4.00	3.98	3.99