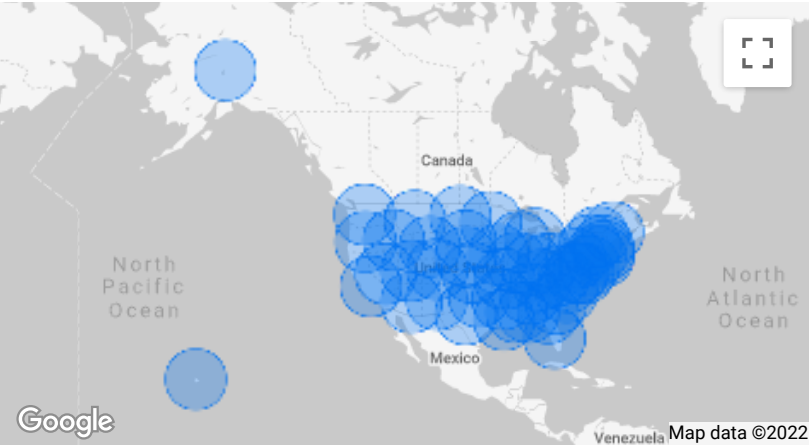
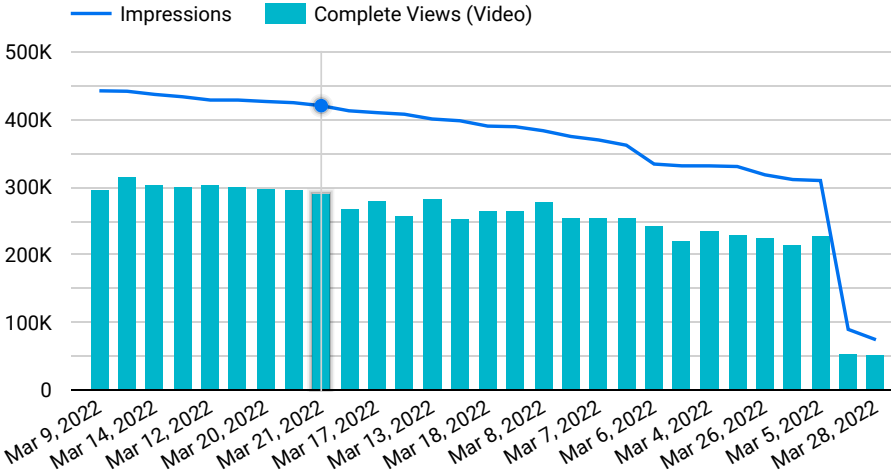
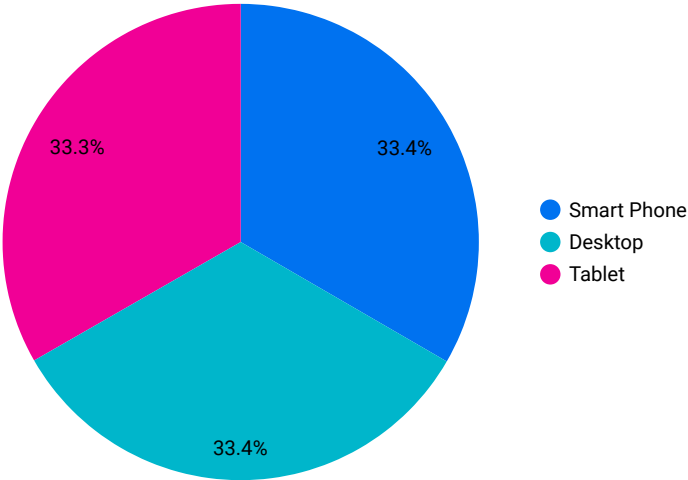


	Campaign	Record Count ▾	Clicks	Impressions	Complete Vie...	First-Quartile Vie...	Third-Quartile Views (V...	Completion rate
1.	Campaign - 4	4,212	10,735	4,277,887	2,930,753	3,822,992	3,364,101	68.51%
2.	Campaign - 2	4,209	5,188	2,319,084	1,650,569	2,066,451	1,776,208	71.17%
3.	Campaign - 1	4,205	4,001	2,318,808	1,619,409	2,054,562	1,760,937	69.84%
4.	Campaign - 3	3,588	1,730	1,697,972	1,141,362	1,439,714	1,233,535	67.22%



	Zip Code ▾	Impressions
1.	Wyoming (State)	12,110
2.	Wisconsin (State)	138,295
3.	West Virginia (State)	33,507
4.	Washington (State)	208,744
5.	Virginia (State)	243,086
6.	Vermont (State)	17,247
7.	Utah (State)	101,838
8.	Unknown	143,717
9.	Texas (State)	602,726