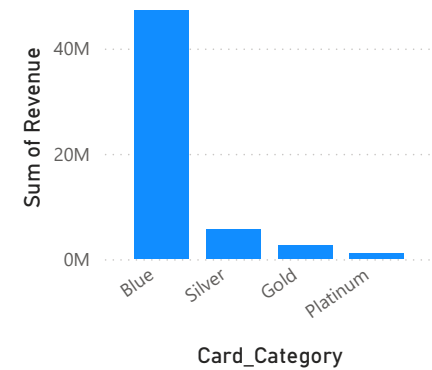


Sum of Revenue by Card_Category

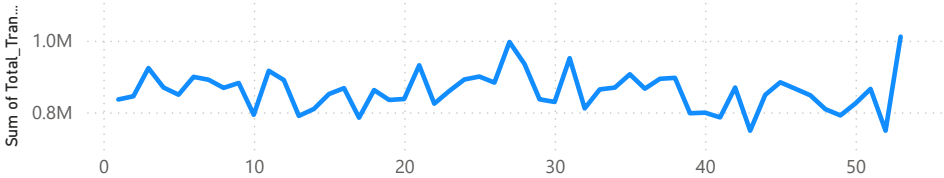


Activation_30_Days	Blue-collar	Businessman	Govt	Retirees	Selfemployeed	White-collar	Total
0	6.68%	7.94%	6.38%	4.26%	10.70%	6.59%	42.54%
1	8.92%	10.86%	8.71%	5.52%	14.84%	8.61%	57.46%
Total	15.60%	18.80%	15.10%	9.77%	25.53%	15.19%	100.00%

Week_num2	Previous_Week_revnu	Current_Week_revnu	WOW_revenue
53	933134	1201601	28.77%
51	1026549	1070439	4.28%
50	980152	1026549	4.73%
49	1008777	980152	-2.84%
48	1047120	1008777	-3.66%

Delinquent_Acc	%GT Count of Delinquent_Acc
0	93.94%
1	6.06%
Total	100.00%

Sum of Total_Trans_Amt by Week_num2



Credit Card Transaction Report

Count

655.7K

Amount

45.5M

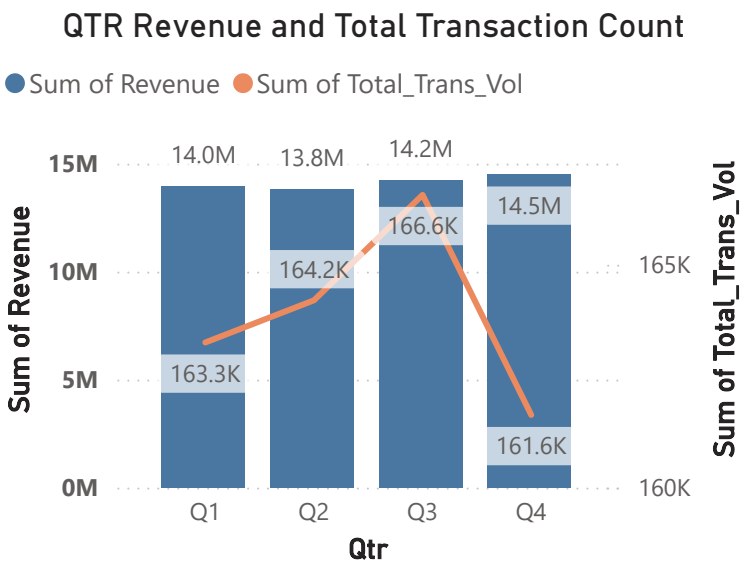
Interest

8.0M

Revenue

56.5M

Card_Category	Sum of Revenue	Sum of Total_Trans_Amt	Sum of Interest_Earned
Blue	47188612	37840749	66,14,172.62
Gold	2533682	2091362	3,84,755.16
Platinum	1135608	953314	1,61,629.05
Silver	5659109	4647596	8,21,922.98
Total	56517011	45533021	79,82,479.81



Week_Start_Date

All

F

M

Gold

Silver

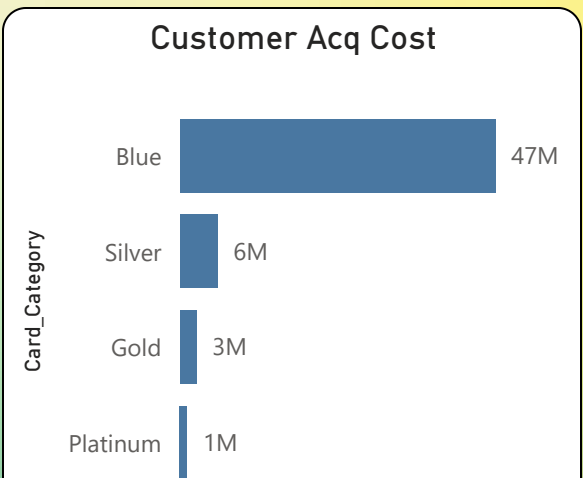
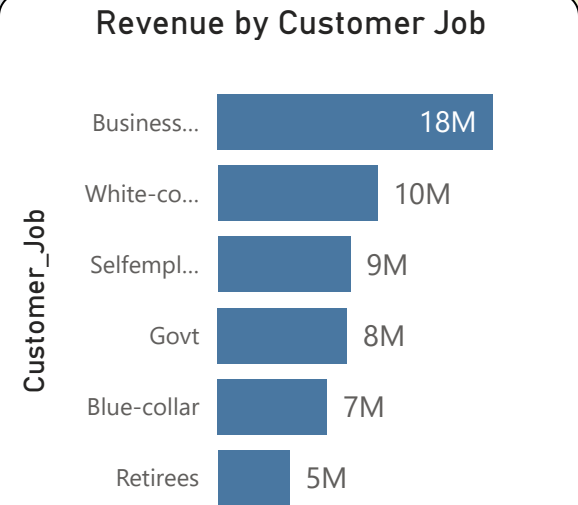
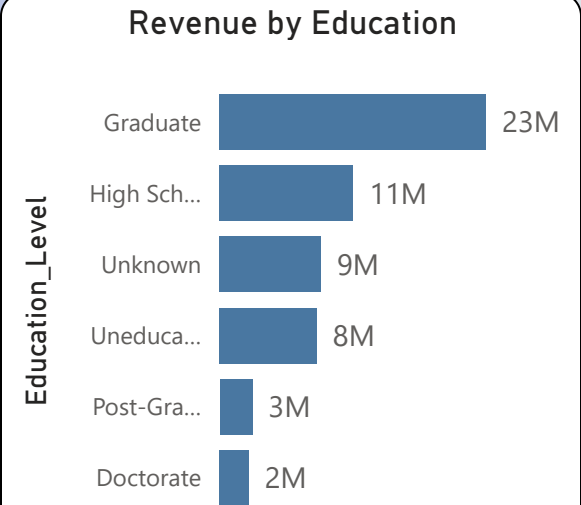
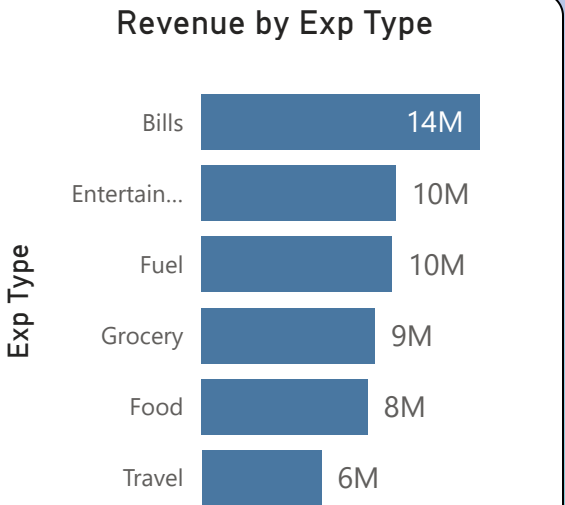
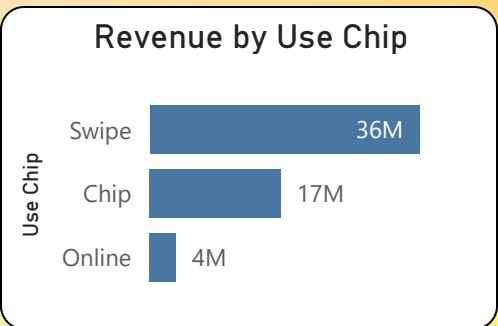
Blue

Platinum

Low

Medium

High



Credit Card Customer Report

Revenue

56.5M

Income

587.6M

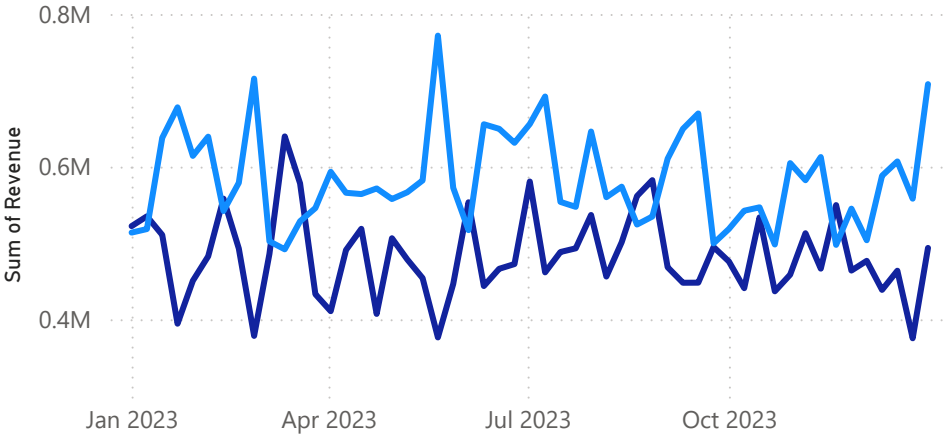
Interest

8.0M

CSS

3.2

Revenue by Year, Month, Day and Gender



Q4 Q3 Q2 Q1

Week_Start_Date

All

Gold

Silver

Blue


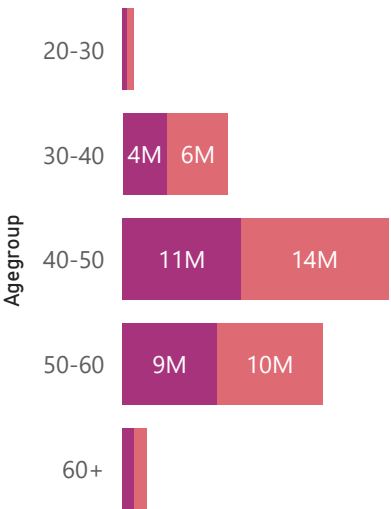
Platinum

Swipe

Online

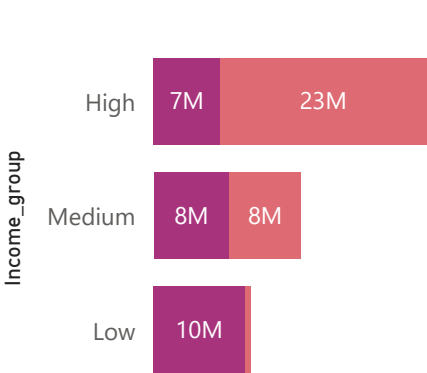
Chip

Revenue by Age Group

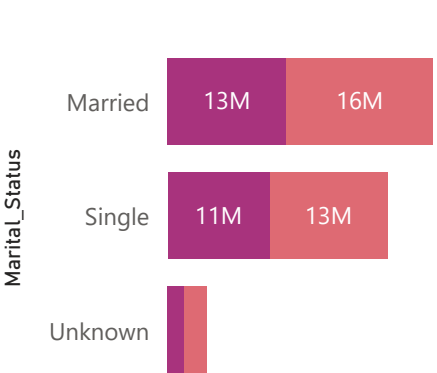


Customer_Job	Sum of Revenue	Sum of Interest_Earned	Sum of Income
Blue-collar	7040606	9,67,751.42	73516911
Businessman	17697472	25,84,604.01	190350431
Govt	8335534	11,82,230.84	90834727
Retirees	4617448	6,41,692.22	49619308
Total	56517011	79,82,479.81	587599783

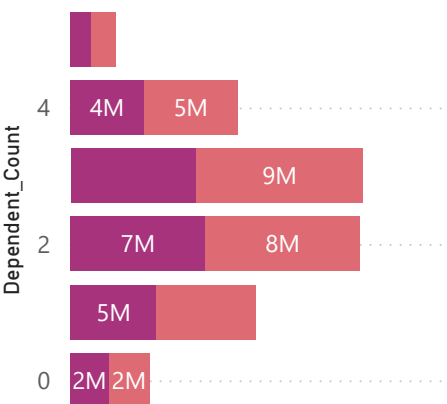
Revenue by Income Group



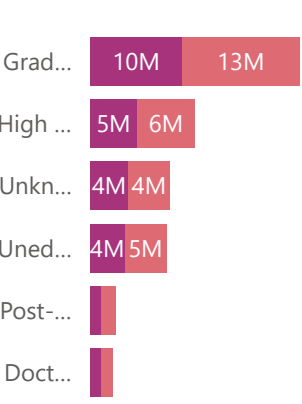
Job Type



Dependent Count



Revenue by Education



Top 5 States

