

Credit Card Transaction Report

Q4 Q3 Q2 Q1

Week_Start_Date

All

Revenue

57M

Amount

46M

Total Interest

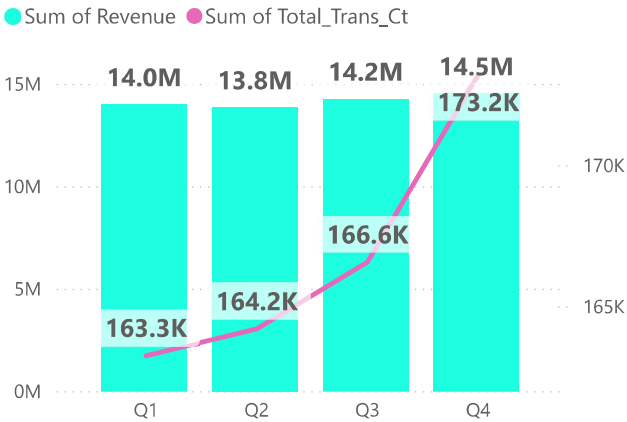
8M

Count

667K

Card_Category	Sum of Revenue	Sum of Total_Trans_Amt	Sum of Interest_Earned
Platinum	1135608	953314	161629
Gold	2533683	2091362	384755
Silver	5659121	4647596	821923
Blue	47188733	37840749	6614173
Total	56517145	45533021	7982480

Revenue and total_Trans Count

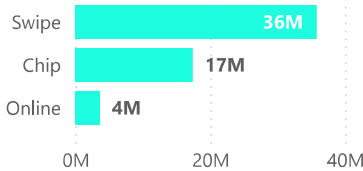


Low Med High

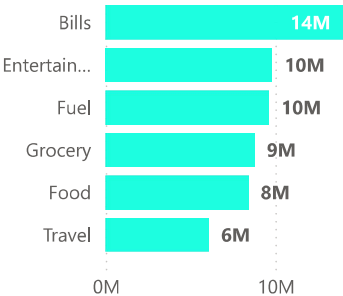
Gold Silver Blue Platinum

F M

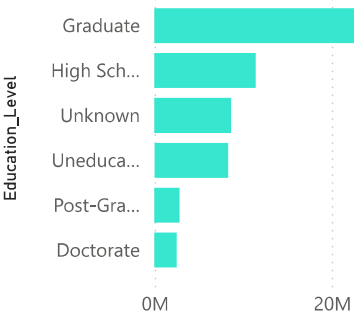
Revenue by Expenditure Type



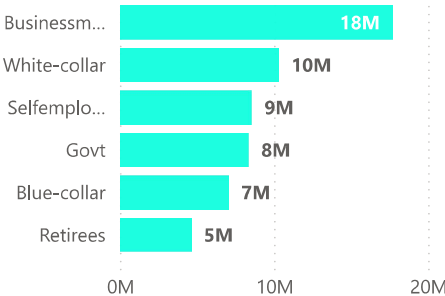
Revenue by Expenditure Type



Sum of Revenue by Education_Level



Revenue by Expenditure Type



Revenue by Card Catagory

