

Cucumber Report

22 Jul, 2022 2:59:12 PM

Start : Jul 22, 2:56:14.001 PM

End : Jul 22, 2:59:11.785 PM

Duration : 2 m 57.784 s

Features

Scenarios

Steps

PASSED - 1

FAILED - 1

SKIPPED - 0

PASSED - 5

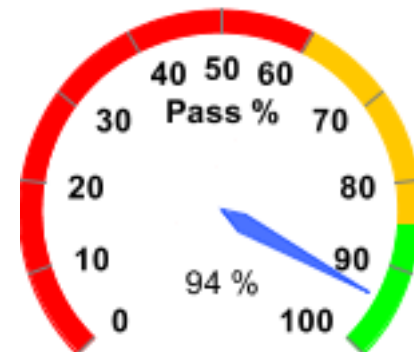
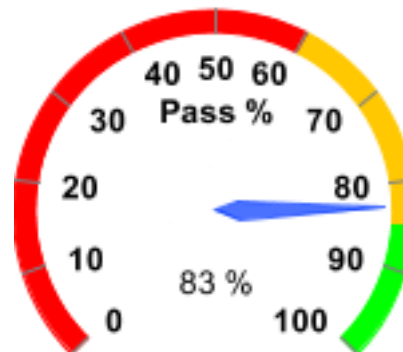
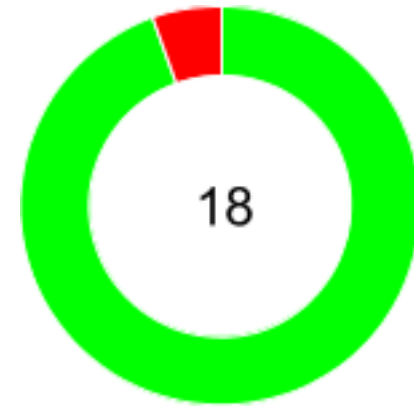
FAILED - 1

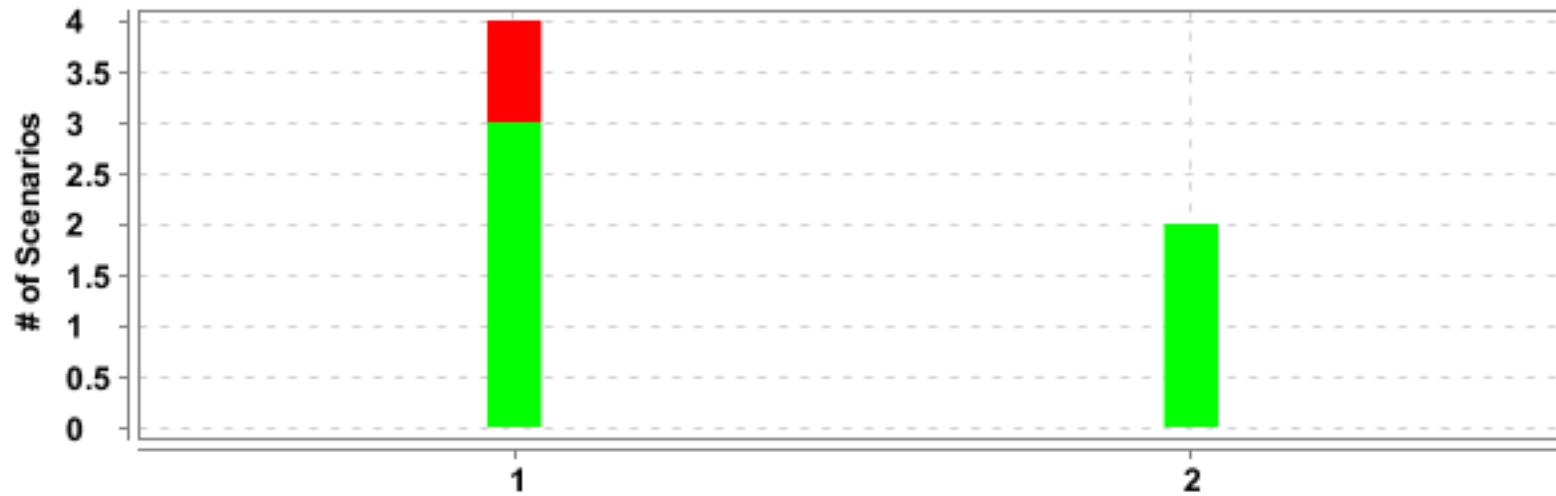
SKIPPED - 0

PASSED - 17

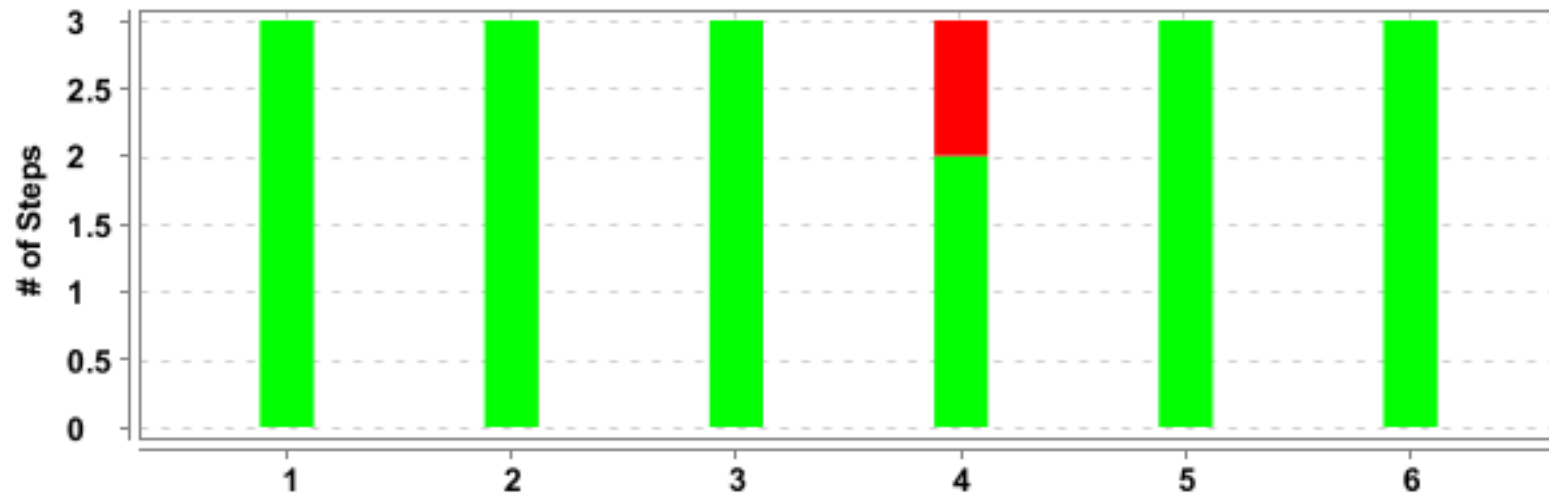
FAILED - 1

SKIPPED - 0







#	Feature Name	T	P	F	S	Duration
1	<u>FIRST SCENARIO - To create Accounts Contacts and Cases on Service App in Salesforce Application</u>	4	3	1	0	2 m 27.015 s
2	<u>SECOND SCENARIO - Open Cases to Change Case Owner field to Queue Name - Dummy Queue</u>	2	2	0	0	30.753 s



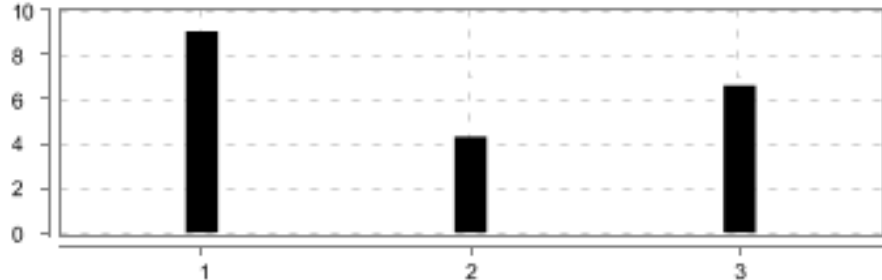
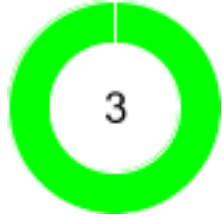
#	Feature Name	Scenario Name	T	P	F	S	Duration
1	<u>FIRST SCENARIO - To create Accounts Contacts and Cases on *</u>	<u>To login into Salesforce Application</u>	3	3	0	0	19.976 s
2	<u>FIRST SCENARIO - To create Accounts Contacts and Cases on *</u>	<u>To create new Account in Service App</u>	3	3	0	0	10.591 s
3	<u>FIRST SCENARIO - To create Accounts Contacts and Cases on *</u>	<u>To create new Contact using the same above newly created Account</u>	3	3	0	0	2.610 s
4	<u>FIRST SCENARIO - To create Accounts Contacts and Cases on *</u>	<u>To create new Case using the same above newly created Account and Contact</u>	3	2	1	0	1 m 53.799 s
5	<u>SECOND SCENARIO - Open Cases to Change Case Owner field to Queue *</u>	<u>To login into Salesforce Application</u>	3	3	0	0	17.511 s
6	<u>SECOND SCENARIO - Open Cases to Change Case Owner field to Queue *</u>	<u>Open Cases to Change Case Owner field to Queue Name - Dummy Queue</u>	3	3	0	0	13.227 s

* The feature name and/or scenario name has been cropped to fit in the available space.

(F)- FIRST SCENARIO - To create Accounts Contacts and Cases on Service App in Salesforce Application

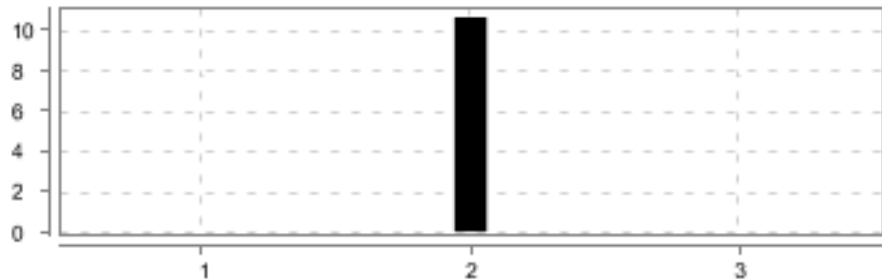

FAILED	DURATION - 2 m 27.015 s	Scenarios		Steps	
/ 2:56:14.001 PM // 2:58:41.016 PM /		Total - 4		Total - 12	
		Pass - 3		Pass - 11	
		Fail - 1		Fail - 1	
		Skip - 0		Skip - 0	

(S)- To login into Salesforce Application

<div>PASSED</div> <div>DURATION - 19.976 s</div>		<div></div>	<div>Steps</div> <div>Total - 3</div> <div>Pass - 3</div> <div>Fail - 0</div> <div>Skip - 0</div>	<div></div>
<div>/ 2:56:14.005 PM // 2:56:33.981 PM /</div>				
<div>FIRST SCENARIO - To create Accounts Contacts and Cases on Service App in Salesforce *</div>				
<div>@SFLoginPage</div>				

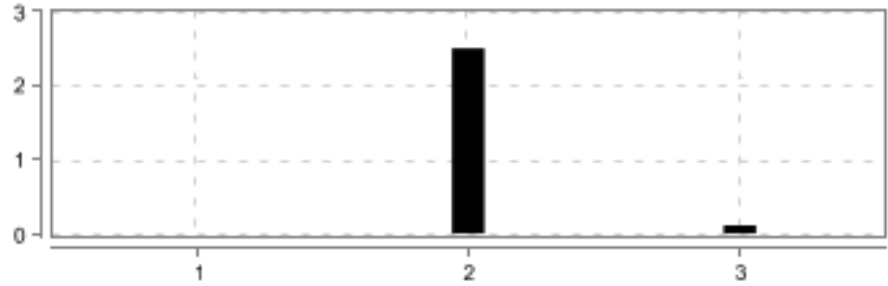

#	Step / Hook Details	Status	Duration
1	Given user is on the salesforce application login page	PASSED	9.049 s
2	When user enters SFusername "harsh.chaturvedi@wise-raccoon-vgnfqt.com" and SFpassword "Seer@123" and clicks on Login button	PASSED	4.304 s
3	Then validate user login successfully and salesforce home page is displayed	PASSED	6.610 s

(S)- To create new Account in Service App

<div>PASSED</div> <div>DURATION - 10.591 s</div>		<div>Steps</div> <div>Total - 3</div> <div>Pass - 3</div> <div>Fail - 0</div> <div>Skip - 0</div>	
<div>/ 2:56:33.996 PM // 2:56:44.587 PM /</div>			
<div>FIRST SCENARIO - To create Accounts Contacts and Cases on Service App in Salesforce *</div>			
<div>@SFAccountCreation</div>			

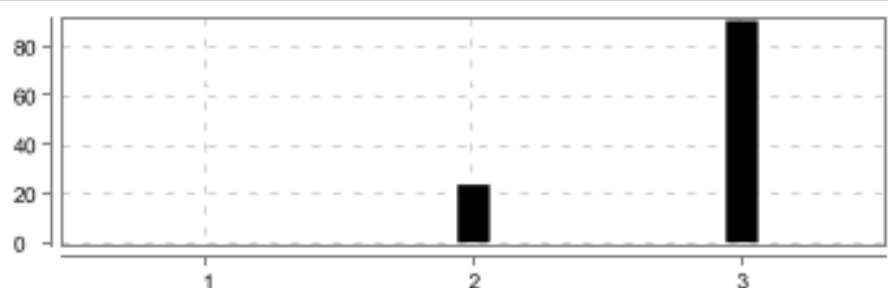

#	Step / Hook Details	Status	Duration
1	Given user is on SF Home Page	PASSED	0.000 s
2	When User navigate to Service App via AppLauncher then Create new Account and Enters Account Name as "AccountName1" and Account Number as "Account12345" and clicks on Save button	PASSED	10.590 s
3	Then validate new account has been created successfully and user is on newly created Account "AccountName"	PASSED	0.000 s

(S)- To create new Contact using the same above newly created Account

<div>PASSED</div> <div>DURATION - 2.610 s</div>		<div>Steps</div> <div>Total - 3</div> <div>Pass - 3</div> <div>Fail - 0</div> <div>Skip - 0</div>	
/ 2:56:44.599 PM // 2:56:47.209 PM /			
FIRST SCENARIO - To create Accounts Contacts and Cases on Service App in Salesforce *			
@SFContactCreation			

#	Step / Hook Details	Status	Duration
1	Given user is on Related List Tab of newly created Account Page	PASSED	0.000 s
2	When User navigate to Contact section then Create new Contact via New Button and Enters Contact ContactFN1 and Contact ContactLN1 and clicks on Save button	PASSED	2.499 s
3	Then validate new contact has been created successfully and shown in Contact section of related list tab of Account "ContactName"	PASSED	0.109 s

(S)- To create new Case using the same above newly created Account and Contact



<div>FAILED</div> <div>DURATION - 1 m 53.799 s</div>			<div>Steps</div> <div>Total - 3</div> <div>Pass - 2</div> <div>Fail - 1</div> <div>Skip - 0</div>	
/ 2:56:47.217 PM // 2:58:41.016 PM /				
FIRST SCENARIO - To create Accounts Contacts and Cases on Service App in Salesforce *				
@SFCaseCreation				

#	Step / Hook Details	Status	Duration
1	Given user is on Related List Tab of newly created Account Page	PASSED	0.000 s
2	When User navigate to Contact section then Create new Cases via New Button and Enters above Contact Name ContactFN1	PASSED	23.422 s

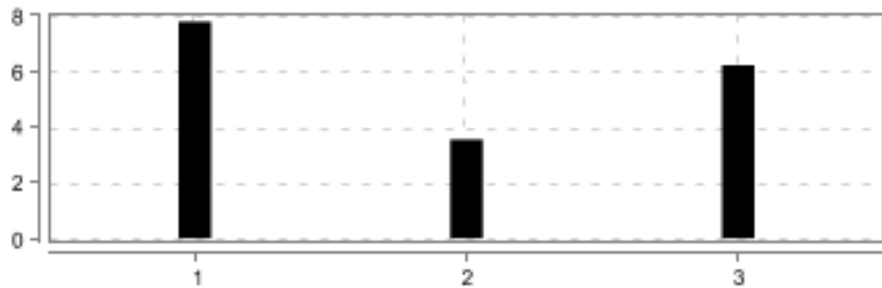

#	Step / Hook Details	Status	Duration
	ContactLN1 and Account Name Account Name2 and clicks on Save button		
3	<p>Then validate new Cases has been created successfully and shown in Cases section of related list tab of Account "CaseNumber"</p> <pre> org.openqa.selenium.NoSuchWindowException: no such window: target window already closed from unknown error: web view not found (Session info: chrome=103.0.5060.134) Build info: version: '4.1.1', revision: 'e8fcc2cecf' System info: host: 'LAPTOP-NOL4SEKE', ip: '192.168.17.1', os.name: 'Windows 10', os.arch: 'amd64', os.version: '10.0', java.version: '1.8.0_241' Driver info: org.openqa.selenium.chrome. ChromeDriver Command: [88e2c237adc004a5fb83e17b38429c09, findElement {using=xpath, value=//span[@title='Cases']}] Capabilities {acceptInsecureCerts: false, browserName: chrome, browserVersion: 103.0.5060.134, chrome: {chromedriverVersion: 103.0.5060.134 (8ec6fce403b..., userDataDir: C:\Users\nasee\AppData\Loca...}, goog:chromeOptions: {debuggerAddress: localhost:53612}, javascriptEnabled: true, networkConnectionEnabled: false, pageLoadStrategy: normal, platform: WINDOWS, platformName: WINDOWS, proxy: Proxy(), se:cdp: ws://localhost:53612/devtoo..., se:cdpVersion: 103.0.5060.134, setWindowRect: true, strictFileInteractability: false, timeouts: {implicit: 0, pageLoad: 300000, script: 30000}, unhandledPromptBehavior: dismiss and notify, webauthn:extension:credBlob: true, webauthn:extension:largeBlob: true, webauthn:virtualAuthenticators: true} Session ID: 88e2c237adc004a5fb83e17b38429c09 at sun.reflect.NativeConstructorAccessorImpl.newInstance0(Native Method) at sun.reflect.NativeConstructorAccessorImpl.newInstance(Unknown Source) at sun.reflect.DelegatingConstructorAccessorImpl.newInstance(Unknown Source) at java.lang.reflect.Constructor.newInstance(Unknown Source) at org.openqa.selenium.remote.codec.w3c.W3CHttpResponseCodec.createException(W3CHttpResponseCodec.java:200) at org.openqa.selenium.remote.codec.w3c.W3CHttpResponseCodec.decode(W3CHttpResponseCodec.java:133) at org.openqa.selenium.remote.codec.w3c.W3CHttpResponseCodec.decode(W3CHttpResponseCodec.java:53) at org.openqa.selenium.remote.HttpCommandExecutor.execute(HttpCommandExecutor.java:184) at org.openqa.selenium.remote.service.DriverCommandExecutor.invokeExecute(DriverCommandExecutor.java:167) at org.openqa.selenium.remote.service.DriverCommandExecutor.execute(DriverCommandExecutor.java:142) at org.openqa.selenium.remote.RemoteWebDriver.execute(RemoteWebDriver.java:543) at org.openqa.selenium.remote.ElementLocation\$ElementFinder\$2.findElement(ElementLocation.java:162) at org.openqa.selenium.remote.ElementLocation.findElement(ElementLocation.java:60) at org.openqa.selenium.remote.RemoteWebDriver.findElement(RemoteWebDriver.java:367) at org.openqa.selenium.remote.RemoteWebDriver.findElement(RemoteWebDriver.java:359) at org.openqa.selenium.support.pagefactory.DefaultElementLocator.findElement(DefaultElementLocator.java:70) at org.openqa.selenium.support.pagefactory.internal.LocatingElementHandler.invoke(LocatingElementHandler.java:39) at com.sun.proxy.\$Proxy32.toString(Unknown Source) at java.lang.String.valueOf(Unknown Source) at java.lang.StringBuilder.append(Unknown Source) at org.openqa.selenium.support.ui.ExpectedConditions\$10.toString(ExpectedConditions.java:298) at java.lang.String.valueOf(Unknown Source) at java.lang.StringBuilder.append(Unknown Source) at org.openqa.selenium.support.ui.FluentWait.until(FluentWait.java:229) at utilities.Utillities.waitForElementVisibility(Utillities.java:107) at pageObjects.SfPgObj.sFCaseCreatedValidation(SfPgObj.java:375) at stepDefinations.SFServiceAppsFirstScenarioSD. validate_new_cases_has_been_created_successfully_and_shown_in_cases_section_of_related_list_tab_of_account_something(SFServiceAp psFirstScenarioSD.java:105) at ?.validate new Cases has been created successfully and shown in Cases section of related list tab of Account "CaseNumber"(file:///D:/See raAutomation/SeeraSFAutomation/SeeraSFAutomation/src/main/resources/testDataFeature/SFServiceAppsFirstScenario.feature:33) </pre>	FAILED	1 m 30.376 s

#	Step / Hook Details	Status	Duration
	* Not displayable characters are replaced by '?'. 		

(F)- SECOND SCENARIO - Open Cases to Change Case Owner field to Queue Name - Dummy Queue

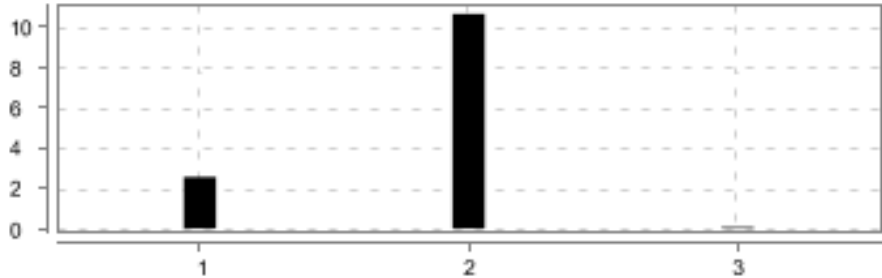

PASSED	DURATION - 30.753 s	Scenarios		Steps	
/ 2:58:41.032 PM // 2:59:11.785 PM /		Total - 2		Total - 6	
		Pass - 2		Pass - 6	
		Fail - 0		Fail - 0	
		Skip - 0		Skip - 0	

(S)- To login into Salesforce Application

<div>PASSED</div> <div>DURATION - 17.511 s</div>		<div></div>	<div>Steps</div> <div>Total - 3</div> <div>Pass - 3</div> <div>Fail - 0</div> <div>Skip - 0</div>	<div></div>
<div>/ 2:58:41.032 PM // 2:58:58.543 PM /</div>				
<div>SECOND SCENARIO - Open Cases to Change Case Owner field to Queue Name - Dummy Queue</div>				
<div>@SFLoginPage</div>				

#	Step / Hook Details	Status	Duration
1	Given user is on the salesforce application login page for Cases	PASSED	7.770 s
2	When user enters SFusername2 "harsh.chaturvedi@wise-raccoon-vgnfqt.com" and SFpassword2 "Seer@123" and clicks on Login button	PASSED	3.537 s
3	Then validate user login successfully and salesforce home page is displayed for Cases	PASSED	6.204 s

(S)- Open Cases to Change Case Owner field to Queue Name - Dummy Queue

PASSED	DURATION - 13.227 s		Steps Total - 3 Pass - 3 Fail - 0 Skip - 0	
/ 2:58:58.558 PM // 2:59:11.785 PM /				
SECOND SCENARIO - Open Cases to Change Case Owner field to Queue Name - Dummy Queue				
@SFCaseUdate				

#	Step / Hook Details	Status	Duration
1	Given user is on Service Home page on login	PASSED	2.544 s
2	When user navigate to Cases via AppLauncher and open newly created case from 1st scenario to change Case Owner to QueueName as Dummy Queue and clicks on Save button	PASSED	10.617 s
3	Then validate Case Owner field value is updated to Queue and case saved successfully "Case updated"	PASSED	0.066 s