

Sales Analysis Dashboard

Central

East

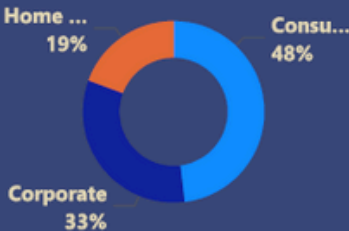
South

West

1.57M

Sum of Sales (\$)

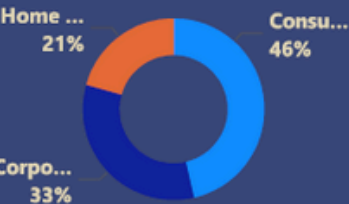
Sales by Segment



175.26K

Sum of Profit (\$)

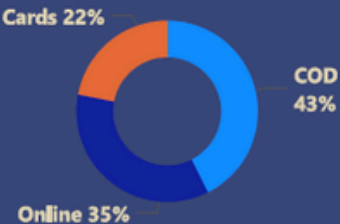
Profit by Segment



22K

Sum of Quantity

Sales by Payment Mode

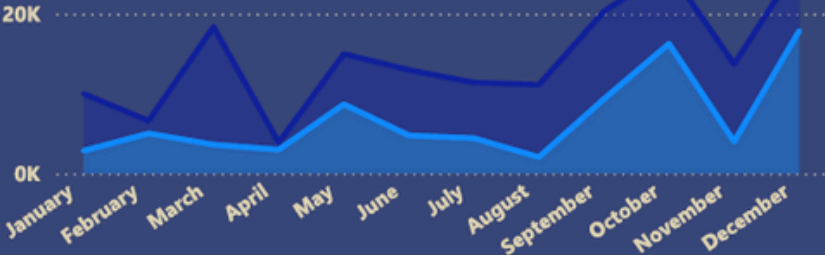


4

Average Ship Days

Monthly Profit by YoY

Year ● 2019 ● 2020



Sales by Ship Mode

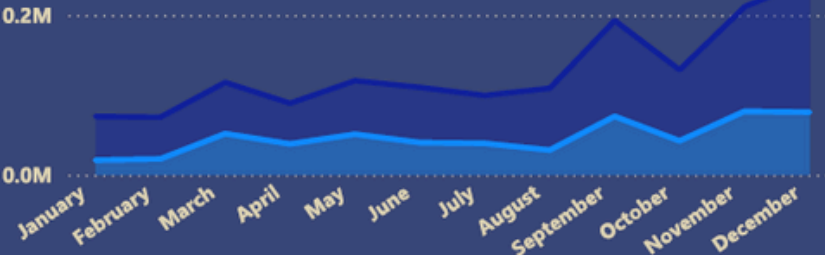


Sales by Sub-Category



Monthly Sales by YoY

Year ● 2019 ● 2020



Sales by Category

