

127.41M

Total Revenue (\$)

39.04K

Avg Revenue (\$)

3264

Total Transactions

4

Products

17

SalesRep

Rank

Store 1

Store 2

Store 3

Store 4

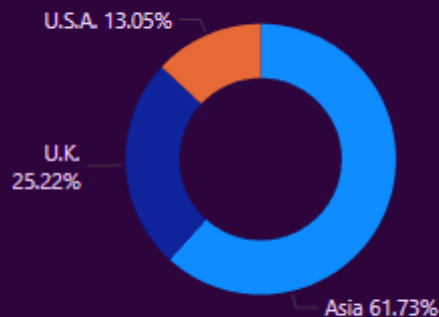
Store 5

Years

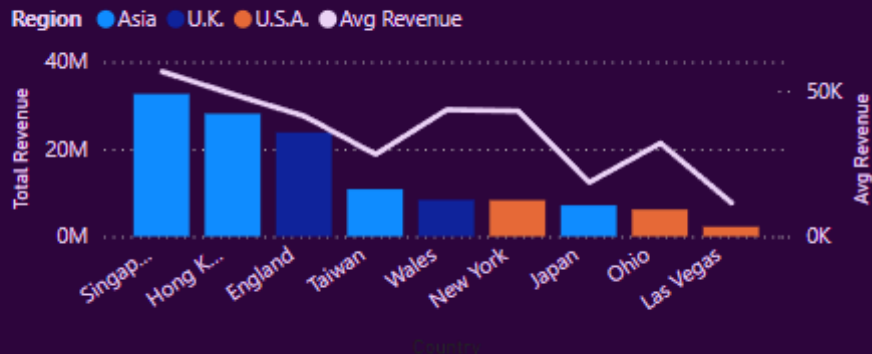
2019

2020

Total Revenue by Region



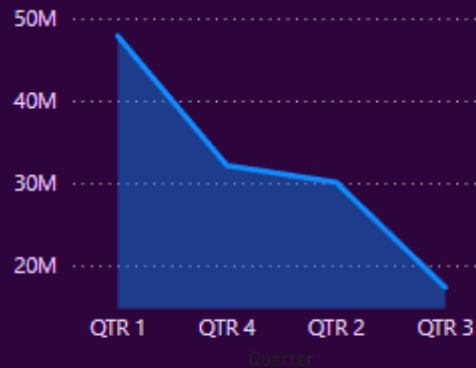
Total Revenue and Avg Revenue by Country and Region



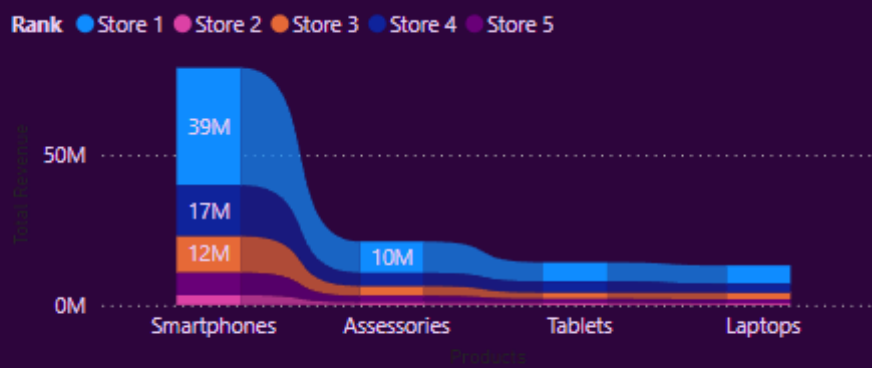
Total Revenue by Store



Total Revenue by Quarter



Total Revenue by Products and Rank



Sales Reps	Avg Revenue	Total Revenue	Total Transactions
Aaron C.	11,267.35	21,63,330.71	3264
Andrew T.	1,08,961.91	2,09,20,686.97	3264
Bryan K.	43,089.52	82,73,187.89	3264
Claire P.	36,098.68	69,30,946.28	3264
Dennis C.	45,049.42	86,49,488.06	3264
Edson L.	17,985.94	34,53,300.71	3264
Emma J.	11,463.49	22,00,990.77	3264
George C.	32,020.01	61,47,842.04	3264
Jansen B.	71,582.15	1,37,43,773.06	3264
Jason W.	43,301.96	83,13,976.45	3264
Louis N.	99,003.18	1,90,08,610.84	3264
Michelle L.	17,628.91	33,84,749.78	3264
Total	39,036.17	12,74,14,058.93	3264