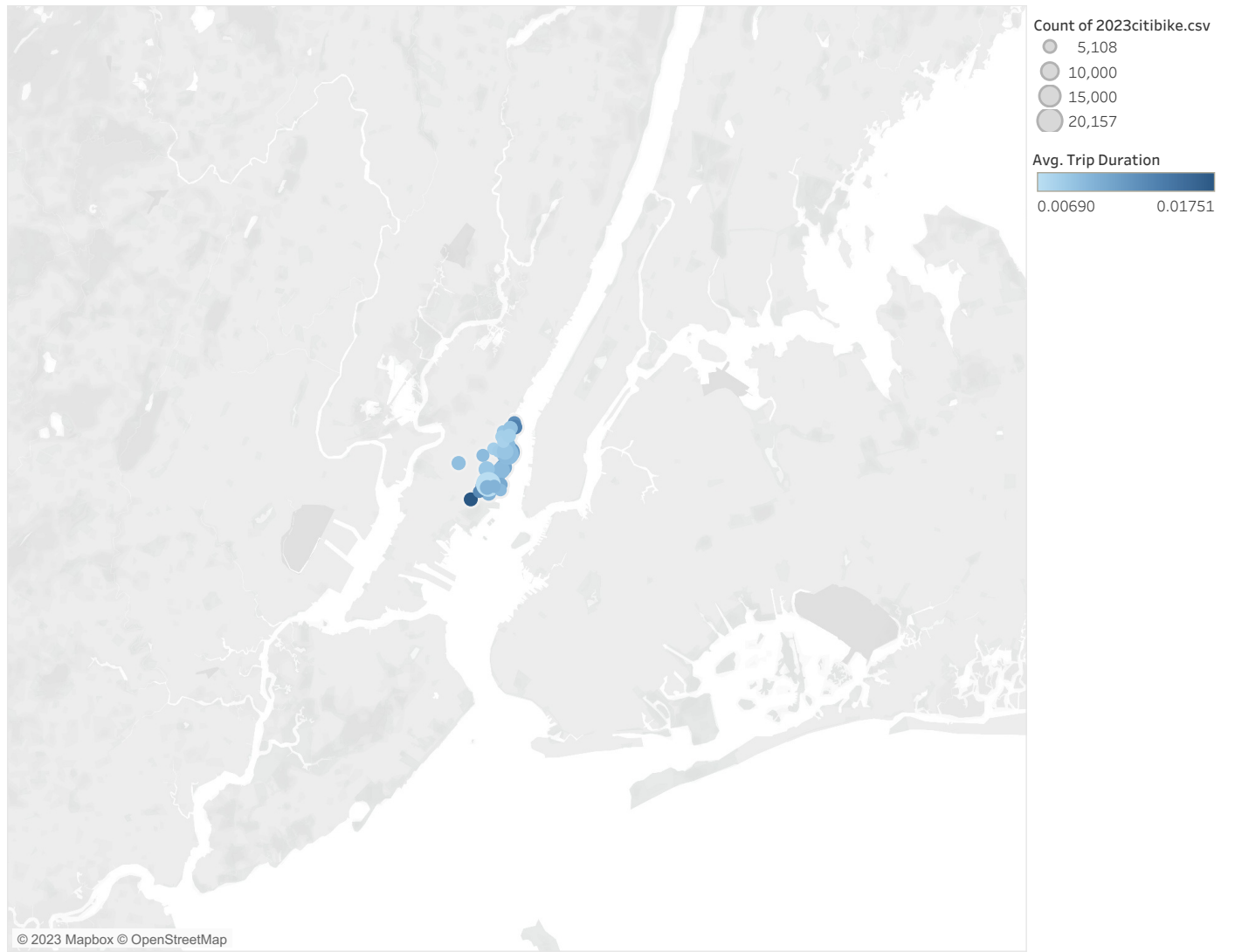


Most Popular Start Stations

The most popular start Stations are located near Hoboken Station: Hoboken Terminal - Hudson St & Hudson Pl and South Waterfront Walkway - Sinatra Dr & 1 St. Both stations got over 13,000 trips.	Rush hours for Start Stations. The rush hours for the start stations are 5 pm to 7 pm with over 40,000 trips.
---	---

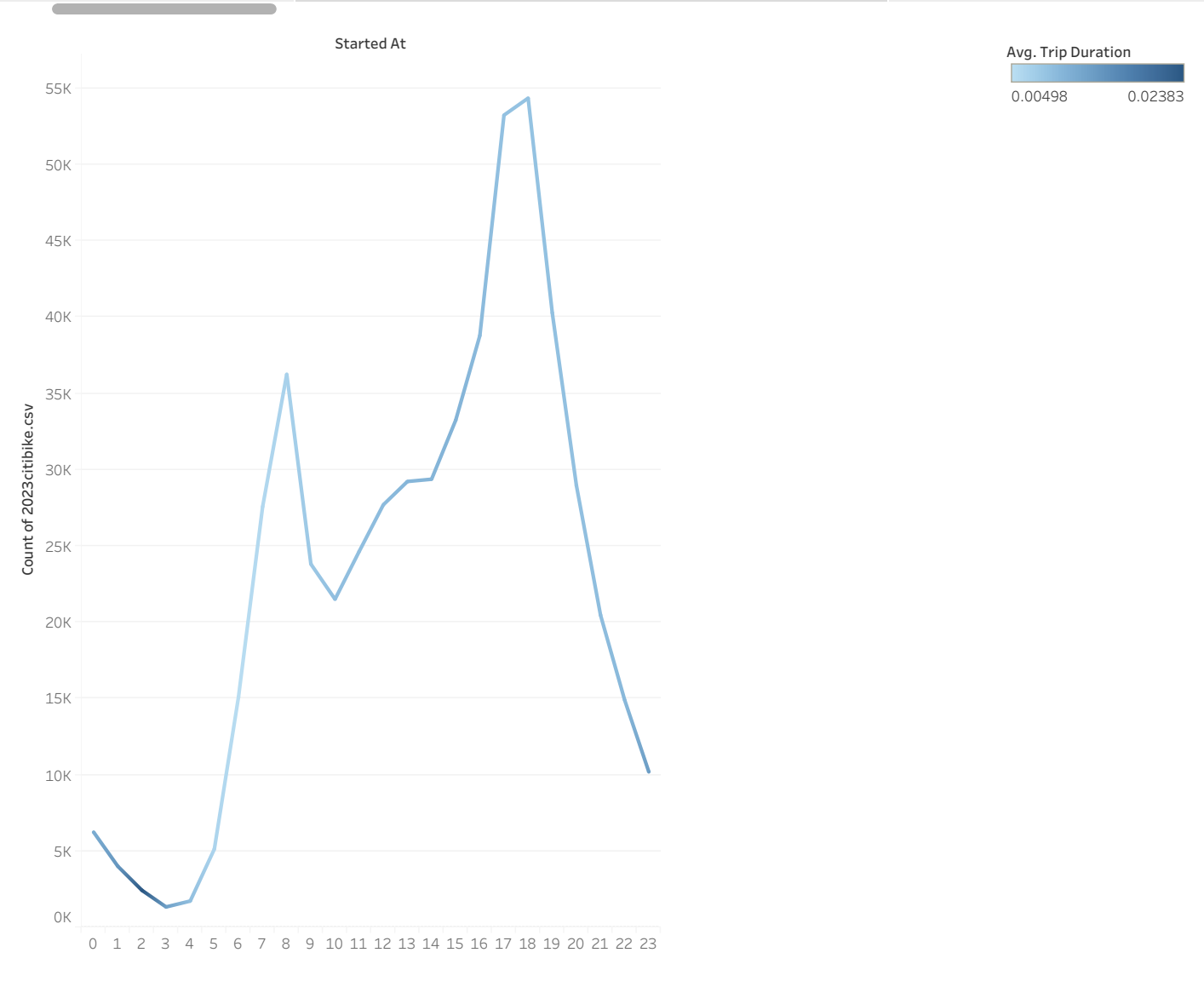


Most Popular Start Stations

The most popular start Stations are located near Hoboken Station: Hoboken Terminal - Hudson St & Hudson Pl and South Waterfront Walkway - Sinatra Dr ..

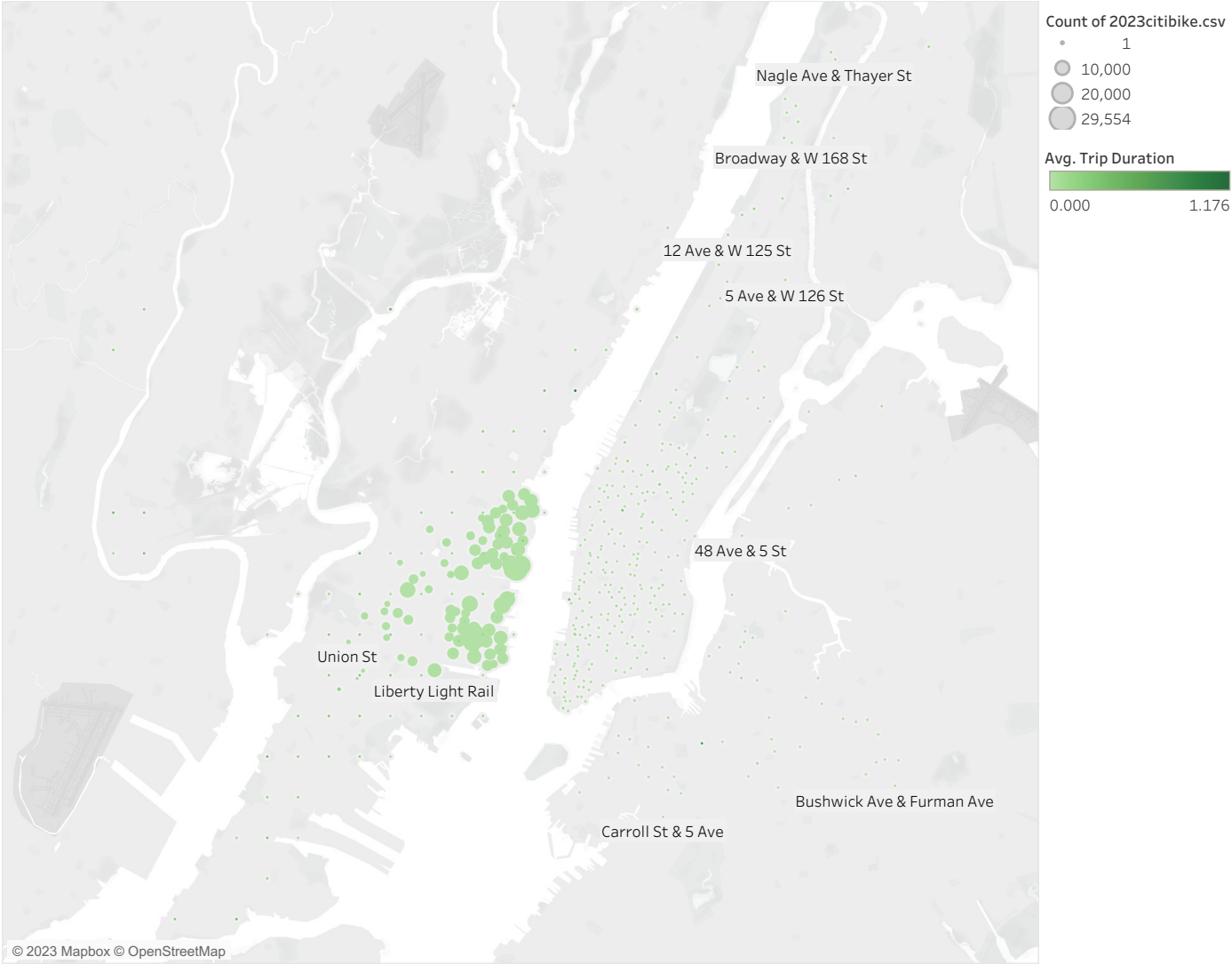
Rush hours for Start Stations. The rush hours for the start stations are 5 pm to 7 pm with over 40,000 trips.

The most popular end Stations are again located near Hoboken Station: Hoboken Terminal - Hudson St & Hudson Pl and South Waterfront Walkway - Sinatra Dr & 1 St. Bo..



Most Popular Start Stations

Rush hours for Start Stations. The rush hours for the start stations are 5 pm to 7 pm with over 40,000 trips.	The most popular end Stations are again located near Hoboken Station: Hoboken Terminal - Hudson St & Hudson Pl and South Waterfront Walkway - Sinatra Dr & 1 St. Both stations got over 19,000 trips. Grove St Path has over 29,000 trips.	Rush hours for Start Stations. The rush hours for the start stations are 5 pm to 7 pm with over 50,000 trips.
---	--	---



Most Popular Start Stations

The most popular end Stations are again located near Hoboken Station: Hoboken Terminal - Hudson St & Hudson Pl and South Waterfront Walkway - Sinatra Dr ..

Rush hours for Start Stations. The rush hours for the start stations are 5 pm to 7 pm with over 50,000 trips.

It seems that in the Hoboken area the use of the bike is popular. And comparing start to end number of trips, we can deduce that people in this area take the bike more often ..



Most Popular Start Stations

Rush hours for Start Stations. The rush hours for the start stations are 5 pm to 7 pm with over 50,000 trips.	It seems that in the Hoboken area the use of the bike is popular. And comparing start to end number of trips, we can deduce that people in this area take the bike more often to return to this area than to go to other areas of the city. Probably this is due to the fact that this area has more housing facilities, so people go to work a..	Average Duration Trips of Start Stations. The most popular rides for the Start stations are shorter trips probably to areas nearby within the Hoboken area.
---	---	---

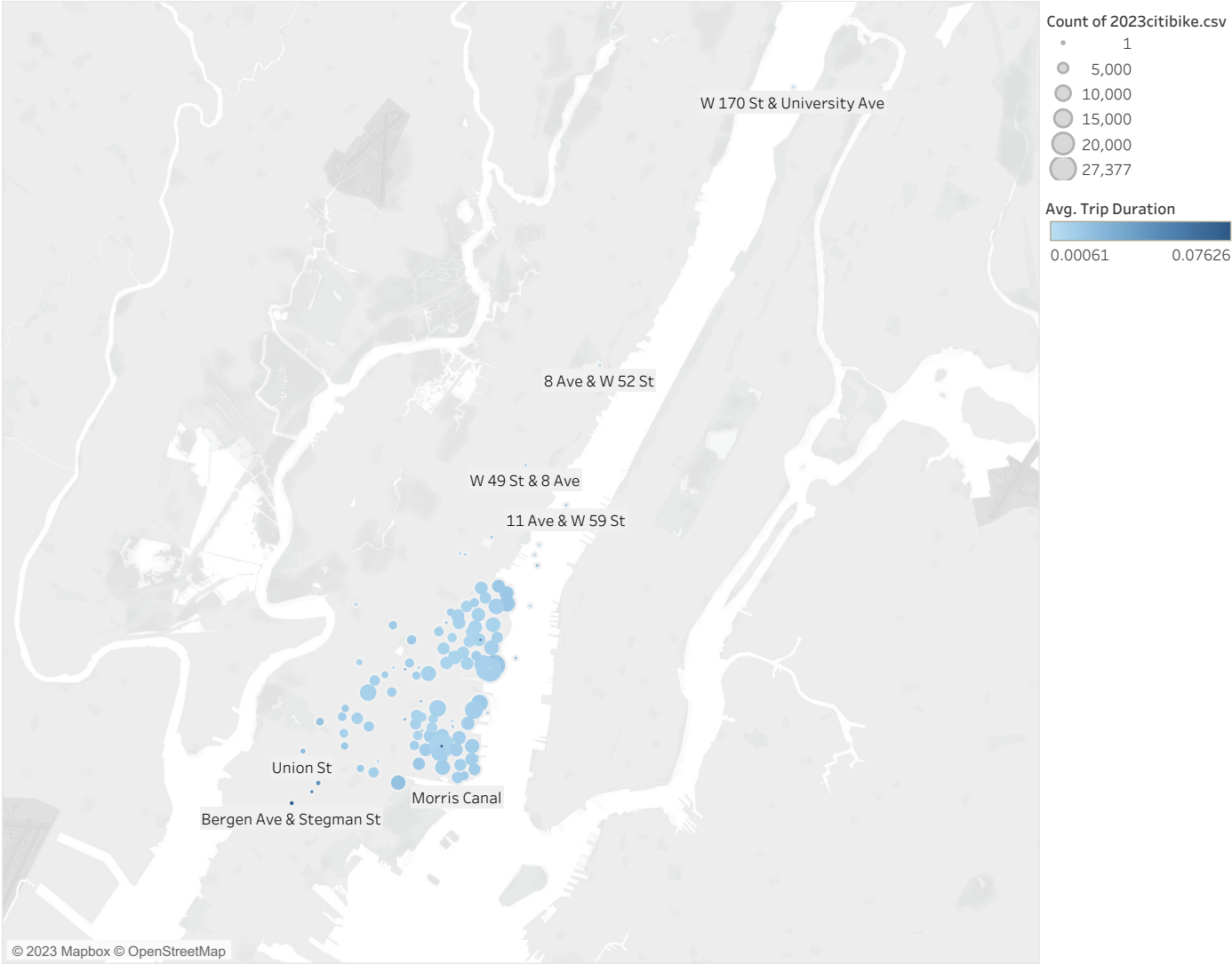


Most Popular Start Stations

It seems that in the Hoboken area the use of the bike is popular. And comparing start to end number of trips, we can deduce that people in this area take the b...

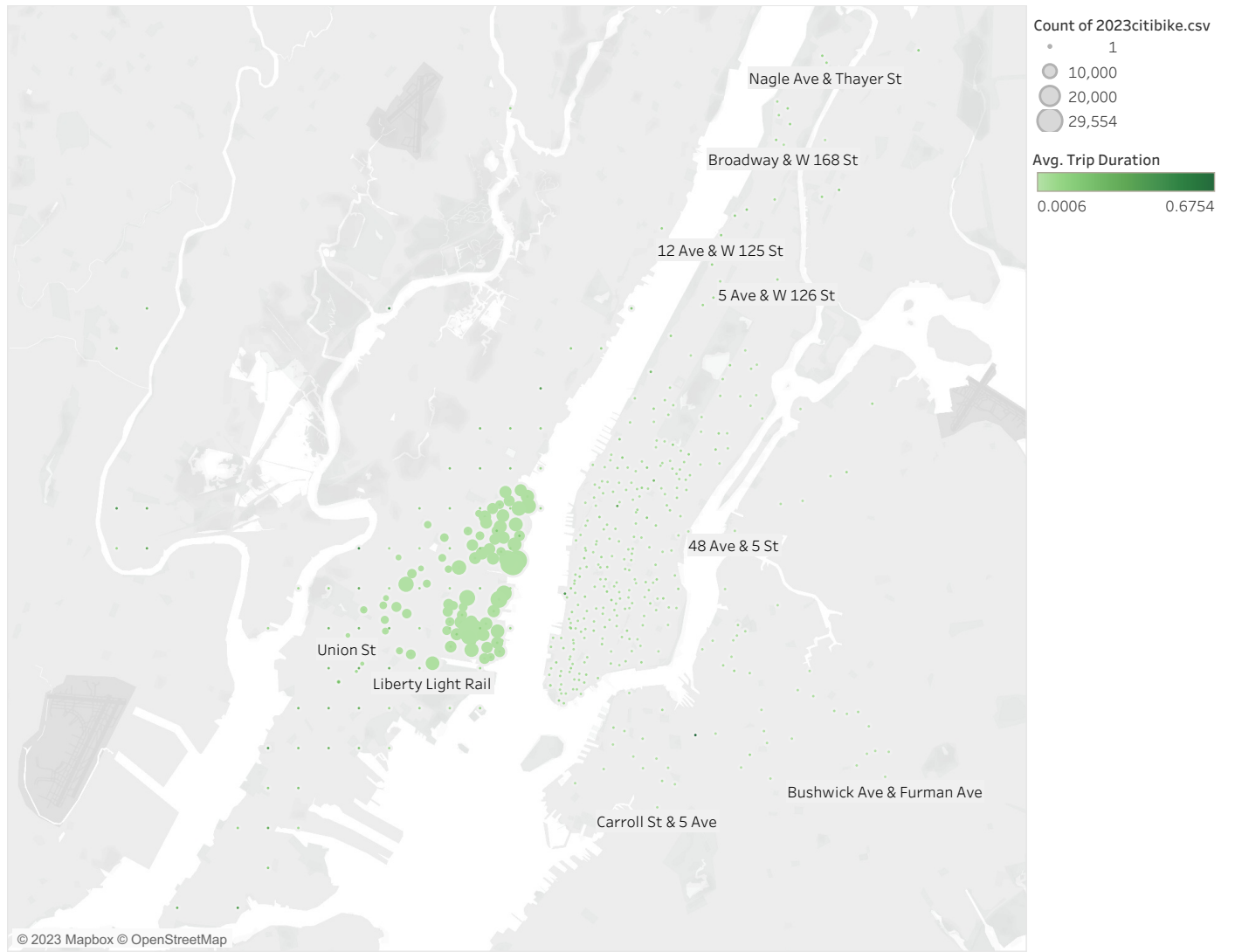
Average Duration Trips of Start Stations. The most popular rides for the Start stations are shorter trips probably to areas nearby within the Hoboken area.

Average Duration Trips of End Stations. The most popular rides for the End stations are longer trips probably coming from other areas in the city where the offices area loca...



Most Popular Start Stations

Average Duration Trips of Start Stations. The most popular rides for the Start stations are shorter trips probably to areas nearby within the Hoboken area.	Average Duration Trips of End Stations. The most popular rides for the End stations are longer trips probably coming from other areas in the city where the offices area located to return home within the Hoboken area.	Trips per Year. Here is a summary of the number of trips for every day for the year 2023.
---	--	---

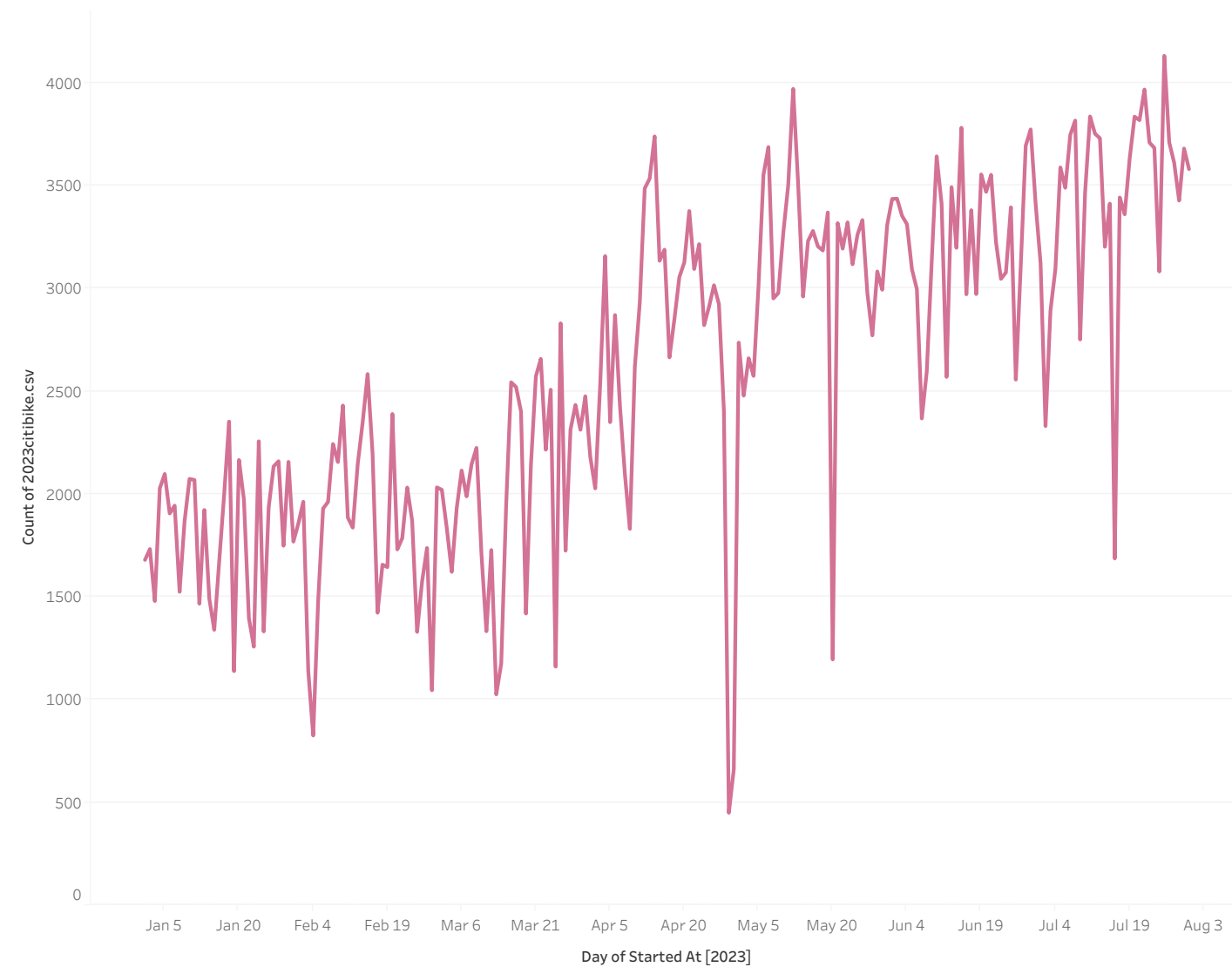


Most Popular Start Stations

Average Duration Trips of End Stations. The most popular rides for the End stations are longer trips probably coming from other areas in the city where the of..

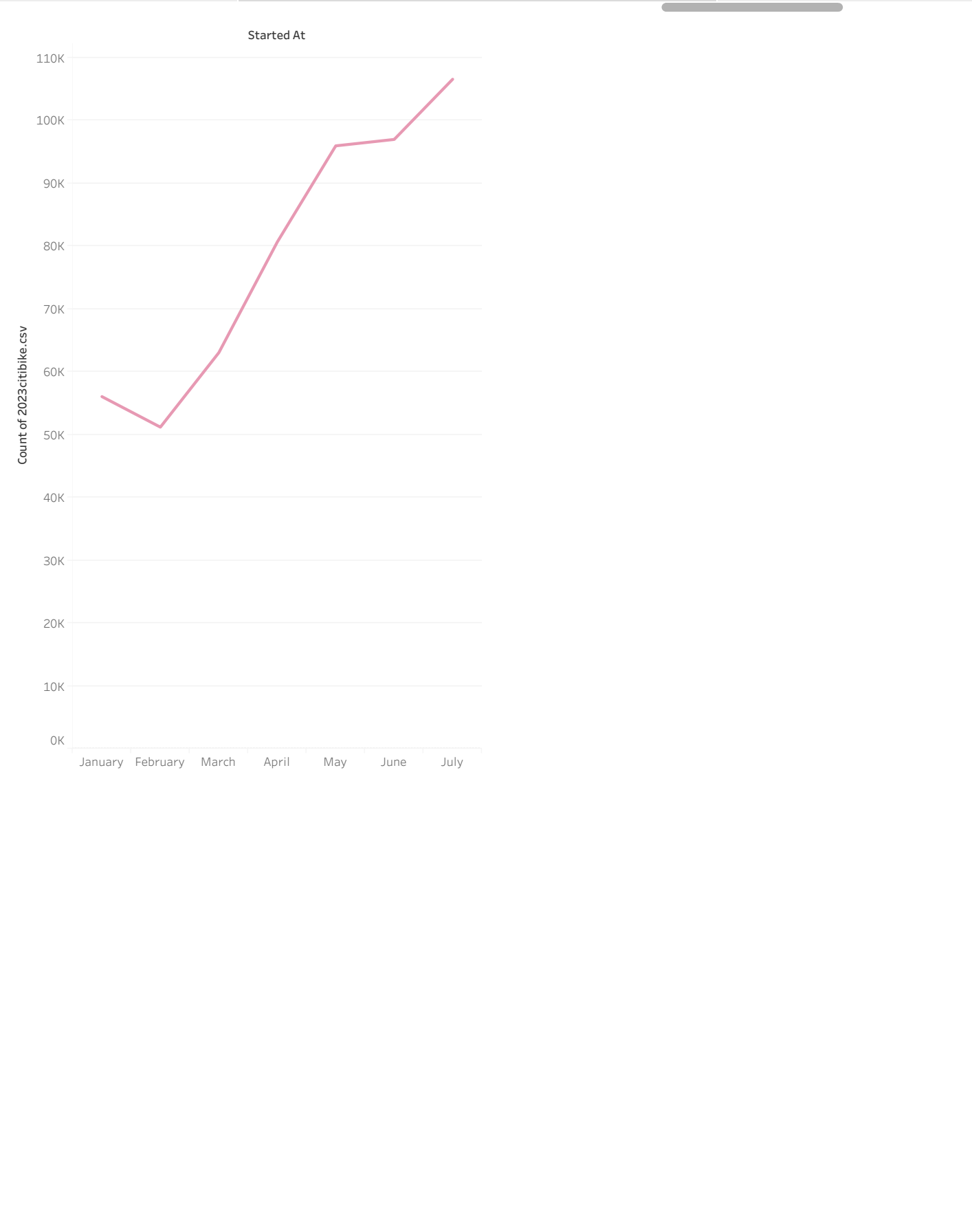
Trips per Year. Here is a summary of the number of trips for every day for the year 2023.

Trips per Month. Summer months are the most populare to use the bike. February is the month where the bike is used the least. Probably due to the weather (snow, cold, e..



Most Popular Start Stations

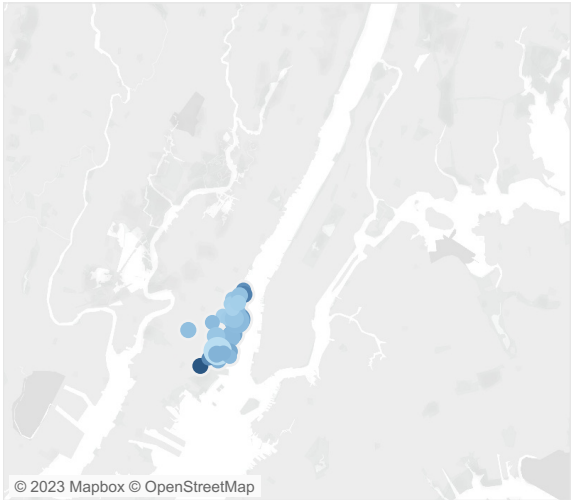
Trips per Year. Here is a summary of the number of trips for every day for the year 2023.	Trips per Month. Summer months are the most populare to use the bike. February is the month where the bike is used the least. Probably due to the weather (snow, cold, etc.) of this particular month.	Summary of Start Station Trips.
---	--	---------------------------------



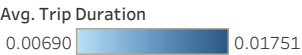

Most Popular Start Stations

Trips per Month. Summer months are the most populare to use the bike. February is the month where the bike is used the least. Probably due to the weather (sno..	Summary of Start Station Trips.	Summary of End Station Trips
--	---------------------------------	------------------------------

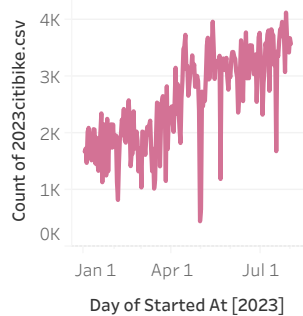
Most Popular Start Stations 2023



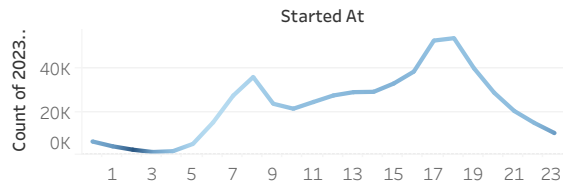
Count of 2023citibike.csv



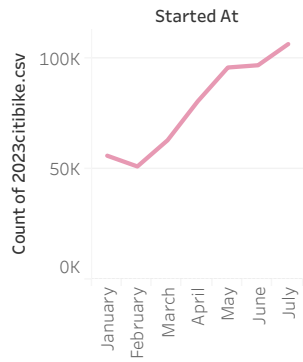
Rides per Year



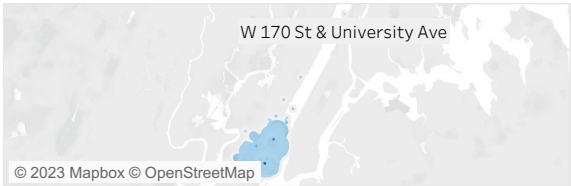
Rush hours Start Station (trip started at)



Rides per month



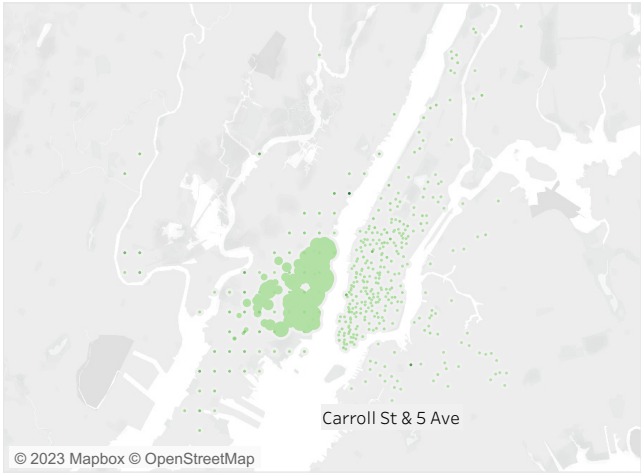
Average Trip Duration



Most Popular Start Stations

T r i p	Summary of Start Station Trips.	Summary of End Station Trips
------------------	---------------------------------	------------------------------

Most Popular End Stations 2023



Average per End Station

