




# LIGHTNING

RIDE ON FLOOR SCRAPER



"Fast, Powerful and easy to maneuver"

# Powerful and Unique Features

When hand tools, walk behinds and manual labor isn't getting the project done the Lightning is the tool of choice by professional surface prep contractors nationwide. The Lightning is designed to quickly take up a wide variety of coatings and floor coverings including, waterproofing membranes, Carpet, VCT, Ceramic Tile and Hardwood.

The Lightning is also the most compact ride-on floor scraper on the market. This makes it the ideal propane machine for doing removal in tight places such as homes or offices. The small footprint also allows you to also access smaller elevators and make turns that other Ride-On Scrapers cannot.

It is also the fastest Ride-On Scraper in its weight class (2085 lbs) with speeds reaching 330 feet per minute. This means that even the largest of removal jobs can be completed in a timely manner.

You will enjoy the lightnings simple, yet rugged design. It is overbuilt to handle the most brutal of removal jobs without the costly breakdowns that you see with similar units on the market. Its simplicity makes maintenance easy and repairs straightforward.

## FAST SPEEDS


With speeds of up to 330 Feet per minute you can remove several thousands of feet of flooring per hour.



## SINGLE JOYSTICK CONTROL

The Hydrostatic Joystick control allows you to smoothly steer the floor scraper while it is in motion. This is a vast improvement over the standard two handle skid steer style of control.

You are also able to slowly engage the wheels without any jerky motion which helps to avoid damaging walls and helps keep the blade engaged with the material being removed.

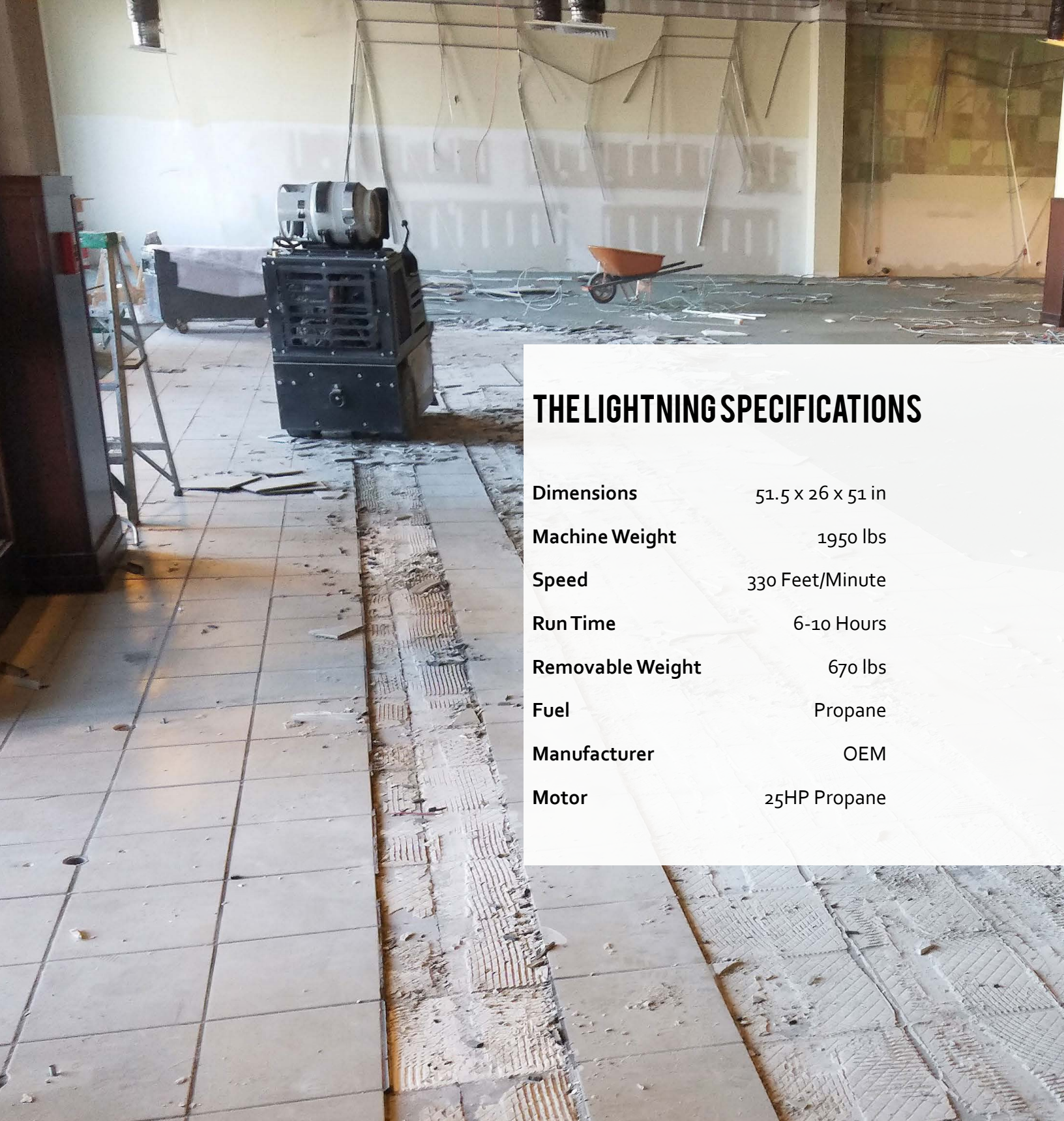


## FLOATING BLADE DESIGN

The floating blade design allows for the blade to stay in constant contact with the floor. It also allows you to lock the blade bar in place for difficult removal jobs.







## THE LIGHTNING SPECIFICATIONS

Dimensions	51.5 x 26 x 51 in
Machine Weight	1950 lbs
Speed	330 Feet/Minute
Run Time	6-10 Hours
Removable Weight	670 lbs
Fuel	Propane
Manufacturer	OEM
Motor	25HP Propane

**Specialty Equipment Rentals**

888-550-4740

[www.specialty.equipment](http://www.specialty.equipment)