

APPENDIX A

SOURCE CODE LISTING

This appendix describes the source code for implementation of the Physician-Patient Portal. The implementation includes registration and login for patients and physicians, searching for a specific physician from the database and making an appointment with the physician. This Appendix also lists the source code for implementing user interfaces and the functionality in the back end. For each section, there is a corresponding figure shown.

A.1 Physician-Patient Homepage



Figure A.1 Physician-Patient Homepage

```

<!DOCTYPE html>

<html xmlns="http://www.w3.org/1999/xhtml">

<head>

<title>Beauty and Health Hospital Home Page </title>

<style>

    p {

        TEXT-ALIGN: center;

    }

    form {

        text-align:center; float:left; position:relative;left:250px

    }

<!--div {text-align:center; float:left; position:relative;left:300px;} -->

</style>

</head>

<body bgcolor="pink">

<br />

<br />

<h2>

<p style="color:blue; padding:20px; ">Military General Hospital of Beijing </p>

</h2>

<form method="post" action="PatientPage.html">

<button type="submit" style="height: 100px; width: 350px">I am a patient</button>

```

```

</form>

<form method="post" action="doctorPage.html">

<button type="submit" style="height: 100px; width: 350px">I am a doctor</button>

</form>

<!--

<p style="color:yellow;">Beautiful smile  Good service</p>

<p style="font-size: 20pt; color: deepskyblue;text-align:center"> Happy working
everyday.

</p>

<div style="text-align:center;">

</p>


<p> hospital registration system </p>

<br />

</div-->

<div>

<p>



</p>

</div>

</body>

</html>

```

A.2 Doctor's User Interface

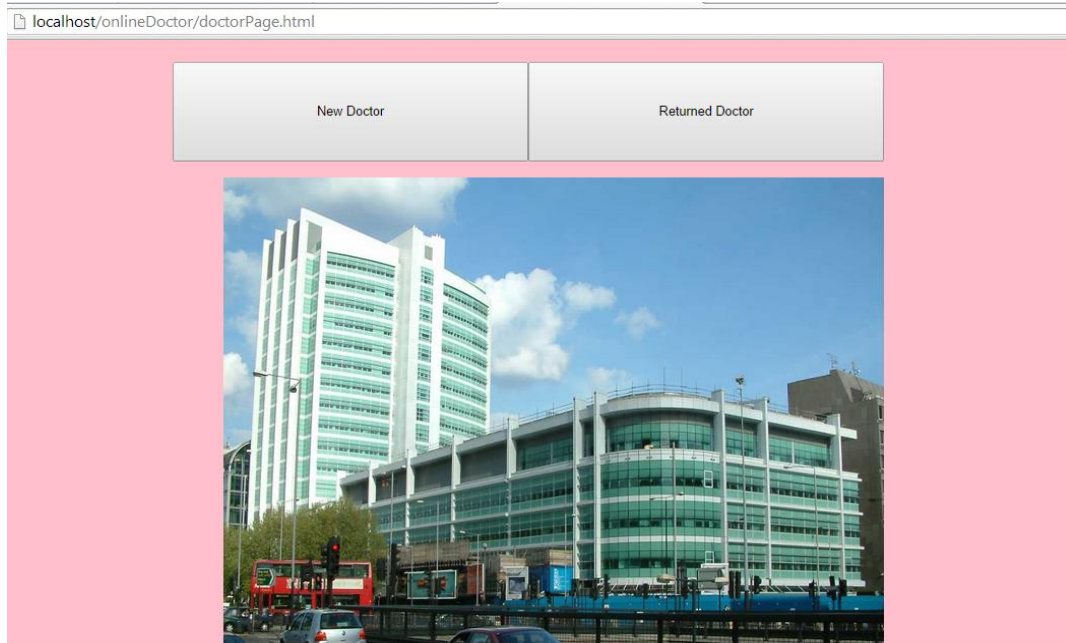


Figure A.2 Doctor's User Interface

```
<!DOCTYPE html>

<html xmlns="http://www.w3.org/1999/xhtml">

<head>

<title>Doctor Home Page </title>

<style>

    p {

        TEXT-ALIGN: center;

    }

    form {

        text-align:center; float:left; position:relative;left:250px

    }
```

```

<!--div {text-align:center; float:left; position:relative;left:300px;} -->

</style>

</head>

<body bgcolor="pink">

<br />

<br />

<h2>

<p style="color:blue; padding:20px; ">Military General Hospital of Beijing </p>

</h2>

<form method="post" action="doctorRegister.html">

<button type="submit" style="height: 100px; width: 350px">New Doctor </button>

</form>

<form method="post" action="doctorReturn.html">

<button type="submit" style="height: 100px; width: 350px">Returned Doctor</button>

</form>

<div>

<p>



</p>

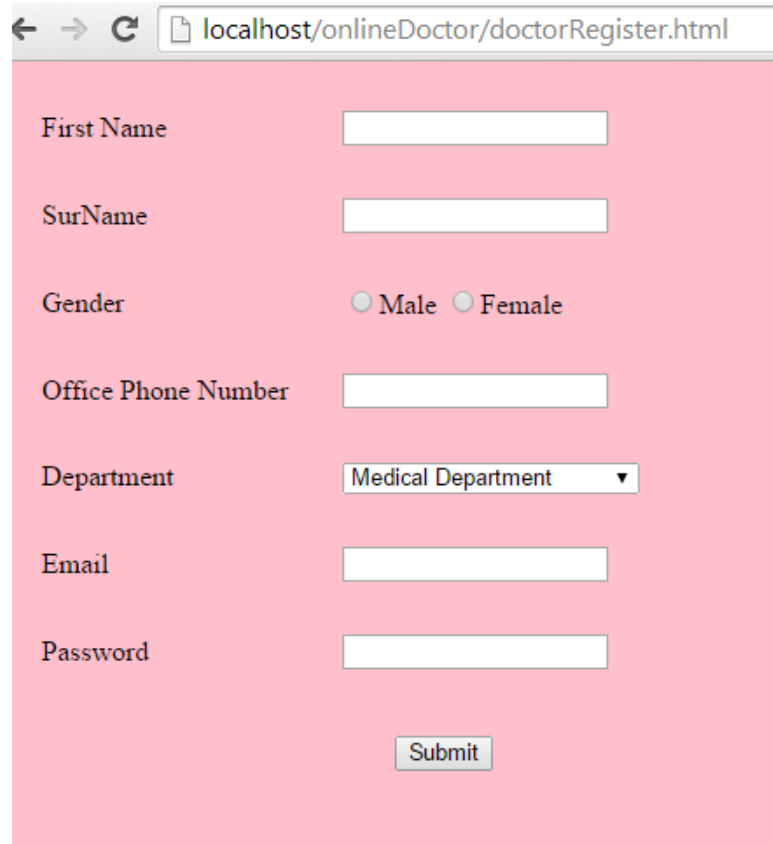
</div>

</body>

</html>

```

A.3 Doctor's Registration Interface



localhost/onlineDoctor/doctorRegister.html

First Name

SurName

Gender ☐ Male ☐ Female

Office Phone Number

Department

Email

Password

Figure A.3 Doctor's Registration Interface

```
<!DOCTYPE html>
```

```
<html lang="en" xmlns="http://www.w3.org/1999/xhtml">
```

```
<head>
```

```
<meta charset="utf-8" />
```

```
<title>Submit Page</title>
```

```
</head>
```

```
<body bgcolor="pink">
```

```
<form method="post" action="doctorRecord.php">
```

```

<table cellpadding="10" cellspacing="10">

    <tr>

        <td>First Name</td>

        <td><input type="text" name="FirstName" /></td>

    </tr>

    <tr>

        <td>SurName</td>

        <td><input type="text" name="LastName" /></td>

    </tr>

    <tr>

        <td>Gender</td>

        <td>

            <input type="radio" name="Gender" value="male">Male

            <input type="radio" name="Gender" value="female">Female

        </td>

    </tr>

    <tr>

        <td>Office Phone Number </td>

        <td><input type="text" name="OfficePhone" /></td>

    </tr>

    <tr>

        <td>Department</td>

```

```

<td><select name ="Department">

<option value="Medical Department">Medical Department</option>

<option value="Surgical Department">Surgical Department</option>

<option value="Orthopedics Department">Orthopedics Department</option>

<option value="E.N.T.department">E.N.T.department</option>

</select>

</td>

</tr>

<tr>

<td>Email</td>

<td><input type="text" name="Email" /></td>

</tr>

<tr>

<td>Password</td>

<td><input type="password" name="Password" /></td>

</tr>

</table>

<br />

<span style="display:block; width:500px; text-align:center">

<input type="submit" name="Request" value="Submit" style="text-align:center;" />

</span>

</form>

```



```
</body>
```

```
</html>
```

A.4 Doctor Creates a Record in the Database

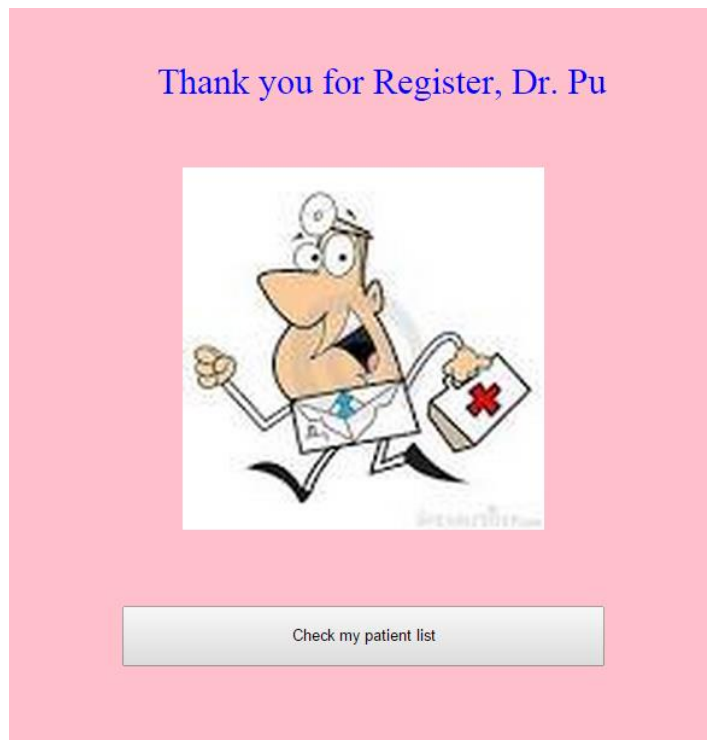


Figure A.4 Doctor Creates a Record in the Database

```
<html>
```

```
<head>
```

```
<style>
```

```
div{color:blue}
```

```
</style>
```

```
</head>
```

```
<body bgcolor="pink">
```


<div style="text-align:center; font-size:30px;">

<?php

\$host="localhost";

\$user="root";

\$pass="";

\$dbname="online_doctor";

\$var_FirstName = \$_POST['FirstName'];

\$var_LastName = \$_POST['LastName'];

\$var_Gender = \$_POST['Gender'];

\$var_OfficePhone = \$_POST['OfficePhone'];

\$var_Department = \$_POST['Department'];

\$var_Email = \$_POST['Email'];

\$var_Password = \$_POST['Password'];

\$con = mysql_connect(\$host,\$user,\$pass);

\$db=mysql_select_db(\$dbname,\$con);

\$query=null;

\$result=null;

\$query="INSERT INTO doctor(FirstName,

LastName,Gender,OfficePhone,Department,Email>Password)

VALUES('\$var_FirstName','\$var_LastName','\$var_Gender','\$var_OfficePhone','\$var_De
partment','\$var_Email','\$var_Password')";

```
$result=mysql_query($query);

echo " &nbsp;&nbsp;&nbsp;&nbsp;&nbsp;&nbsp;&nbsp;&nbsp;&nbsp;&nbsp;&nbsp;&nbsp;&nbsp;&nbsp;&nbsp;&nbsp;&nbsp;&nbsp;&nbsp;&nbsp;&nbsp;&nbsp;&nbsp;&nbsp;&nbsp;&nbsp;&nbsp;&nbsp;&nbsp;&nbsp;&nbsp;&nbsp;&nbsp;&nbsp;&nbsp;&nbsp;&nbsp;&nbsp;&nbsp;&nbsp;&nbsp;&nbsp;&nbsp;&nbsp;&nbsp;&nbsp;&nbsp;&nbsp;&nbsp;&nbsp;&nbsp;&nbsp;&nbsp;&nbsp;&nbsp;&nbsp;&nbsp;&nbsp;&nbsp;&nbsp;&nbsp;&nbsp;&nbsp;&nbsp;&nbsp;&nbsp;&nbsp;&nbsp;&nbsp;&nbsp;&nbsp;&nbsp;&nbsp;&nbsp;&nbsp;&nbsp;&nbsp;&nbsp;&nbsp;&nbsp;&nbsp;&nbsp;&nbsp;&nbsp;&nbsp;&nbsp;&nbsp;&nbsp;&nbsp;&nbsp;&nbsp;&nbsp;&nbsp;&nbsp;&nbsp;&nbsp;&nbsp;&nbsp;&nbsp;&nbsp;&nbsp;&nbsp;&nbsp;&nbsp;&nbsp;&nbsp;&nbsp;&nbsp;&nbsp;&nbsp;&nbsp;&nbsp;&nbsp;&nbsp;&nbsp;&nbsp;&nbsp;&nbsp;&nbsp;&nbsp;&nbsp;&~Thank you for Register, Dr. $var_LastName";

$FirstName= '$var_FirstName';

mysql_close();

?>

</div>

<br><br><br>

<div style="text-align:center;">

</div>

<br><br>

<div style="font-size:150%;color:black">

<center>

<form method="post" action="myPatientList.php">

<br>

<input type= "hidden" name= "doctorFirstName" value = "<?php echo $FirstName; ?>" />

<span style="display:block; width:800px; text-align:center">

<input type="submit" style="height:50px; width:400px;" name="Request" value="Check my patient list" style="text-align:center"; />

</span>

        </form>

</p>

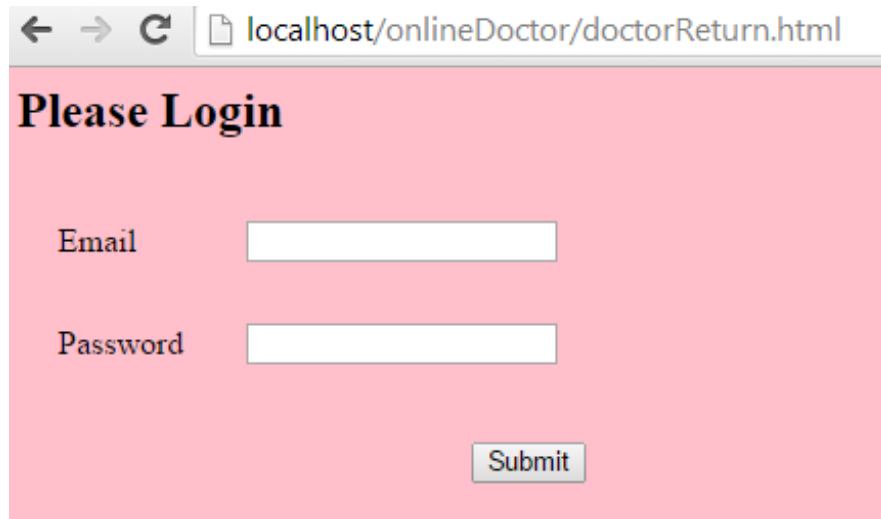
</center>

</div>
```

```
</body>
```

```
</html>
```

A.5 Login as Returned Doctor



The screenshot shows a web browser window with the address bar displaying 'localhost/onlineDoctor/doctorReturn.html'. The page has a pink background and is titled 'Please Login'. It features two input fields: 'Email' and 'Password', each with a corresponding text label to its left. Below the input fields is a 'Submit' button.

Figure A.5 Login as Returned Doctor

```
<!DOCTYPE>
```

```
<html lang="en" xmlns="http://www.w3.org/1999/xhtml">
```

```
<head>
```

```
<meta charset="utf-8" />
```

```
<title>Submit Page</title>
```

```
</head>
```

```
<body bgcolor="pink">
```

```
<h2>Please Login</h2>
```

```
<form method="post" action="returnedDoctor.php">
```

```
  <table cellpadding="10" cellspacing="10">
```

```

<tr>

        <td>Email</td>

        <td><input type="text" name="Email" /></td>

</tr>

<tr>

        <td>Password</td>

        <td><input type="password" name="password" /></td>

</tr>

</table>

<br />

<span style="display:block; width:500px; text-align:center">

<input type="submit" name="Request" value="Submit" style="text-align:center;" />

</span>

        </form>

</body>

</html>

```

A.6 Returned Doctor Logins Successfully

```

<html>

<head>

<style>

input

{

```

```

font-size:25px;

}

td

{

font-size:25px;

}

```

A.6 Returned Doctor Logins Successfully

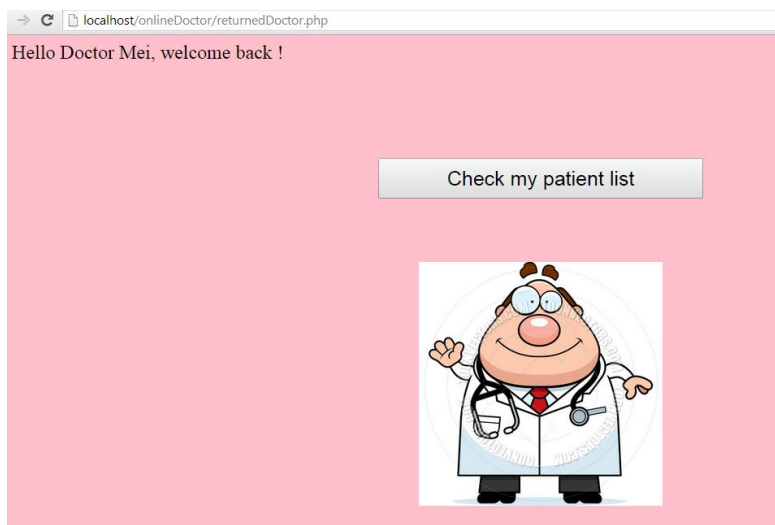


Figure A.6 Returned Doctor Logins Successfully

```

</style>

</head>

<body bgcolor="pink" style="font-size:150%">

<?php

    $host = "localhost";

    $user = "root";

```

```

$pass = "";

$dbname = "online_doctor";

$var_Email = $_POST['Email'];

$var_Password = $_POST['password'];

$connection = mysql_connect($host,$user,$pass);

if(!$connection) echo "Could not open connection to host!";

$db = mysql_select_db($dbname,$connection);

if(!$db) echo "Database selection failed!";

$query = null;

$result = null;

$query = "select * from doctor n where ((n.Email = '$var_Email')&&(n.Password
='$var_Password'))";

    $result = mysql_query($query);

    $num = mysql_numrows($result);

    if($num<1) {

        echo "<script>alert('sorry, you provided wrong information, please try again');
history.go(-1);</script>";

    }

    else {

        $i=0;

        echo "<table cellpadding=\"0\" cellspacing=\"10\">";

        while($i < $num) {

            $FirstName = mysql_result($result,$i, "FirstName");

```



```

</div>

</center>

</div>

</body>

</html>

```

A.7 Doctor Checks His/Her Patient List



Figure A.7 Doctor Checks His/Her Patient List

```

<html>

<head>

<style>

    input

    {

        font-size:20px;

    }

```

```

td

{
    font-size:20px;
}

h2

{
    color:Blue;
}

body { font-size: 20px;}

</style>

<body bgcolor="pink" style="font-size:150%">

<br><br><br>

<center>

<h2>MY Patient List</h2>

<br>

<br>

<?php

$var_doctorFN=$_POST['doctorFirstName'];

$host="localhost";

$user="root";

$pass="";

$dbname="online_doctor";

$con = mysql_connect($host,$user,$pass);

```

```

$db=mysql_select_db($dbname,$con);

$query=null;

$result=null;

$query="SELECT * FROM patient_doctor_appointment where
doctorFirstName='$var_doctorFN'";

$result=mysql_query($query);

while($row = mysql_fetch_array($result))
{
    echo $row['patientFirstName'];

    //$a= $row['FirstName'];

    echo " | ";

    echo $row['patientLastName'];

    //$b= $row['LastName'];

    echo " | ";

    echo $row['Date'];

    // $c= $row['Gender'];

    echo " | ";

    echo $row['Time'];

    echo " | ";

    echo "<br/>";

    echo "<br/>";

}

mysql_close();

```

```
?>

</center>

</body>

</html>
```

A.8 Patient User Interface

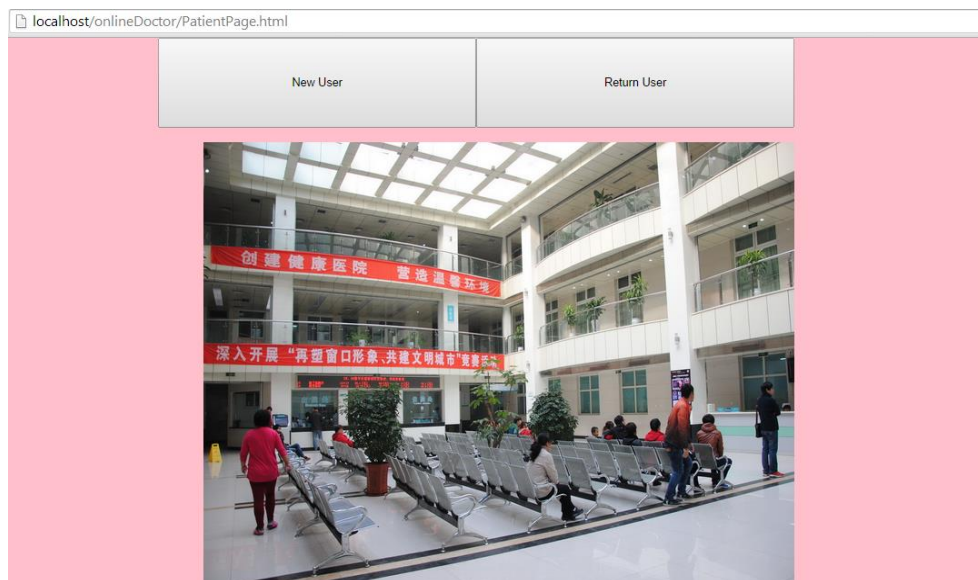


Figure A.8 Patient User Interface

```
<!DOCTYPE html>

<html xmlns="http://www.w3.org/1999/xhtml">

<head>

<title>Patient Home Page </title>

<style>

  p {

    TEXT-ALIGN: center;
```

```

    }

    form {

        text-align:center; float:left; position:relative;left:250px

    }

</style>

</head>

<body bgcolor="pink">

<br /><br />

<h2>

<p style="color:blue; padding:20px; ">Military General Hospital of Beijing </p>

</h2>

<form method="post" action="HTMLPage2Submit.html">

<button type="submit" style="height: 100px; width: 350px">New User </button>

</form>

<form method="post" action="returnUser.php">

<button type="submit" style="height: 100px; width: 350px">Return User </button>

</form>

<div>

<p>



</p>

</div>

</body>

```

</html>

A.9 Patient Registration Page

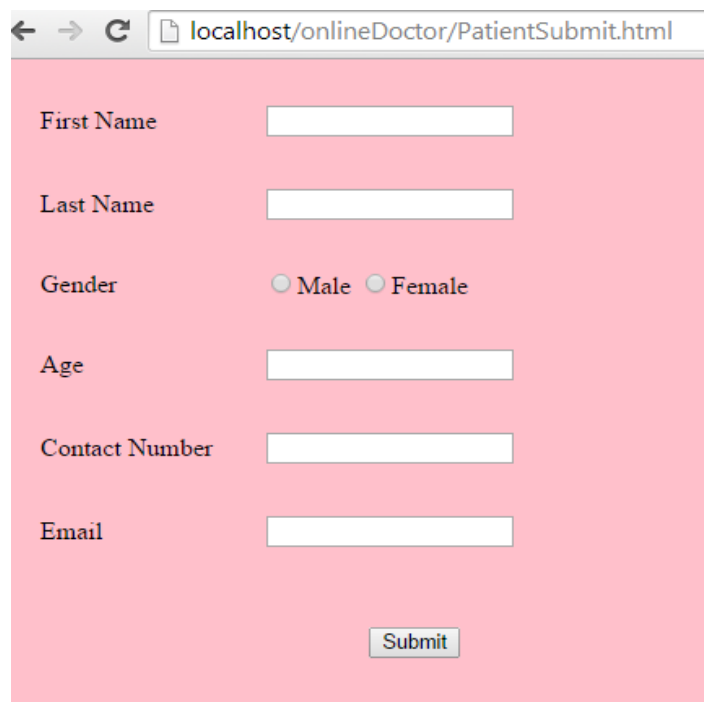
<!DOCTYPE html>

<html lang="en" xmlns="http://www.w3.org/1999/xhtml">

<head>

<meta charset="utf-8" />

<title>Submit Page</title>



The screenshot shows a web browser window with the address bar displaying 'localhost/onlineDoctor/PatientSubmit.html'. The page has a pink background and contains a registration form with the following fields and controls:

- First Name: Text input field
- Last Name: Text input field
- Gender: Radio buttons for 'Male' and 'Female'
- Age: Text input field
- Contact Number: Text input field
- Email: Text input field
- Submit: A button at the bottom right of the form

Figure A.9 Patient Registration Page

</head>

<body bgcolor="pink">

```

<form method="post" action="PatientRecord.php">

    <table cellpadding="10" cellspacing="10">

        <tr>

            <td>First Name</td>

            <td><input type="text" name="FirstName" /></td>

        </tr>

        <tr>

            <td>SurName</td>

            <td><input type="text" name="LastName" /></td>

        </tr>

        <tr>

            <td>Gender</td>

            <td>

                <input type="radio" name="Gender" value="male">Male

                <input type="radio" name="Gender" value="female">Female

            </td>

        </tr>

        <tr>

            <td>Age</td>

            <td><input type="text" name="Age" /></td>

        </tr>

        <tr>

            <td>Contact Number</td>

```

```

        <td><input type="text" name="ContactNumber" /></td>

</tr>

<tr>

        <td>Email</td>

        <td><input type="text" name="Email" /></td>

</tr>

<tr>

        <td>Department</td>

        <td><select name ="Department">

                <option value="Medical Department">Medical Department</option>

                <option value="Surgical Department">Surgical Department</option>

                <option value="Orthopedics Department">Orthopedics Department</option>

                <option value="E.N.T.department">E.N.T.department</option>

        </select>

        </td>

</tr>

</table>

<br />

<span style="display:block; width:500px; text-align:center">

<input type="submit" name="Request" value="Submit" style="text-align:center;" />

</span>

</form>

</body>

```



```
</html>
```

A.10 Patient Creates a Record and Searches for Doctors

```
<html>
```

```
<head>
```

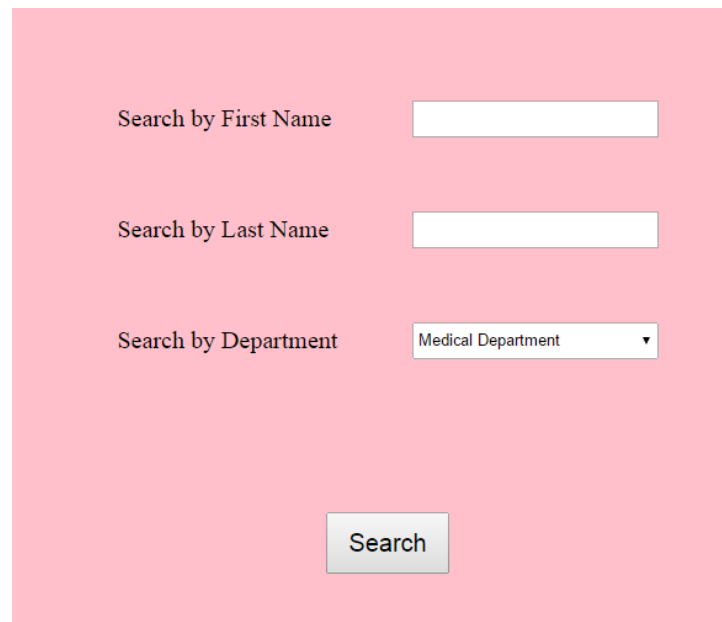
```
<style>
```

```
input
```

```
{
```

```
font-size:20px;
```

```
}
```



Search by First Name

Search by Last Name

Search by Department

Figure A.10 Patient Creates a Record and Searches for Doctors

```
td
```

```
{
```

```
font-size:20px;
```

```

    }

</style>

<body bgcolor="pink" style="font-size:150% ">

<?php

$host="localhost";

$user="root";

$pass="";

$dbname="online_doctor";


$var_FirstName = $_POST['FirstName'];

$var_LastName = $_POST['LastName'];

$var_Gender = $_POST['Gender'];

$var_Age = $_POST['Age'];

$var_ContactNumber = $_POST['ContactNumber'];

$var_Email = $_POST['Email'];

$var_Department = $_POST['Department'];

$var_patientFirstName = $_POST['FirstName'];

$var_patientLastName = $_POST['LastName'];


$con = mysql_connect($host,$user,$pass);

$db=mysql_select_db($dbname,$con);

$query=null;

$result=null;

```

```

$query="INSERT INTO patient(FirstName,
LastName,Gender,Age,ContactNumber,Email,Department)
VALUES('$var_FirstName','$var_LastName','$var_Gender','$var_Age','$var_ContactNu
mber','$var_Email','$var_Department')";
$result=mysql_query($query);

echo "registered successfully";
mysql_close();

?>

<br><br><br>

<center>

<div style="font-size:150%;color:black">

    <form method="post" action="testPatientSearchdoctor.php">

        <input type= "hidden" name= "patientFirstName" value = "<?php echo
$var_patientFirstName; ?>"/>

        <input type= "hidden" name= "patientLastName" value = "<?php echo
$var_patientLastName; ?>"/>

        <table cellpadding="20" cellspacing="20">

            <td>Search by First Name</td>

            <td><input style="height:30px; width:200px;" type="text" name="FirstName"
/></td>

        </tr>

    </tr>

```

```

        <td>Search by Last Name</td>

        <td><input style="height:30px; width:200px;" type="text"
name="LastName" /></td>

</tr>

<tr>

        <td>Search by Department</td>

<td>

        <select style="height:30px; width:200px;" name ="Department">

<option value="Medical Department">Medical Department </option>

<option value="Surgical Department">Surgical Department </option>

<option value="Orthopaedics Department">Orthopaedics Department </option>

<option value="E.N.T.department">E.N.T.department </option>

</select>

</td>

</tr>

</table>

<br><br>

<span style="display:block; width:500px; text-align:center">

<input type="submit" style="height:50px; width:100px;" name="Request"
value="Search" style="text-align:center"; />

</span>

</form>

</div>

```

</center>

</body>

</html>

A.11 Returned Patient Login

<!DOCTYPE html>

<html>

<head>

<meta http-equiv="Content-Type" content="text/html; charset=ISO-8859-1">

<title>Please login : </title>

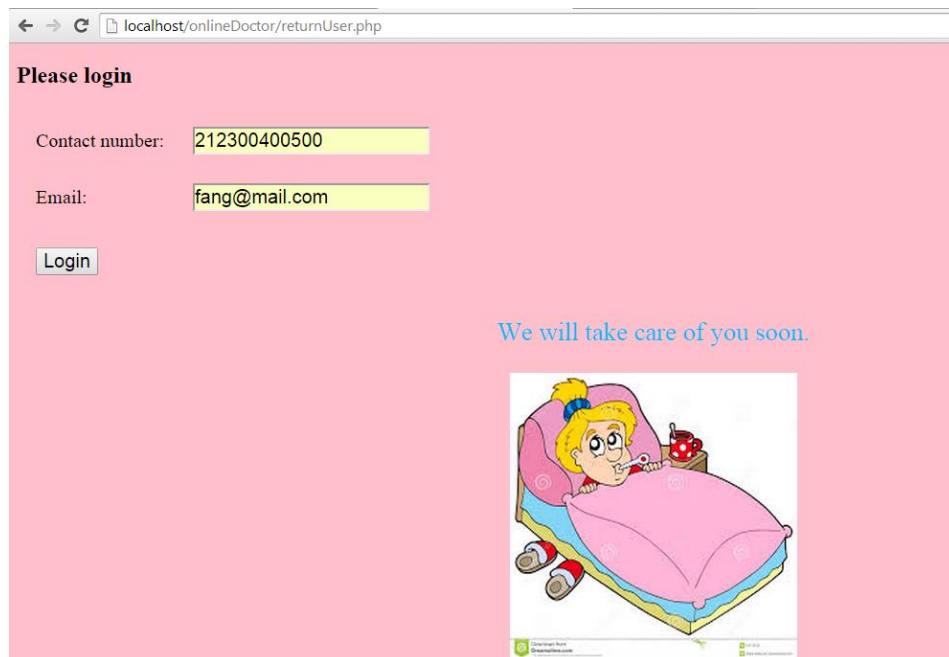


Figure A.11 Returned Patient Login

<style>

td{

```

font-size:20px;

}

input{

font-size:20px;

}

</style>

</head>

<body bgcolor="pink">

<h2> Please login </h2>

<form method="post" action="returnPatientLogin.php">

    <table cellspacing="10" cellpadding="10">

        <tr>

            <td>Contact number: </td>

            <td><input type="text" name="ContactNumber" /></td>

        </tr>

        <tr>

            <td>Email: </td>

            <td><input type="text" name="Email" /></td>

        </tr>

    </table>

    <br>

    <span style="margin-left:20px"></span><input type="submit" name="Request"

value="Login" />

```

```

</form>

<br>

<p style="font-size: 20pt; color: deepskyblue;text-align:center">We will take care of you
soon.

</p>

<p>

<div style="text-align:center;">

</p>

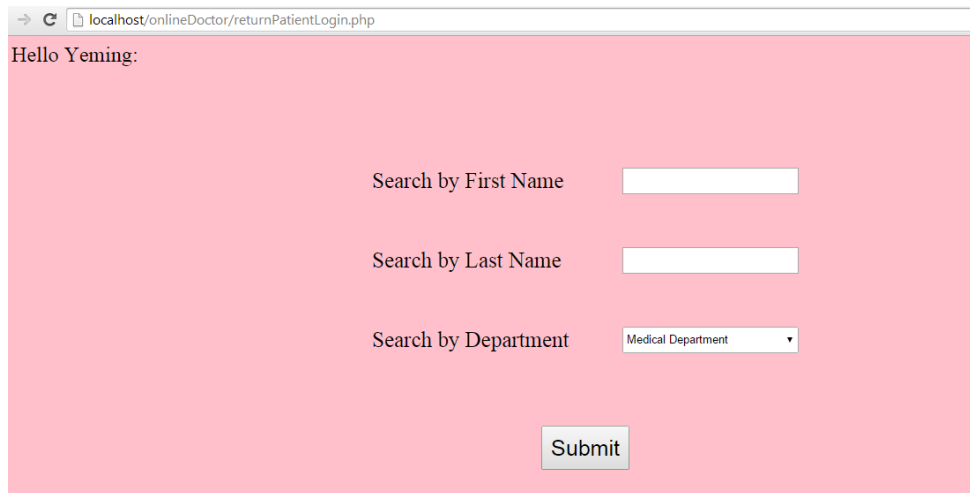
</div>

</body>

</html>

```

A.12 Returned User Login



→ localhost/onlineDoctor/returnPatientLogin.php

Hello Yeming:

Search by First Name

Search by Last Name

Search by Department

Submit

Figure A.12 Returned User Login

```

<html>

```

```
<head>
```

```
<style>
```

```
input
```

```
{
```

```
font-size:25px;
```

```
}
```

```
td
```

```
{
```

```
font-size:25px;
```

```
}
```

```
</style>
```

```
</head>
```

```
<body bgcolor="pink" style="font-size:150%">
```

```
<?php
```

```
    $host = "localhost";
```

```
    $user = "root";
```

```
    $pass = "";
```

```
    $dbname = "online_doctor";
```

```
    $var_ContactNumber = $_POST['ContactNumber'];
```

```
    $var_Email = $_POST['Email'];
```

```
    $connection = mysql_connect($host,$user,$pass);
```

```
    if(!$connection) echo "Could not open connection to host!";
```



```

$db = mysql_select_db($dbname,$connection);

if(!$db) echo "Database selection failed!";

$query = null;

$result = null;

$query = "select * from patient m where ((m.ContactNumber =
'$_var_ContactNumber')&&(m.Email = '$_var_Email'))";

$result = mysql_query($query);

$num = mysql_numrows($result);

    if($num<1) {

        echo "<script>alert('sorry, you provided wrong information, please try again');
history.go(-1);</script>";

    }

else {

    $i=0;

    echo "<table cellpadding=\"0\" cellspacing=\"10\">";

    while($i < $num) {

        $FirstName = mysql_result($result,$i, "FirstName");

        $LastName = mysql_result($result,$i, "LastName");

        echo "<tr>&nbsp;&nbsp;&nbsp;&nbsp;&nbsp;&nbsp;&nbsp;&nbsp;&nbsp;&nbsp;&Hello $FirstName: </tr>"; $i++;}

    echo "</table>";

```

```

        if($num = 0) echo "No results.";

        }

        mysql_close();

?>

<br><br>

<div style="font-size:150%;color:black">

<center>

<form method="post" action="testPatientSearhdoctor.php">

        <input type= "hidden" name= "patientFirstName" value = "<?php echo
$FirstName; ?>"/>

        <input type="hidden" name="patientLastName" value = "<?php echo
$LastName; ?>" />

        <table cellpadding="20" cellspacing="20">

                <td>Search by First Name</td>

                <td><input style="height:30px; width:200px;" type="text"
name="FirstName" /></td>

        </tr>

        <tr>

                <td>Search by Last Name</td>

                <td><input style="height:30px; width:200px;" type="text"
name="LastName" /></td>

```

```

</tr>

<tr>

<td>Search by Department</td>

<td>

<select style="height:30px; width:200px;" name ="Department">

<option value="Medical Department">Medical Department </option>

<option value="Surgical Department">Surgical Department </option>

<option value="Orthopaedics Department">Orthopaedics Department </option>

<option value="E.N.T.department">E.N.T.department </option>

</select>

</td>

</tr>

</table>

<br />

<span style="display:block; width:500px; text-align:center">

<input type="submit" style="height:50px; width:100px;" name="Request"

value="Submit" style="text-align:center"; />

</span>

</form>

</center>

</div>

</body>

</html>

```

A.13 Patient Searching for Doctors

```
<html>

<body bgcolor="pink" style="font-size:150% ">

<center>

<br><br><br>
```



Figure A.13 Patient Searching for Doctors

```
<?php

$host="localhost";

$user="root";

$pass="";

$var_FirstName = $_POST['FirstName'];

$var_LastName = $_POST['LastName'];

$var_Department= $_POST['Department'];

$var_patientFirstName = $_POST['patientFirstName'];

$var_patientLastName = $_POST['patientLastName'];
```

```

$con = mysql_connect($host,$user,$pass);

$db=mysql_select_db("online_doctor", $con);


$query=null;

$result=null;


$query = "SELECT * FROM doctor where FirstName='$var_FirstName' or
LastName='$var_LastName' and Department='$var_Department'" ;

$result = mysql_query($query);

while($row = mysql_fetch_array($result))
{
    $doctorID= $row['doctorID'];

    echo "<input type=radio name=doctor value=".$doctorID.">";


    echo $row['FirstName'];

    $a= $row['FirstName'];

    echo " | ";

    echo $row['LastName'];

    $b= $row['LastName'];

    echo " | ";

    echo $row['Gender'];

    $c= $row['Gender'];

```

```

echo " | ";

echo $row['OfficePhone'];

$d= $row['OfficePhone'];

echo " | ";

echo $row['Email'];

$e= $row['Email'];

echo " | ";

echo $row['Department'];

echo " ";

$f= $row['Department'];

echo "<br/>";

}

mysql_close($con);

?>

<form method="post" action="patientSubmit.php">

<input type= "hidden" name= "nameA" value = "<?php echo $a; ?>"/>

<input type= "hidden" name= "nameB" value = "<?php echo $b; ?>"/>

<input type= "hidden" name= "nameC" value = "<?php echo $c; ?>"/>

<input type= "hidden" name= "nameD" value = "<?php echo $d; ?>"/>

<input type= "hidden" name= "nameE" value = "<?php echo $e; ?>"/>

<input type= "hidden" name= "nameF" value = "<?php echo $f; ?>"/>

<input type= "hidden" name= "patientFN" value = "<?php echo
$var_patientFirstName;?>"/>

```

```

<input type= "hidden" name= "patientLN" value = "<?php echo
$var_patientLastName;?>"/>

<input type= "hidden" name= "patientContactNumber" value = "<?php echo
$var_ContactNumber; ?>"/>

<br><br><br>

<tr>

                <td>Date</td>

                <td><input type="Date" name="date" /></td>

        </tr>

        <tr>

                <td>Time</td>

                <td>

                        <select name ="Time">

                                <option value="08:00">08:00 </option>

                                <option value="09:00">09:00 </option>

                                <option value="10:00">10:00 </option>

                                <option value="11:00">11:00 </option>

                                <option value="12:00">12:00 </option>

                                <option value="13:00">13:00 </option>

                                <option value="14:00">14:00 </option>

                                <option value="15:00">15:00 </option>

                                <option value="16:00">16:00 </option>

                        </select>

                </td>

        </tr>

```

```

</td>

</tr>

    <br><br><br>

    <span style="display:block; width:500px; text-align:center">

<input type="submit" style="height:50px; width:100px;" name="Request"
value="Submit" style="text-align:center"; />

</span>

</center>

</body>

</html>

```

A.14 Patient Creates and Submits a Record as an Appointment

The appointment table is doctor_patient_appointment.

```

<html lang="en" xmlns="http://www.w3.org/1999/xhtml">

<head>

<meta charset="utf-8" />

<title>Submit Page</title>

    <style>

input

{

    font-size:20px;

}

```

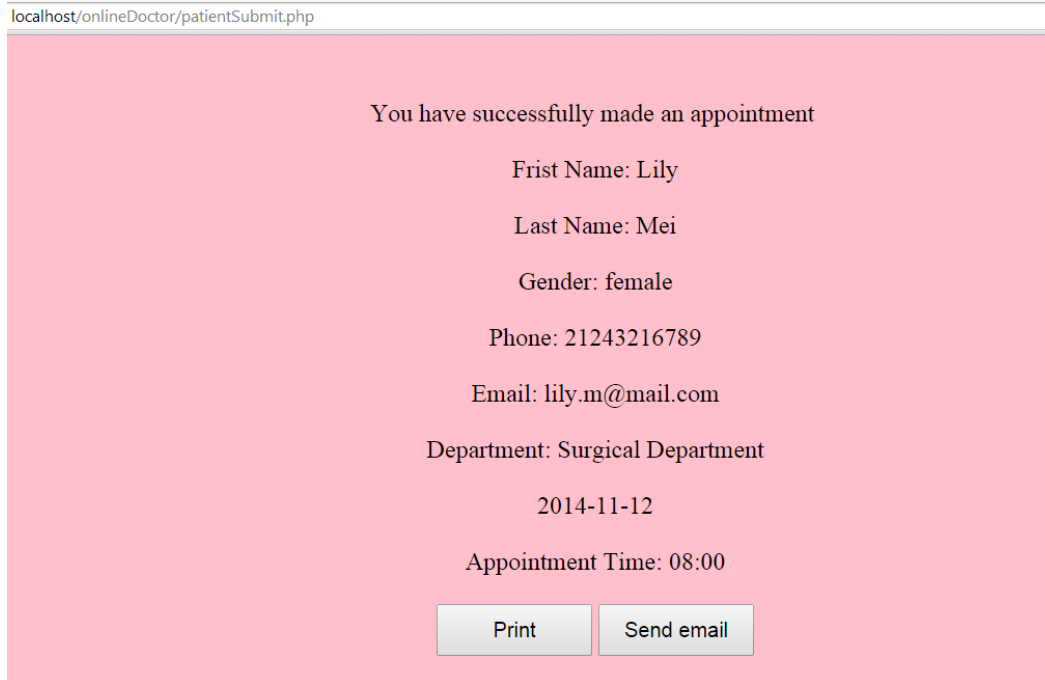



Figure A.14 Patient Creates and Submits a Record as an Appointment

```
</style>
```

```
</head>
```

```
<body bgcolor="pink">
```

```
<div style="font-size:150%;color:black">
```

```
<br/><br/>
```

```
<center>
```

```
<?php
```

```
$a = $_POST['nameA'];
```

```
$b = $_POST['nameB'];
```

```
$c = $_POST['nameC'];
```

```
$d = $_POST['nameD'];
```

```

$e = $_POST['nameE'];
$f = $_POST['nameF'];
$g = $_POST['patientFN'];
$h = $_POST['patientLN'];
$date=$_POST['date'];
$time=$_POST['Time'];
$host="localhost";
$user="root";
$pass="";
$dbname="online_doctor";

$con = mysql_connect($host,$user,$pass);
$db=mysql_select_db($dbname,$con);
$query=null;
$result=null;
$query="INSERT INTO
patient_doctor_appointment(patientFirstName,patientLastName,doctorFirstName,doctor
LastName,Date,Time) VALUES('$g','$h','$a','$b','$date','$time')";
$result=mysql_query($query);
echo "You have successfully made an appointment";
mysql_close();
?>
<br/><br/>

```

```

        <?php
echo "Frist Name: $a<br><br>";
echo "Last Name: $b<br><br>";
echo "Gender: $c<br><br>";
echo "Phone: $d<br><br>";
echo "Email: $e<br><br>";
echo "Department: $f<br><br>";
echo "$date<br><br>";
echo "Appointment Time: $time<br><br>";
?>

        <span style="display:block; width:600px; text-align:center">

<input type="submit" style="height:50px; width:150px;" name="Request" value="Print"
style="text-align:center"; />

                <style="display:block; width:600px; text-align:center">

<input type="submit" style="height:50px; width:150px;" name="Request" value="Send
email" style="text-align:center"; />

        </span>
</center>
</div>
</body>
</html>

```