

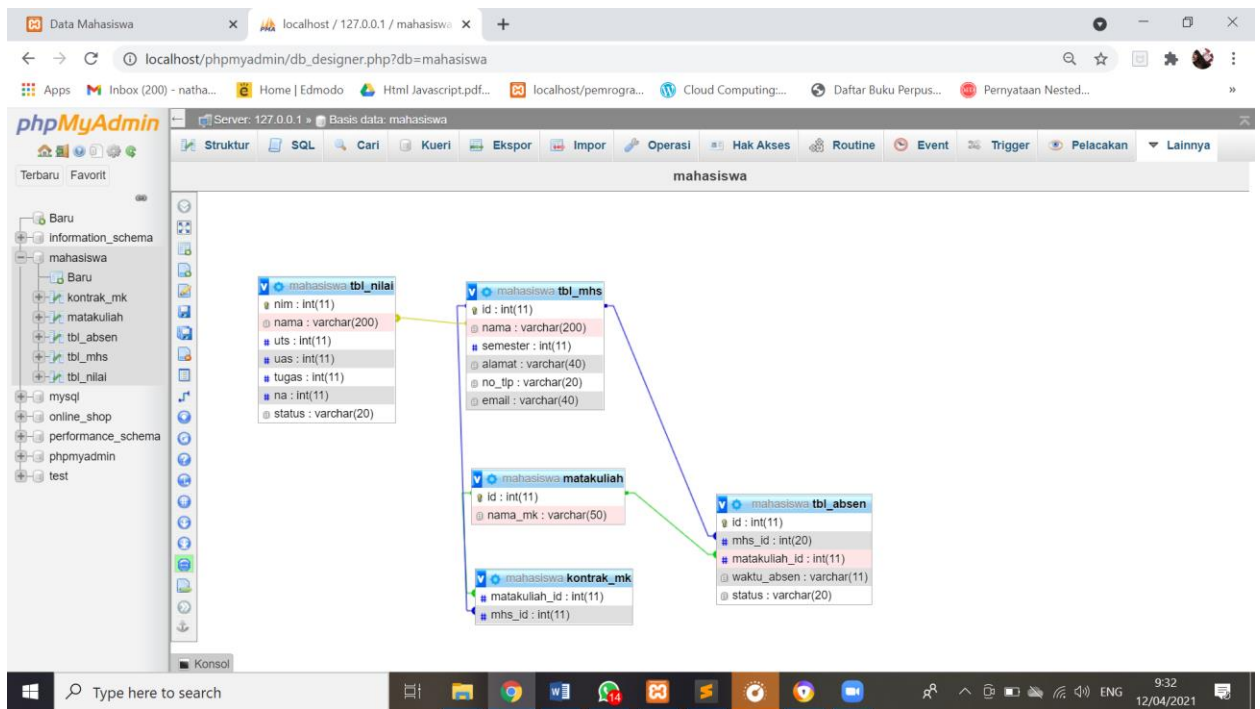
Tugas Pert 5 PI 2 (CRUD Mahasiswa)

Nama : Nathania Vanessa Wijaya

NIM : 2019114021

Prodi : SI Enterprise 1/4

1. Relasi



2. Tampilan Database Tabel Nilai

The screenshot shows the phpMyAdmin interface for the 'mahasiswa' database. The 'tbl_nilai' table is selected, and the 'Struktur' (Structure) tab is active. The table structure is displayed as follows:

	nim	nama	uts	uas	tugas	na	status
<input type="checkbox"/> Ubah <input type="checkbox"/> Salin <input type="checkbox"/> Hapus	2019115001	Kai	90	87	76	85	Lulus
<input type="checkbox"/> Ubah <input type="checkbox"/> Salin <input type="checkbox"/> Hapus	2019115002	Salma	27	40	52	40	Tidak Lulus
<input type="checkbox"/> Ubah <input type="checkbox"/> Salin <input type="checkbox"/> Hapus	2019115003	Rose	97	78	80	84	Lulus

The interface also shows a search bar, a 'Tampilkan semua' (Show all) button, and a 'Jumlah baris' (Number of rows) dropdown set to 25. The 'Saring baris' (Filter rows) dropdown is set to 'Cari di tabel ini' (Search in this table). The 'Sort by key' dropdown is set to 'Tidak ada' (None).

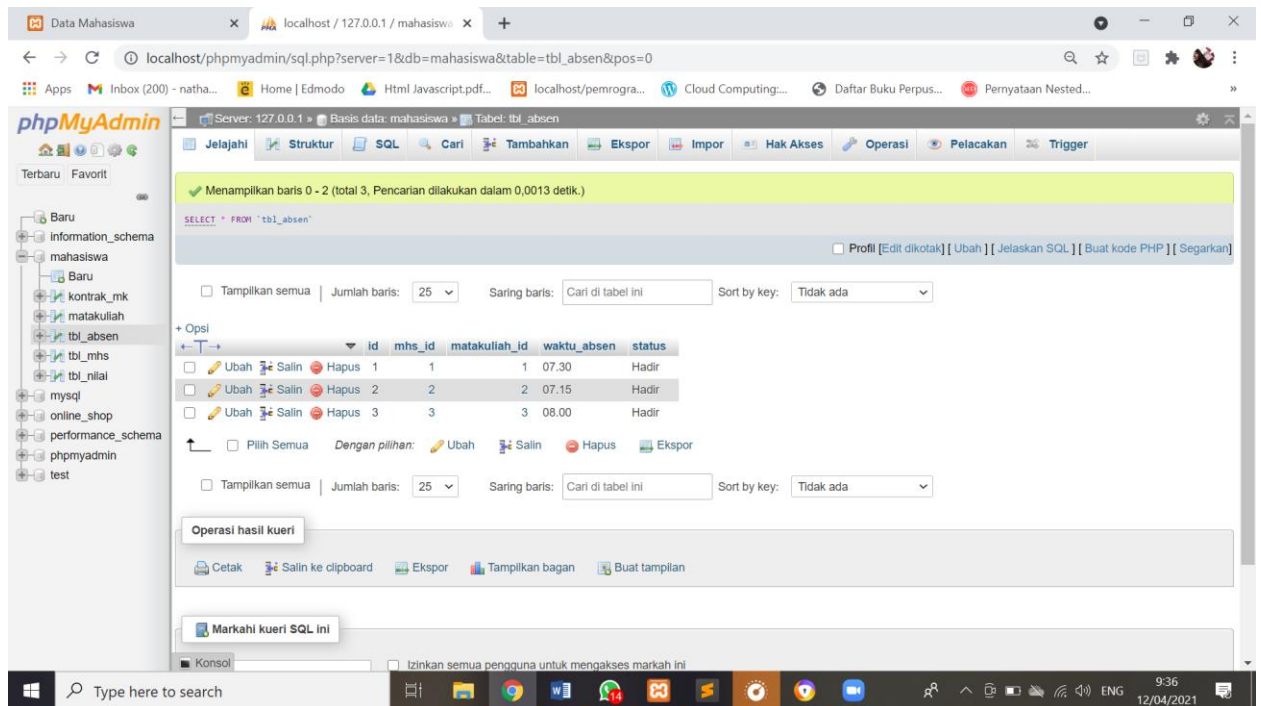
3. Tampilan Database Tabel Mahasiswa

The screenshot shows the phpMyAdmin interface for the 'mahasiswa' database. The 'tbl_mhs' table is selected, and the 'Struktur' (Structure) tab is active. The table structure is displayed as follows:

	id	nama	semester	alamat	no_tlp	email
<input type="checkbox"/> Ubah <input type="checkbox"/> Salin <input type="checkbox"/> Hapus	1	Kai	6	Bandung	0877123456	kai@gmail.com
<input type="checkbox"/> Ubah <input type="checkbox"/> Salin <input type="checkbox"/> Hapus	2	Salma	4	Jakarta	0877234567	salma@gmail.com
<input type="checkbox"/> Ubah <input type="checkbox"/> Salin <input type="checkbox"/> Hapus	3	Rose	7	Tangerang	0811234567	rose@gmail.com

The interface also shows a search bar, a 'Tampilkan semua' (Show all) button, and a 'Jumlah baris' (Number of rows) dropdown set to 25. The 'Saring baris' (Filter rows) dropdown is set to 'Cari di tabel ini' (Search in this table). The 'Sort by key' dropdown is set to 'Tidak ada' (None).

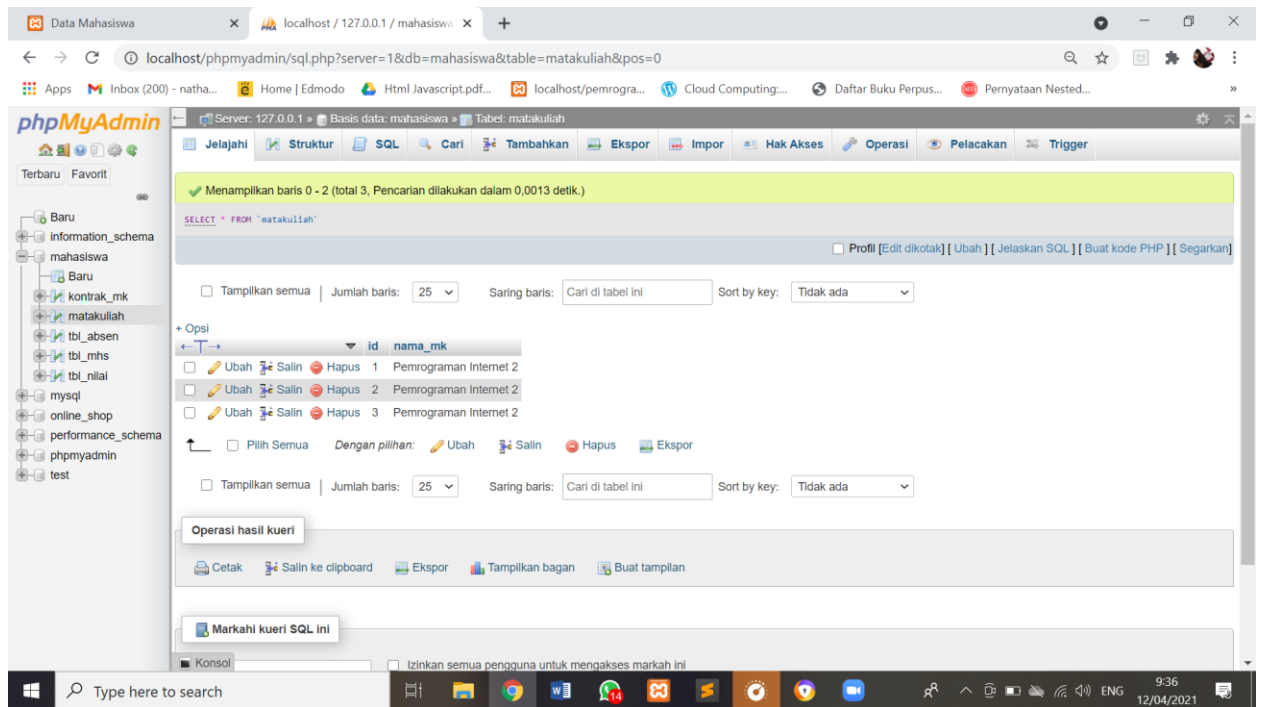
4. Tampilan Database Tabel Absen Mahasiswa



The screenshot shows the phpMyAdmin interface for the 'mahasiswa' database, specifically the 'tbl_absen' table. The table structure is as follows:

id_mhs_id	matakuliah_id	waktu_absen	status
1	1	07.30	Hadir
2	2	07.15	Hadir
3	3	08.00	Hadir

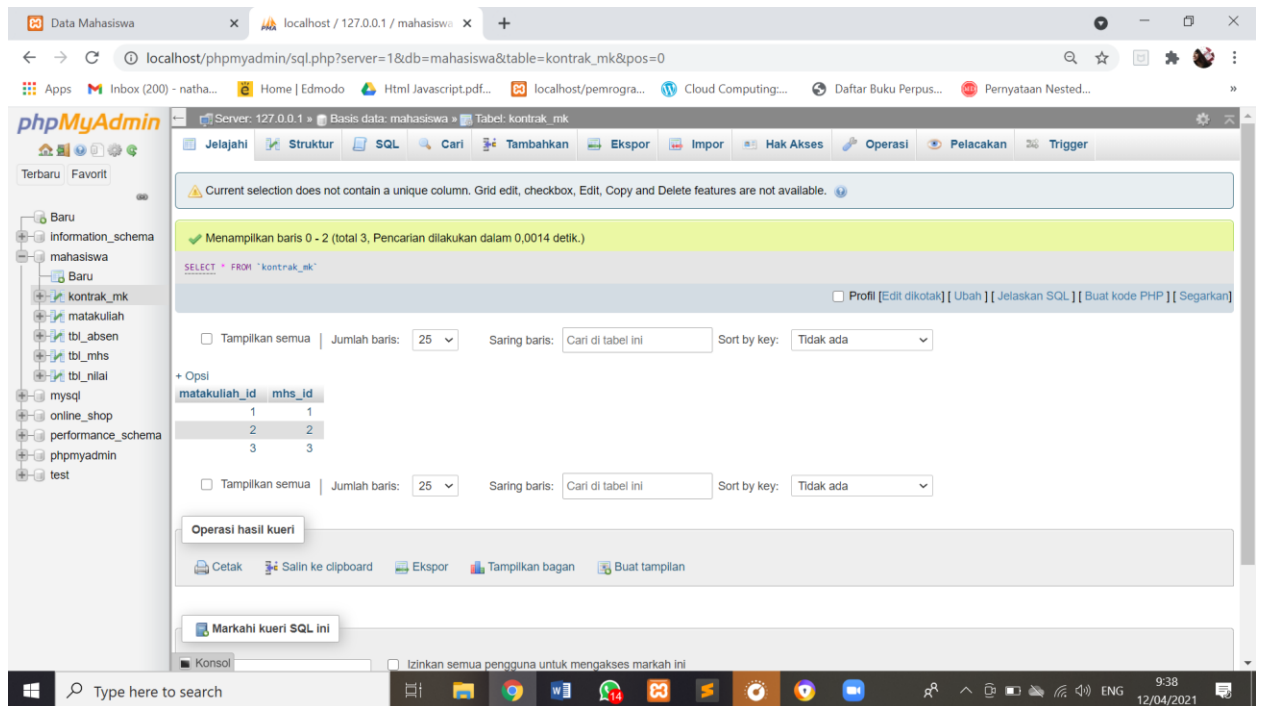
5. Tampilan Database Tabel Matakuliah



The screenshot shows the phpMyAdmin interface for the 'mahasiswa' database, specifically the 'matakuliah' table. The table structure is as follows:

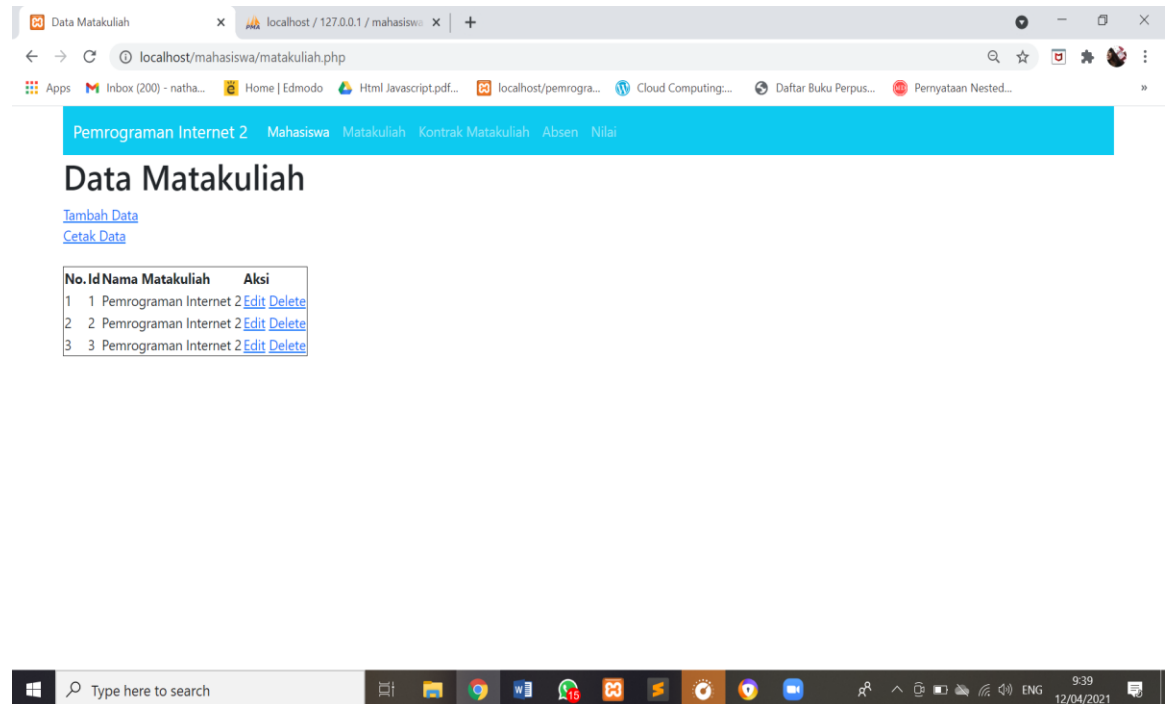
id	nama_mk
1	Pemrograman Internet 2
2	Pemrograman Internet 2
3	Pemrograman Internet 2

6. Tampilan Database Tabel Kontrak Matakuliah



7. Tampilan Web Tabel Tambahan (Matakuliah dan Kontrak Matakuliah)

✓ Tabel Matakuliah



✓ Tabel Kontrak Matakuliah

The screenshot shows a web browser window with the address bar displaying `localhost/mahasiswa/kontrak_mk.php`. The page has a blue header with navigation links: [Pemrograman Internet 2](#), [Mahasiswa](#), [Matakuliah](#), [Kontrak Matakuliah](#), [Absen](#), and [Nilai](#). Below the header, the main title is **Data Kontrak Matakuliah**. There are two links: [Tambah Data](#) and [Cetak Data](#). A table is displayed with the following data:

No.	Id Matakuliah	Id Mahasiswa	Aksi
1	1	1	Edit Delete
2	2	2	Edit Delete
3	3	3	Edit Delete

The Windows taskbar at the bottom shows the search bar, task view button, and several application icons including File Explorer, Google Chrome, Microsoft Word, WhatsApp, and others. The system clock indicates 9:40 on 12/04/2021.