



School of Computer Science and Engineering

COMP9021

PRINCIPLES OF PROGRAMMING

Session 1, 2018

Contents

1	Course staff	3
2	Course details	3
3	Course aims	4
4	Student learning outcomes	4
5	Overall approach to learning and teaching	5
6	Teaching strategies	5
7	Assessment	5
8	Academic honesty and plagiarism	7
9	Course schedule	8
10	Resources for students	9
11	Course evaluation and development	10
12	Other matters	11

1 Course staff

Lecturer in charge: Eric Martin

Office: building K17, room 409

Email: eric.martin@unsw.edu.au

Phone: 9385 6936

Help with consultation: Jose De Brum Muller (z5130778@unsw.edu.au)

The lecturer in charge and course administrator will be answering e-mails for personal matters that are not of relevance to other students, and provided that they do not require extensive or substantive answers. Questions that cannot be answered shortly should be raised in consultation. All questions that are of interest to the class should be asked via the forum or discussion module of the platform used to manage the course. Students are encouraged to also answer any question and more generally, actively participate in any discussion which they can helpfully contribute to.

Starting from week 2, the tutor will be available twice a week for 2 hours:

- on Wednesday from 11:00am to 1:00pm in the Drum lab (K17 B08);
- on Friday from 6:00pm to 8:00pm in the Kora lab (J17 307).

Being held in a practical environment, these consultations are meant to provide personal support and resolve issues that cannot be addressed, or not easily so, through online discussion. If necessary, extra slots will be created, or parallel consultation (same day and time in different labs) will be offered. Students should seek help whenever they need; all the necessary support will be provided, but we have to be made aware of the support that requires to be made available.

2 Course details

Units of credit: 6

No parallel teaching: only COMP9021 students attend the classes.

3 Course aims

This is a **Level 0** course. It has no prerequisite. Like most Level 0 courses, it consists of bridging material in computing taught at an accelerated pace. It is a prerequisite to a number of courses

including COMP9024 Data Structures and Algorithms, which itself is a prerequisite to many courses that can be taken as part of the [Graduate Certificate in Computing](#) (program 7543), the [Graduate Diploma of Information Technology](#) (program 5543), and the [Masters of Information Technology](#) (program 8543). Students who have already covered the material presented in this course can get exemption if they pass the corresponding [exemption exam](#) or have been exempted on the basis of academic background. Both are part of the general procedure for [advanced standing, exemption, and substitution](#).

The aim of the course is to provide students with a solid foundation on fundamental programming concepts and principles, develop problem solving skills, and master the programming language Python. Students will learn to design solutions to a broad range of problems and implement those solutions in the form of small to medium programs, using appropriate programming techniques and tools.

4 Student learning outcomes

- Know how to design, implement and test programs written in a language with procedural, object-oriented, and functional constructs.
- Be proficient in the Python language, and gain insights on what happens behind the scene especially in terms of memory use.
- Have good knowledge of fundamental data structures and algorithms.
- Know how to design programs to solve small to medium scale problems.
- Be able to write clear, reliable, well-structured, well-tested, well-documented programs.
- Be proficient in the use of appropriate tools, in particular for editing, testing and debugging.
- Know how to represent data with linked lists, stacks, queues, heaps, and binary trees.
- Know how to use and be able to implement searching and sorting algorithms.
- Know how to use and be able to implement hash functions.
- Gain the opportunity to study the design and implementation of a variety of widgets.

5 Overall approach to learning and teaching

You know that at university, the focus is on your self-directed search for knowledge. Lectures, consultations, online discussions, textbook and recommended reading, quizzes, lab exercises assignments

and exams are all provided as a service to assist you in this endeavour. It is your choice as to how much work you do in this course, whether it is preparation for classes, completion of assignments, study for exams or seeking assistance or extra work to extend and clarify your understanding. You must choose the approach that best suits your learning style and goals in this course. Still note that the University expects you to do about 150 hours work for this course—including lectures and time spent on self-study and assignments. Of course this will vary according to your aims. The course is designed in such a way that passing the course will only require a good understanding of the fundamental notions as well as good practical skills, thanks to regular work. If your aim is to obtain a high distinction then you will need to invest more time in this course.

6 Teaching strategies

The 3 hour lectures, held on Tuesdays, use problem solving to introduce the material; they are designed to help acquire good learning strategies and provide valuable insight. Extra 1 hour lectures, held on Fridays, are meant to further help students with the more mundane, syntactic aspects programming and Python and effective use of operating system and programming tools. Consultations are for individual contact, to help resolve more individual issues. Online discussions are for exchanges being part of a community, where everyone seeks support and provides support to others on any matter than is of interest to other students. From week 2 to week 11 included, programming quizzes will be released after the Tuesday lecture and your answers should be submitted by midnight on Wednesday of the following week. This will help you master the fundamental notions and techniques that will have been presented during lectures up to the previous week, keep up to date with the current material, and give you confidence that you are well on track. Assignments will allow you to turn theory into practice, transform passive knowledge into active knowledge, design solutions to problems, and experience the many ways of making mistakes and correcting them when translating an algorithmic solution to an implementation. There will be two assignments, due at the end of week 6 and week 12, respectively.

7 Assessment

The assessment for this course will be broken down as follows.

Assesment item	Maximum mark
10 weekly programming quizzes	20
Assignment 1	10
Assignment 2	10
Midterm exam (3 hours)	20
Final exam (3 hours)	40

The final mark will be the arithmetic mean of all assessment items. To pass the course, you will need to get a total mark of 50 at least.

Programming quizzes will be released from week 2 to week 11 after the Tuesday lecture. Typically, you will have to complete incomplete programs, allowing you to check your understanding of the fundamental notions that will be presented during lectures up to the current week. Your answers to the weekly quizzes should be submitted by midnight on Monday of the following week. Every quiz will be worth up to 2 marks.

Longer programming exercises, so-called lab exercises, will be released from week 1 to week 12 to help you practice in more depth the key material presented in the previous week and as a preparation for the midterm and final exams. More precisely, most exercises in this series will have one or more flagged questions, some of which will be exam questions modulo some small variations. Lab exercises are not assessed. Solutions to lab exercises are released about one week after they have been made available.

The two assignments will be programming assignments. Each of the assignments will require you to develop problem-solving skills, the ability to design, implement and test solutions to problems, and to gradually acquire all the skills listed in Section 4.

Quizzes as well as assignments will be automatically assessed for correctness on a battery of tests.

The assignments give you the chance to practice what you have learnt and design solutions to common, small to medium scale problems. The learning benefits will be greater if you start working on the assignments early enough; do not leave your assignments until the last minute. The maximum mark obtainable reduces by 1 mark per day late. Thus if students A and B hand in assignments worth 9 and 6, both two days late, then the maximum mark obtainable is 8, so A gets $\min(9, 8) = 8$ and B gets $\min(6, 8) = 6$.

Note that if you want help with your programs, you should make an appointment for consultation and present an up-to-date listing that is reasonably well laid out and documented. You must also bring evidence of having taken reasonable steps to solve the problem yourself. Do not send an email to the lecturer in charge of the form: *My program is attached. How does it come it does not work?*

For the midterm exam, which will take place in computer labs, you will have to write short programs, that will be variants of some of the flagged programs of the lab questions given before the midterm exam.

The format of the final exam will be the same as the format of the midterm exam.

It should be noted that no supplementary midterm exam will be offered. Students unable to attend the midterm exam due to illness should submit a request for special consideration within seven days after the exam. Students whose requests are granted will have their midterm component computed on the basis of their results in the final exam. Students whose requests are denied will receive zero mark for the midterm. A supplementary final exam will be offered only to students who submit

a request for special consideration meeting the School's usual criteria (see the above) within seven days of the final exam, and perform at 50% or better in the midterm exam. (Students who were offered special consideration on the midterm exam and also request special consideration on the final will be handled at the discretion of the lecturer in charge, but will be expected to prove exceptional circumstances for both the midterm and final.) Please note that lodging an application for special consideration does not guarantee that you will be granted the opportunity to sit the supplementary exam. A supplementary final exam will only be offered to students who have been prevented from taking an end of session examination, and whose circumstances have improved considerably in the period since the exam was held. Students who apply for special consideration must be available during this period to sit the exam. No other opportunities to sit the final exam will be offered.

8 Academic honesty and plagiarism

UNSW has an ongoing commitment to fostering a culture of learning informed by academic integrity. All UNSW staff and students have a responsibility to adhere to this principle of academic integrity. Plagiarism undermines academic integrity and is not tolerated at UNSW. Plagiarism at UNSW is defined as using the words or ideas of others and passing them off as your own.

If you haven't done so yet, please take the time to read the full text of




[UNSW's policy regarding academic honesty and plagiarism](#)

The pages below describe the policies and procedures in more detail:

- [Student Code Policy](#)
- [Plagiarism Policy Statement](#)
- [Plagiarism Procedure](#)
- [Student Misconduct Procedure](#)

9 Course schedule

The following table outlines a provisional schedule for this course. In the **Date** column, **L** refers to the lectures, **A** to the due date of an assignment (midnight of that day, always a Sunday), **Q** to the due date of a quiz (midnight of that day, always a Monday), and **E** to an exam. Lecture contents is described very roughly, and subjected to adjustments.

Week	Date	Lecture contents	Assessment
1	L: 27 Feb; 2 Mar	Introduction to writing and executing Python code Introduction to operators, lists, dictionaries, strings, control structures	
2	L: 6 Mar; 9 Mar	Control structures Functions Randomness and simulation Documentation and testing	
3	L: 13 Mar; 16 Mar Q: 12 Mar	Lists, tuples Dictionaries, sets Debugging	Quiz 1
4	L: 20 Mar; 23 Mar Q: 19 Mar	Strings, iterators, generators Selected modules Identity versus equality, references	Quiz 2
5	L: 27 Mar Q: 26 Mar	Operations on files Embedded structures Regular expressions	Quiz 3
		Mid-session recess	
6	L: 10 Apr; 13 Apr Q: 9 Apr A: 15 Apr	Recursion, memoisation 	Quiz 4 Assignment 1
7	L: 17 Apr Q: 16 Apr E: 20 Apr	Classes, objects Dynamic programming 	Quiz 5 Midterm exam
8	L: 24 Apr; 27 Apr Q: 23 Apr	Linked lists The numpy module	Quiz 6
9	L: 1 May; 4 May Q: 30 Apr	Stacks Queues 	Quiz 7
10	L: 8 May; 11 May Q: 7 May	Trees, tries Inheritance	Quiz 8
11	L: 15 May; 18 May Q: 14 May	Hashing Decorators	Quiz 9
12	L: 22 May; 25 May Q: 21 May A: 27 May	Heaps Sorting	Quiz 10 Assignment 2

10 Resources for students

Announcements, lecture notes, example programs, jupyter notebook sheets, lab exercises and solutions, quizzes and assignment specifications are made available at the course’s homepage:

<http://www.cse.unsw.edu.au/~cs9021>

The platform might switch from WebCMS to Ed when session starts.

There is no required textbook, though you can consider the following as the “official” textbook for this course:

Bill Lubanovic: *Introducing Python: Modern Computing in Simple Packages*. O’Reilly Media

For the syntactic aspects of the language, the official documentation will be complemented with Jupyter notebook sheets. Lecture notes will cover some conceptual and algorithmic topics, meant to provide insight and not repeat what is being abundantly described in easily available books and online resources. Often, a Google search will be the most effective way to get answers to your questions.

Here are some recommendations, but you will very certainly come across other resources, and you are encouraged to share your great findings with everyone. . .

For easy introductions to Python, I recommend:

[John Zelle: Python Programming: An Introduction to Computer Science](#)

They can be complemented with:

[Brad Miller and David Ranum: Problem Solving with Algorithms and Data Structures Using Python](#)
and with:

[Allen B. Downey: How to think like a computer scientist: Learning with Python](#)

For students with a good knowledge of Python already, I recommend:

[Luciano Ramalho: Fluent Python](#)

and

[David Beazley and Brian K. Jones: Python Cookbook](#)

Official references are richer and often invaluable:

[The Python Tutorial](#)

They also offer the most complete coverage of the language:

[The Python Standard Library](#)

Every week, there will be a widget, but to understand all aspects of their code, some resources are necessary. The official reference:

[Tkinter 8.5 reference: a GUI for Python](#)

does the job perfectly.

11 Course evaluation and development

Student feedback on this course will be obtained via electronic survey at the end of session. Student feedback is taken seriously, and continual improvements are made to the course based in part on this feedback. Feedback from last session was very good. A few students complained that the duration of the midterm exam, 2 hours, was not enough; this session, it will be 3 hours. Some students complained that some specifications, for quizzes in particular, were not clear enough. Though the specifications by sample outputs has been used effectively over many sessions, it will sometimes be complemented with further instructions.

12 Other matters

Lectures will take place each week of session, from week 1 to week 12, in Central Lecture Block 7 (K-E19-104) on Tuesdays from 6pm to 9pm, and in Mathews Theatre A (K-D23-201) on Fridays from 4pm to 5pm. Lectures for both classes will be recorded and both recordings will be available to all students. Though lectures are recorded, attendance to lectures is highly recommended. The material that will be covered during a given lecture will be posted on the web as sample programs and occasionally some lecture notes (pdf format), at the latest by noon on the day when the lecture takes place. Support for the syntactic aspects of the language is provided in the form of Jupyter notebook sheets, all made available in week 1, with extra guidance provided during the Friday lectures.

Practical work can be conducted either on the School's lab computers or on your own computer. If your computer is a Windows machine then you might consider installing Linux. Information on doing so is available at http://taggi.cse.unsw.edu.au/FAQ/Running_your_computer/.

The labs will help you get used to Unix and the setup of the computing laboratory.

A good starting point to learn more about the computing environment and available resources is <http://taggi.cse.unsw.edu.au/FAQ/>

You should have read carefully the page on [Student Code of Conduct](#).

You might also find the following web sites useful.

- CSE Help Desk:

<https://www.engineering.unsw.edu.au/computer-science-engineering/about-us/organisational-structure/computer-support-group/help-desk>

- UNSW library: <https://www.library.unsw.edu.au>

- UNSW Learning center: <http://www.lc.unsw.edu.au>

- Occupational Health and Safety policies:

<https://www.engineering.unsw.edu.au/computer-science-engineering/help-resources/health-safety/>

- Equity and Diversity issues: <https://student.unsw.edu.au/disability/>