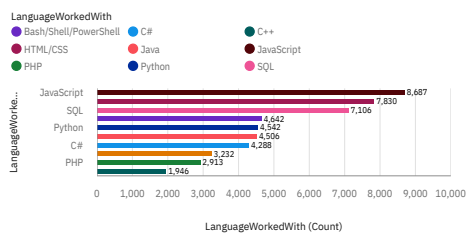
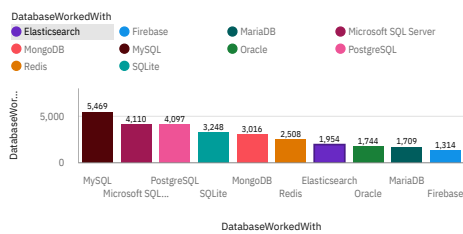


Current Technology Usage


Top 10 LanguageWorkedWith



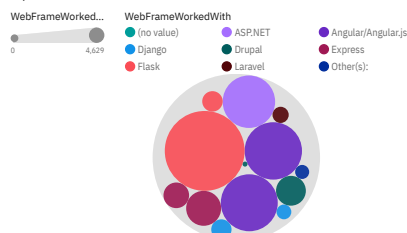
Top 10 LanguageWorkedWith



PlatformWorkedWith



Top 10 WebFrameWorkedWith.



Filter(s) applied to the visualization(s) on the previous page:

Widget 1

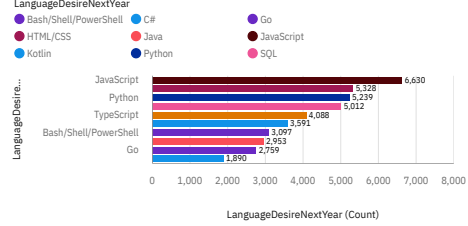
LanguageWorkedWith Top 10

Widget 2

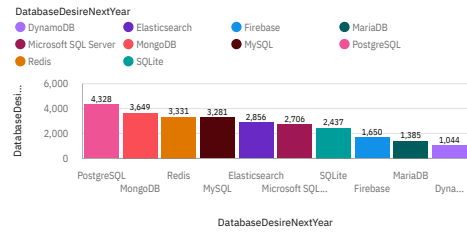
DatabaseWorkedWith Top 10

Future Technology Trend

Top 10 LanguageDesireNextYear

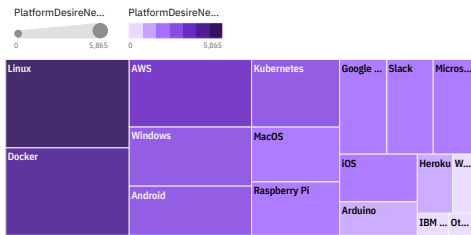


1 Top 10 DatabaseDesireNextYear

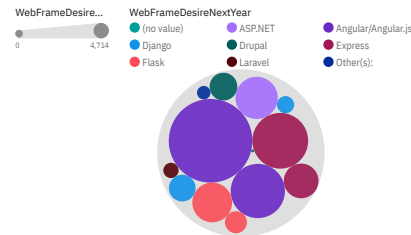


2

PlatformDesireNextYear



Top 10 WebFrameDesireNextYear



Filter(s) applied to the visualization(s) on the previous page:

Widget 1

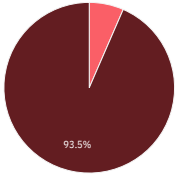
LanguageDesireNextYear Top 10

Widget 2

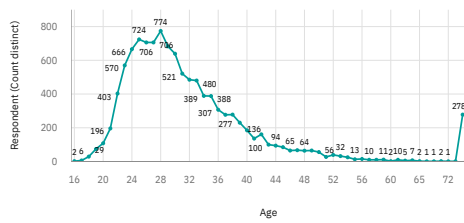
DatabaseDesireNextYear Top 10

Demographics

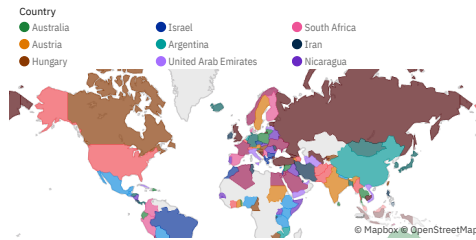
Respondent classified by Gender

Gender
● Woman ● Man

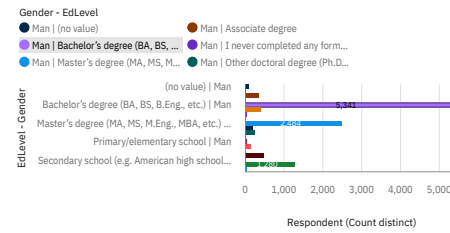
Respondent Count by Age



1 Respondent Count for Countries



3 Respondent Count by Gender, classified by Formal Education Level



Filter(s) applied to the visualization(s) on the previous page:

Widget 1

Gender Includes: Man, Woman

Widget 2

Gender Includes: Man, Woman

Widget 3

Gender Includes: Man, Woman

Widget 4

Gender Includes: Man, Woman