



**TinyToes: Pediatrics Management System**

**In Partial Fulfillment of the Requirement in**

**IT 211- Database Management System**

**By:**

**Macalinao, Nathaniel H.**

**Malata, Alethea P.**

**Paragas, Kylla Mae P.**

**December, 2023**

**I. Topic:** Pediatrics Management System**II. Title of the Project:** TinyToes: Pediatrics Management System**III. Short Background****Problem**

Developing a Pediatrics Management System addresses several critical challenges in pediatric healthcare. Traditional paper-based record-keeping systems often result in inefficiencies, errors, and difficulty managing patient information. Manual appointment scheduling can lead to conflicts and missed appointments, while fragmented communication among healthcare professionals can impact care coordination. Additionally, manual billing processes may cause errors and delays. A comprehensive system automates patient record management, streamlines appointment scheduling, enhances communication and collaboration, automates billing processes, integrates clinical decision support tools, and includes features for the real-time availability of a pediatrician or doctor's schedule. This not only improves the accuracy and accessibility of patient records but also ensures efficient scheduling, secure communication, streamlined billing, and easy access to a healthcare provider's availability, ultimately contributing to better pediatric healthcare outcomes and overall operational efficiency.

**Impact**

Incorporating entities such as patient information, appointment scheduling, patient records, doctor availability, and billing into a comprehensive Pediatrics Management System represents a transformative shift in pediatric healthcare operations. This integrated system is designed to streamline patient care, providing healthcare professionals with a centralized platform for accessing and managing

***Propelling Transformations and Accelerating Reforms for National Development***

**College of Informatics and Computing Sciences**

crucial information. By consolidating patient data, appointment schedules, and records, the system ensures efficient and well-informed decision-making, allowing healthcare providers to focus more on delivering personalized and effective treatment plans. This enhances the overall quality of patient care and contributes to a positive and satisfying healthcare experience for patients.

Real-time availability management for doctors and pediatricians is a cornerstone of the system, optimizing the allocation of time and resources. Patients can easily find available time slots, reducing wait times and improving accessibility to healthcare services. Integrating accurate billing functionalities within the system ensures transparent and timely invoicing, minimizing errors and improving financial management for healthcare providers and patients. Including comprehensive patient records supports continuity of care, reduces duplication of tests, and enables healthcare professionals to make well-informed decisions based on a holistic view of a patient's medical history.

Moreover, the system fosters collaboration among healthcare team members through secure information exchange, contributing to efficient communication and coordinated care. It facilitates compliance with regulatory requirements and reporting standards, ensuring that healthcare providers can quickly generate reports and demonstrate adherence to healthcare regulations. The overall impact is a healthcare environment characterized by improved operational efficiency, optimized resource utilization, enhanced decision-making, and a patient-centric approach, ultimately advancing the effectiveness and responsiveness of pediatric healthcare services.

**Conclusion**

In summary, implementing a comprehensive Pediatrics Management System, integrating patient information, appointment scheduling, patient records, doctor availability, and billing, represents a pivotal advancement in pediatric healthcare. This innovative system streamlines operational processes, reducing administrative burdens and minimizing errors, but it also prioritizes patient care through enhanced



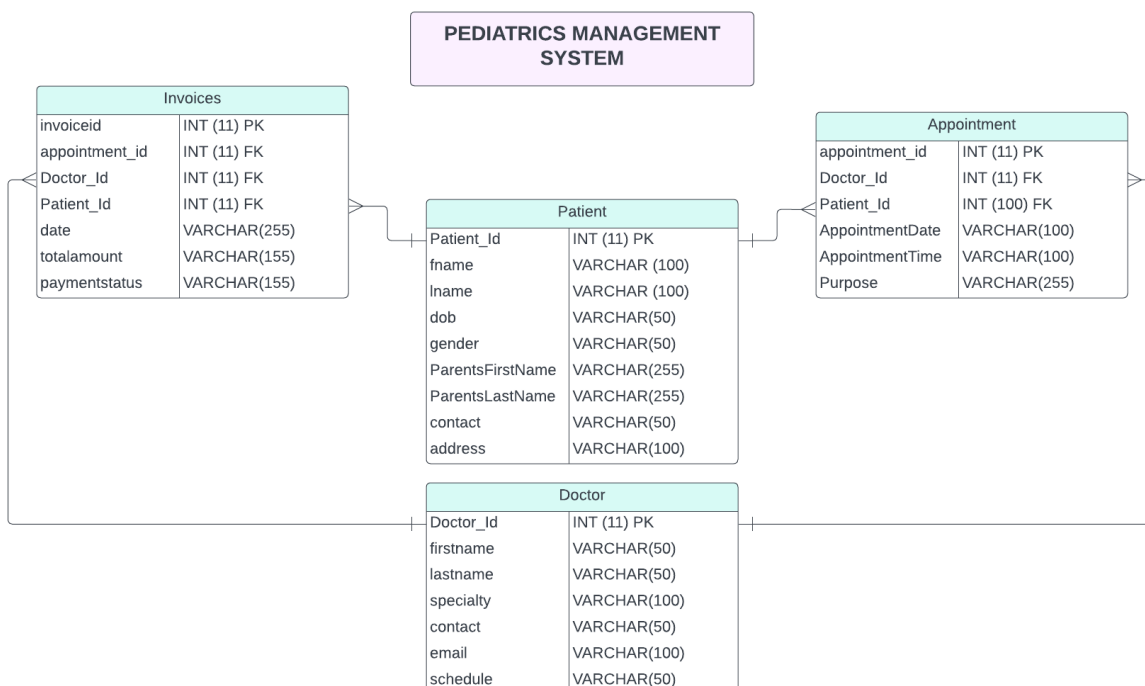
**Propelling Transformations and Accelerating Reforms for National Development**

**College of Informatics and Computing Sciences**

accessibility, personalized treatment plans, and improved overall patient experiences. Real-time availability management ensures efficient use of resources, while accurate billing functionalities contribute to transparent financial management. The centralized patient records support informed decision-making, reducing duplication of tests and promoting continuity of care. Additionally, the system fosters collaboration among healthcare professionals, promoting secure information exchange and coordinated care. The Pediatrics Management System establishes a foundation for a more efficient, responsive, and patient-centric healthcare environment by facilitating compliance with regulatory standards and providing robust reporting capabilities. As we embrace this technological evolution, it is evident that integrating these entities into a cohesive system not only addresses current challenges in pediatric healthcare but also lays the groundwork for continuous improvement and innovation in delivering quality healthcare services for pediatric patients.

**IV. Documentation**

**ENTITY RELATIONSHIP DIAGRAM**






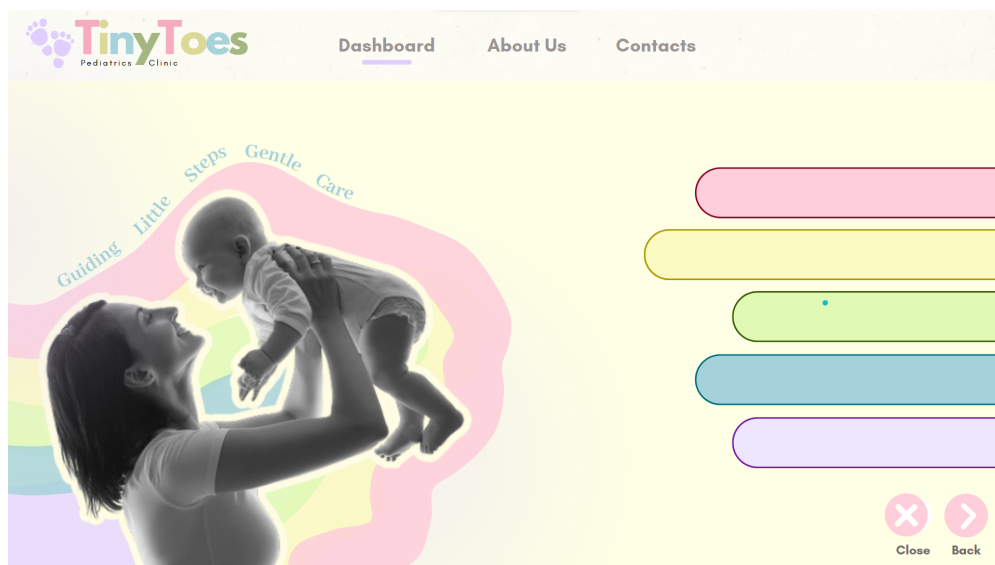


## USER INTERFACE

### 1. LOGIN PAGE



### 2. DASHBOARD





### 3. ABOUT US



### 4. CONTACT INFORMATION





5. APPOINTMENT DETAILS

Appointment ID  Doctor ID  Patient ID

**Appointment Details**

Appointment Date

Appointment Time

Purpose

6. PATIENT AND GUARDIAN INFORMATION

**TinyToes**  
Pediatrics & Clinic

Patient ID

**Patient Information**

First Name

Last Name

Date of Birth Sex

Address

**Guardian Information**

First Name of Guardian

Last Name of Guardian

Guardian's Contact Number



7. SEARCH AND VIEW APPOINTMENTS

The screenshot shows the 'TinyToes Pediatric Clinic' interface. On the left, there is a search section with a text input field labeled 'Search Appointment by ID', a 'Search' button, a 'Delete' button, and a 'Show All Records' button. To the right of the search section is a large, empty light blue rectangular area, likely intended for displaying appointment records.

8. SEARCH AND VIEW MEDICAL RECORDS

The screenshot shows a patient management interface. On the left, there are two main sections: 'Search Patient' and 'Update Patient Information'. The 'Search Patient' section includes two search options: 'Search Patient by ID' and 'Search Patient by Name', each with a corresponding 'Show' button. The 'Update Patient Information' section includes input fields for 'First Name', 'Last Name', 'Date of Birth', 'Gender', 'Contact Number', and 'Address', along with 'Update' and 'Delete' buttons. On the right, there is a 'Show All Records' button at the top and a large, empty light purple rectangular area below it, intended for displaying medical records. A small pink button is visible at the bottom right of the interface.





9. ADD A DOCTOR

The screenshot shows a web application interface for adding a doctor. At the top, there is a header bar with a 'Doctor ID' field and three empty colored boxes (pink, green, yellow). Below this, a large rounded rectangle contains the 'Doctor Information' section. This section has several input fields: 'First Name', 'Last Name', 'Specialty', 'Contact Number', 'Email', and 'Schedule'. A blue button is located at the bottom right of the form.

10. INVOICE

The screenshot shows a web application interface for creating an invoice. At the top, there is a header bar with the 'TinyToes' logo and three empty colored boxes (pink, green, yellow). Below this, a large rounded rectangle contains the 'Invoice' section. This section has several input fields: 'Invoice ID', 'Date', 'Total Amount', and 'Payment Status'. A green button is located at the bottom right of the form.