



Performance Analytics Kimia Farma

Provinsi ▾

Cabang ▾

Tahun ▾

Business Snapshot

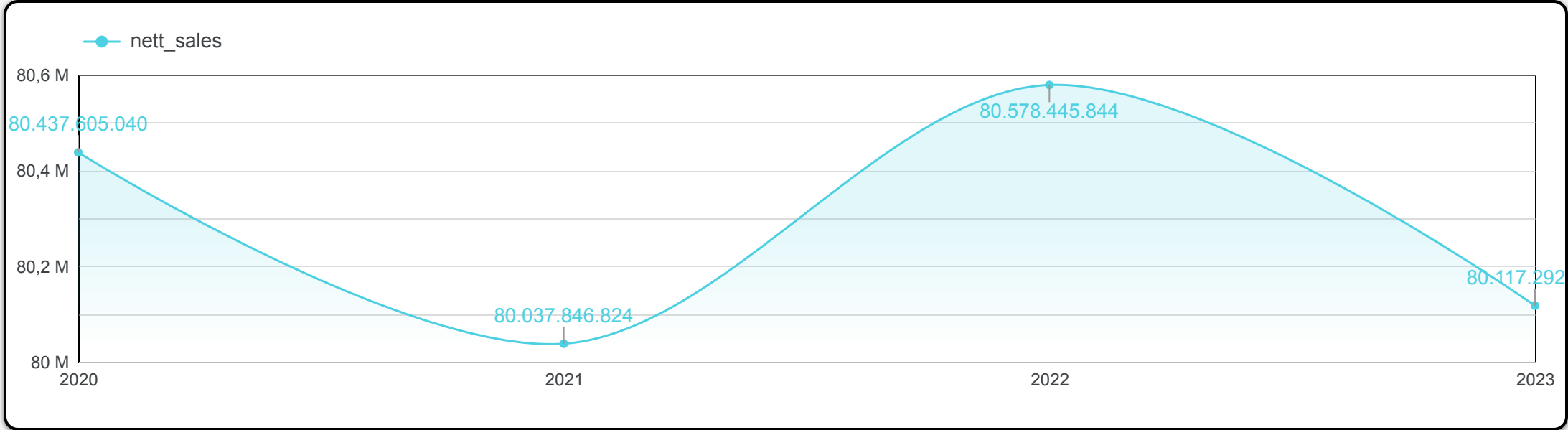
Total Revenue
321,2 M

Total Profit
91,2 M

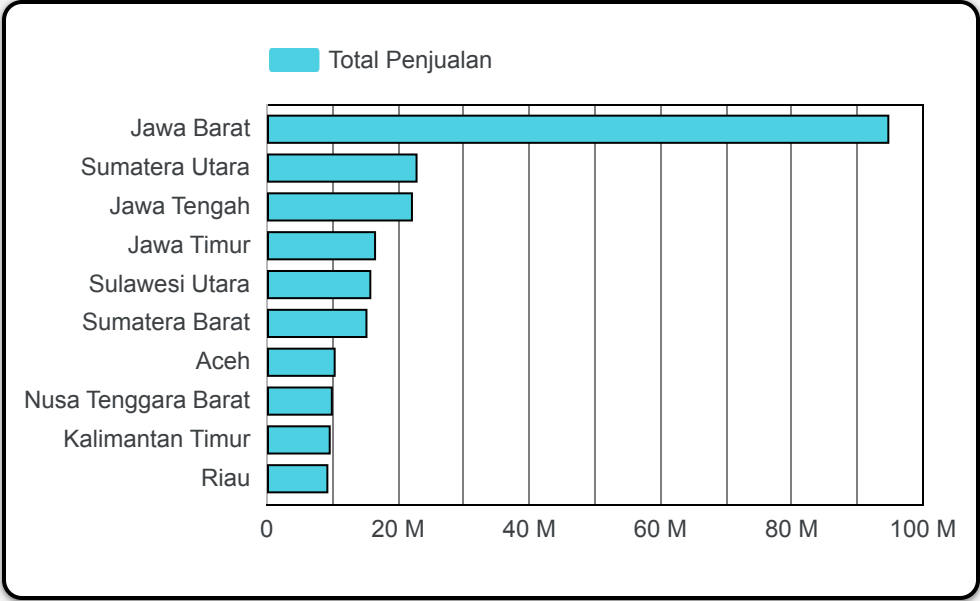
ID Transaksi
672,5 rb

Rating Transaksi
4,0

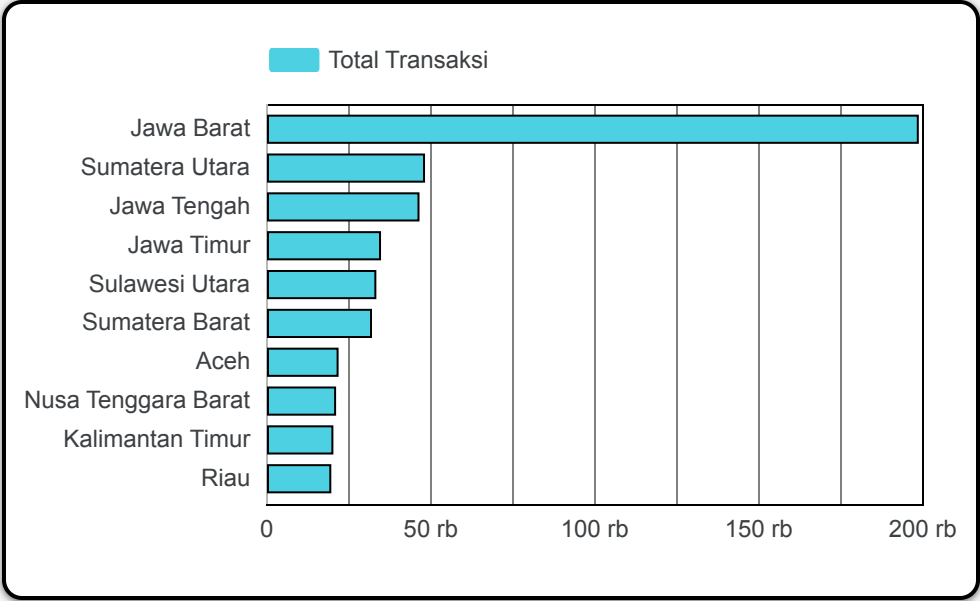
Yearly Revenue Analysis



Top 10 Provinces by Total Sales



Top 10 Provinces by Transaction Volume



Branch Analysis: High Branch Rating vs Low Transaction Rating

	provinsi	kota	Rating Tr...	Rating C
1.	Kalimantan ...	Tarakan	3,99	4,42
2.	Jawa Barat	Bekasi	3,99	4,5
3.	Sumatera U...	Deli Serdang	3,99	4,36
4.	Aceh	Langsa	3,99	4,54
5.	Sumatera S...	Palembang	3,99	4,37

1 - 5 / 70

Geographic Distribution of Net Profit

