



Overall



Vehicle Type



Revenue

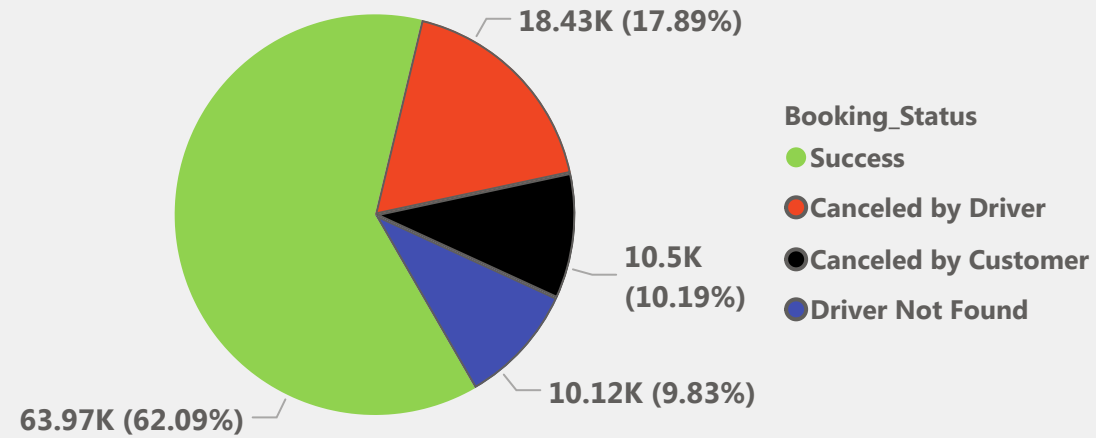


Cancellation



Ratings

### Booking Status Breakdown



### Vehicles

Auto

eBike

Prime Plus

Prime SUV

Bike

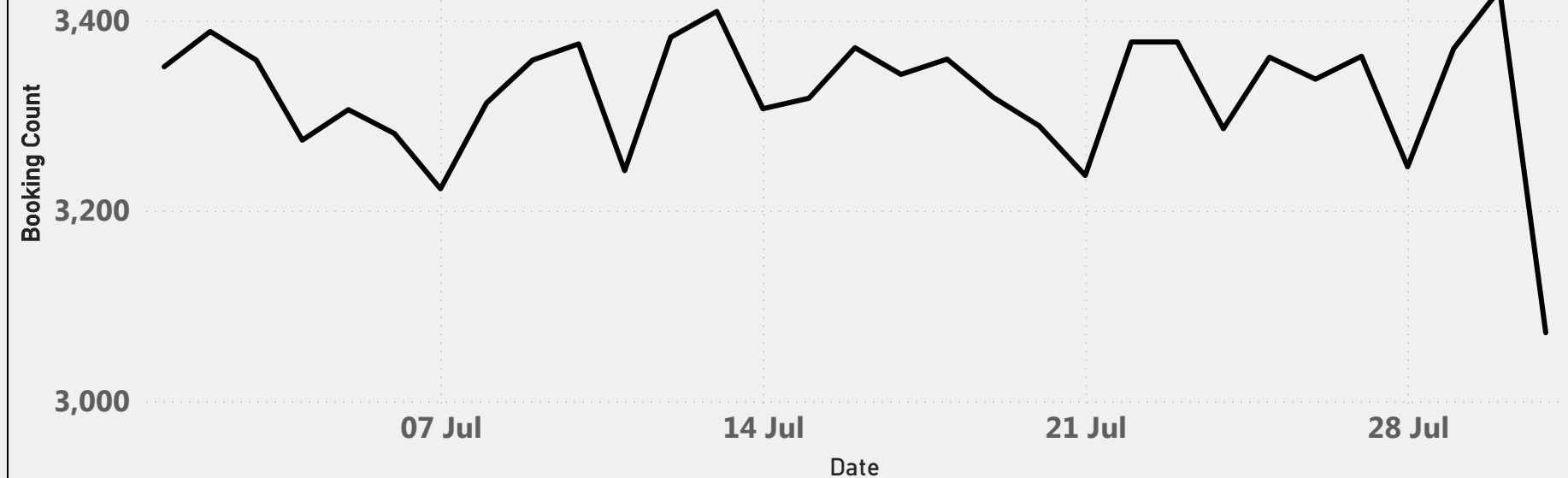
Mini

Prime Sedan

### Revenue

₹ 35.08M

### Ride Volume Over Time





Overall



Vehicle Type



Revenue

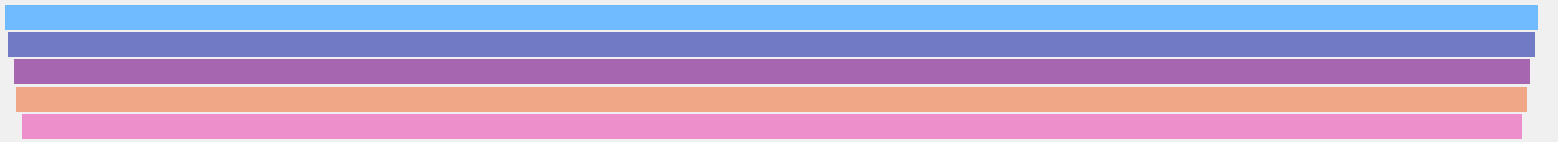


Cancellation



Ratings

Prime Sedan  
eBike  
Prime Plus  
Bike  
Mini



Vehicle Type	Total Booking Value	Success Booking Value	Avg. Distance Travelled	Total Distance Travelled
 Prime Sedan	8.30M	5.22M	25.01	235K
 Prime SUV	7.93M	4.88M	24.88	224K
 Prime Plus	8.05M	5.02M	25.03	227K
 Mini	7.99M	4.89M	24.98	226K
 Auto	8.09M	5.05M	10.04	92K
 Bike	7.99M	4.97M	24.93	228K
 E-Bike	8.18M	5.05M	25.15	231K



Overall



Vehicle Type



Revenue




Cancellation

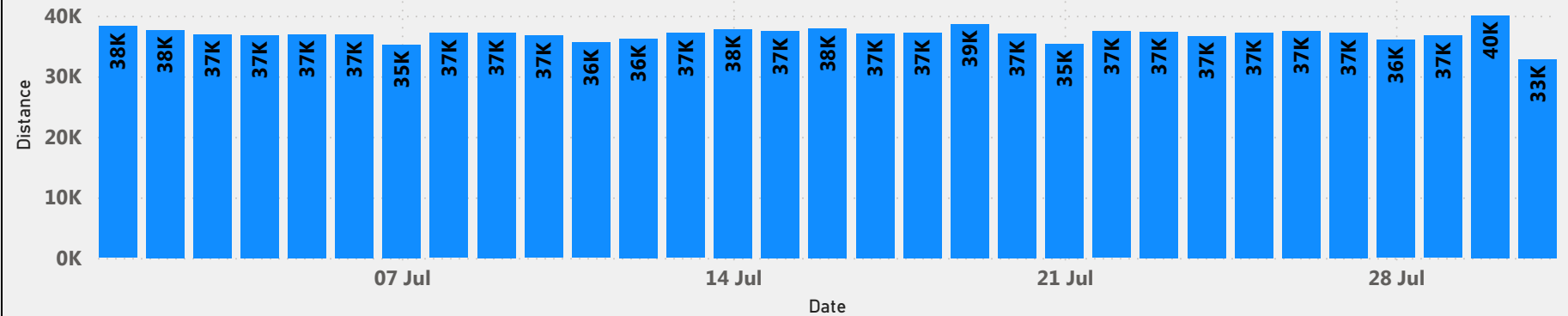


Ratings

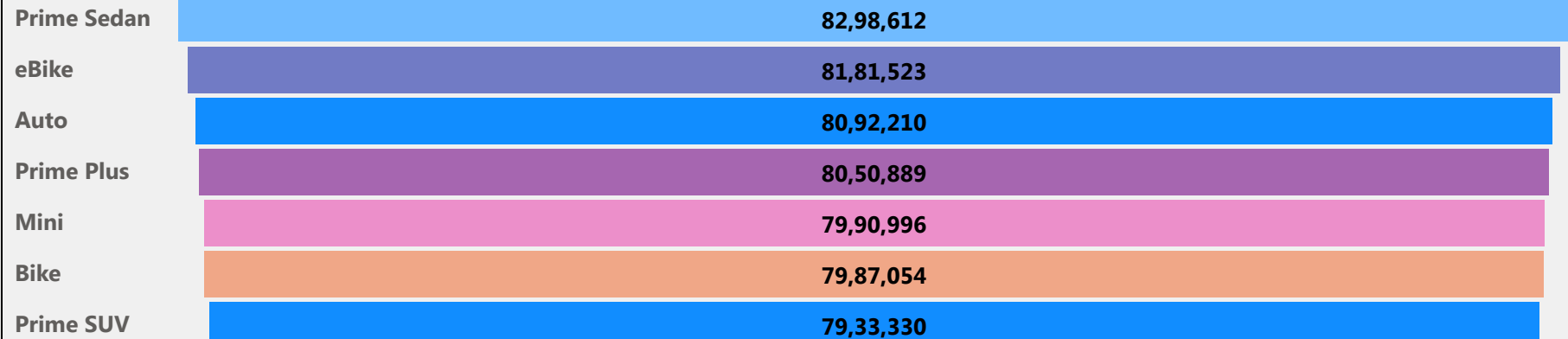
Revenue by Payment Method



Ride Distance Distribution Per Day



Revenue by Vehicle Types





Overall



Vehicle Type



Revenue



Cancellation



Ratings

Total Bookings

1,03,024

Successful Bookings

63,967

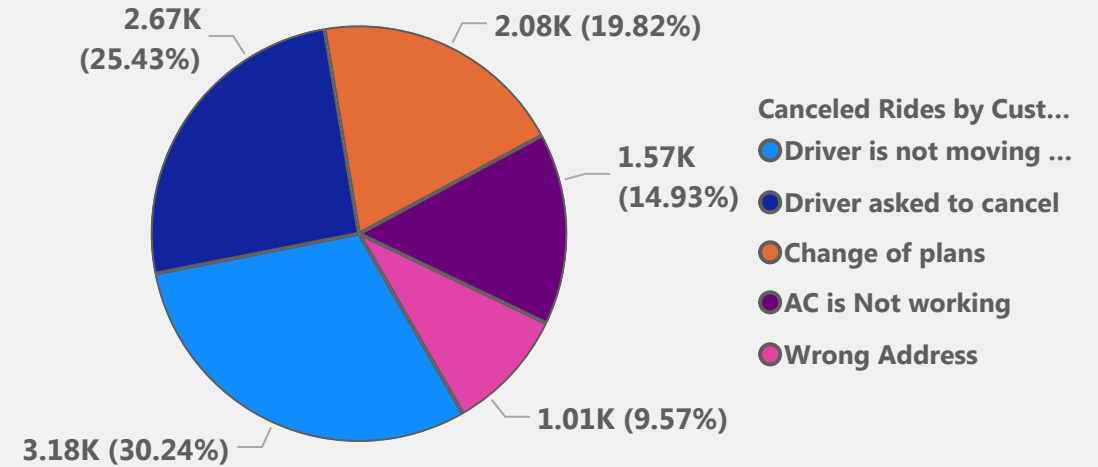
Canceled Bookings

28,933

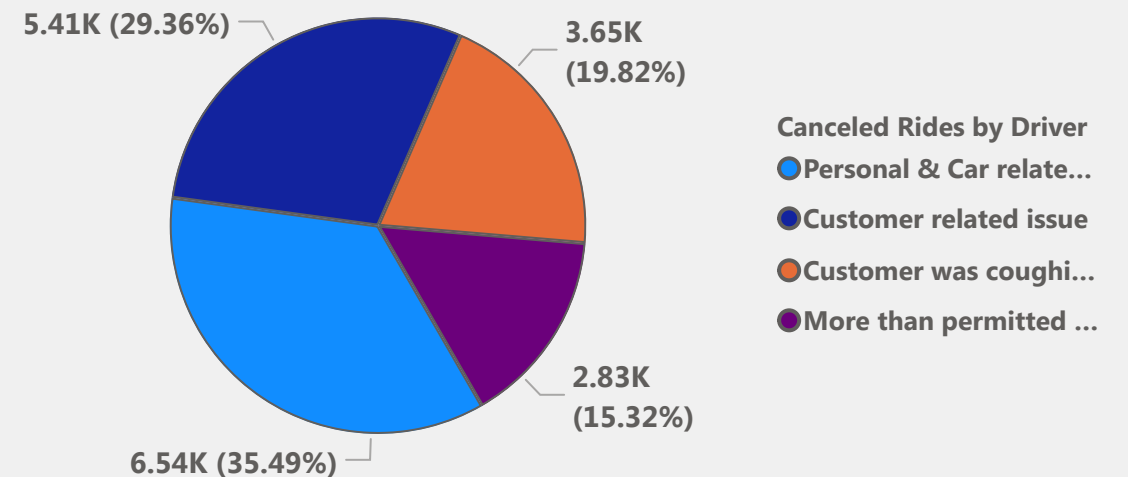
Cancellation Rate(%)

28.08

Cancelled Rides Reasons (Customer)



Cancelled Rides Reasons(Drivers)





Overall



Vehicle Type



Revenue



Cancellation



Ratings

## Driver Ratings

Prime Sedan	Prime SUV	Prime Plus	Mini	Auto	Bike	E-Bike
3.99	4.01	4.00	3.99	4.00	3.98	4.01

## Customer Ratings

Prime Sedan	Prime SUV	Prime Plus	Mini	Auto	Bike	E-Bike
4.00	4.00	4.01	4.00	4.00	3.99	3.99