



MAVEN
ANALYTICS

UK National Railway Insights


01

Operational insights

02

Revenue insights

Created BY: Muhammad Naveed



UK National Railway

Total Trips
31,653

Successful Trip
29,773

On Time
Trips

Delay Trips
2,292

Cancel Trips
1,880

Unique
Routes

Long Route
hrs

Operational insights

Month


All

Departure Station

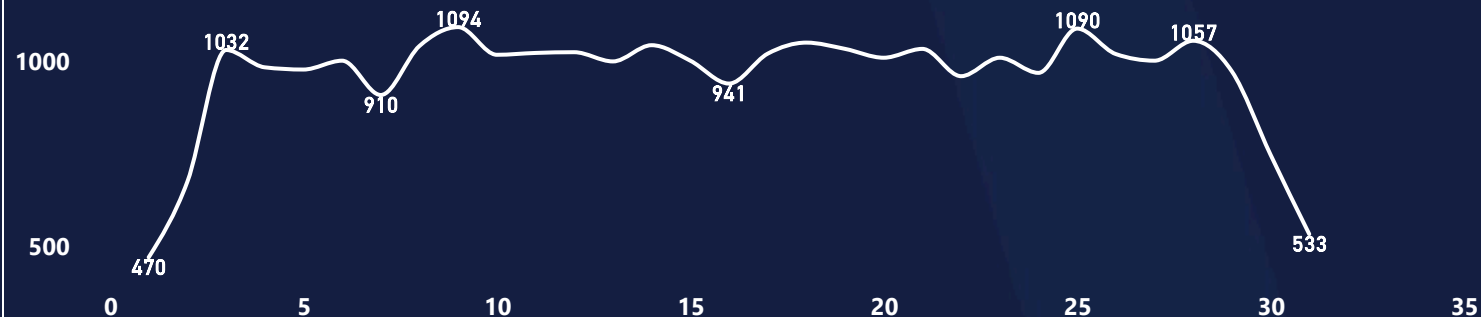
All

Home

Purchase Type & Ticket Type



Successful Trips By Day & Month



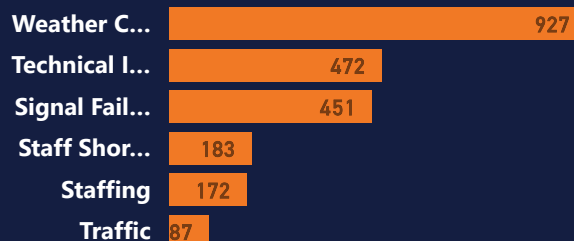
Delay by Reason-V



Successful Trip by Departure Station




Cancel by Reason



Departure Station	Arrival Destination	Number Of Trip	
Manchester Piccadilly	Liverpool Lime Street	4338	✓
London Euston	Birmingham New Street	3998	✓
London Kings Cross	York	3724	✓
London Paddington	Reading	3587	✓
London St Pancras	Birmingham New Street	3198	✓
Liverpool Lime Street	Manchester Piccadilly	2878	✓
Liverpool Lime Street	London Euston	998	✗
London Euston	Manchester Piccadilly	667	✗
Birmingham New Street	London St Pancras	651	✗
London Paddington	Oxford	422	✗
Manchester Piccadilly	London Euston	342	✗

Purchase By Rail Card





UK National
Railway

Revenue insights

Departure Station

All

Month

All

Home

Tickets Sold

31,653

Used

29,773

Cancel Ticket

1,880

Cancel %

6%

Gross Revenue

\$741,921

Net Revenue

\$703,219

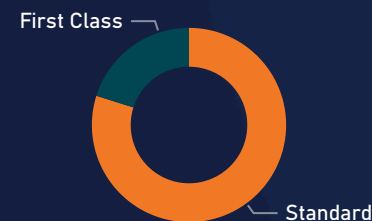
Loss revenue

\$38,702

Delay %

7%

Revenue by Ticket Class



Revenue by Purchase



Refund Reason

Total Refund Request

Refund Request By Value

Technical Issue

Staffing

Traffic

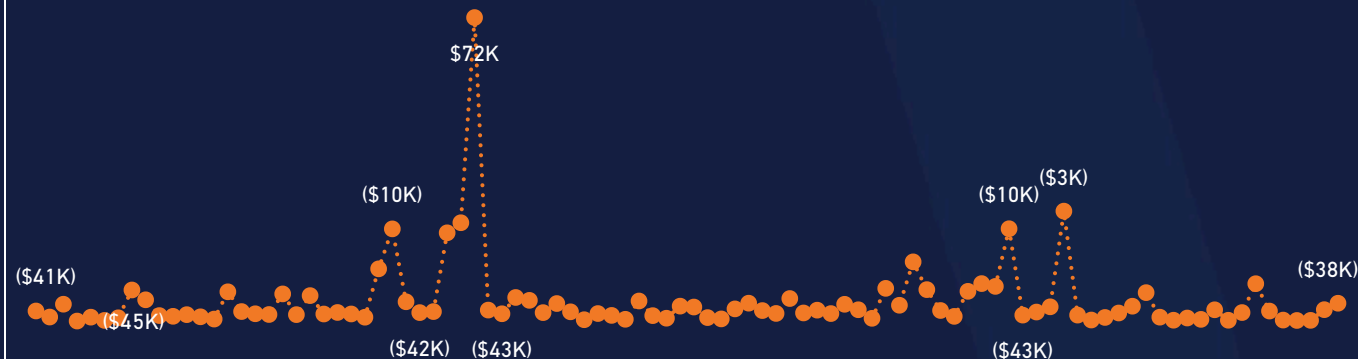
Signal Failure

Staff Shortage

Weather

Weather Conditions

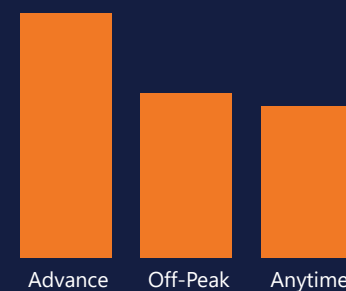
Revenue By Departure Hrs



Revenue Trend By Day



Revenue By Ticket Type



Payment Mode

