

DataFrame

NO COMPARISON TARGET

	209	ROWS
	0	DUPLICATES
	62.0 kb	RAM
	16	FEATURES
	5	CATEGORICAL
	10	NUMERICAL
	1	TEXT

ASSOCIATIONS

DataFrame

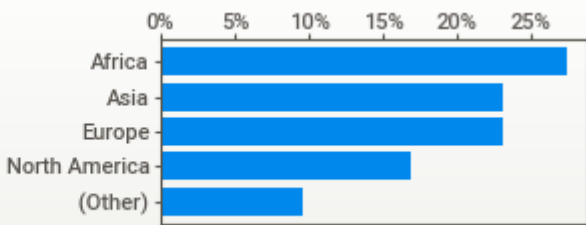
Country/Region

VALUES: 209 (100%)  
MISSING: ---  
DISTINCT: 209 (100%)

1	<1%	USA
1	<1%	Zimbabwe
1	<1%	New Zealand
1	<1%	Angola
1	<1%	Uruguay
1	<1%	Latvia
1	<1%	Jordan
202	97%	(Other)

Continent

VALUES: 208 (>99%)  
MISSING: 1 (<1%)  
DISTINCT: 6 (3%)

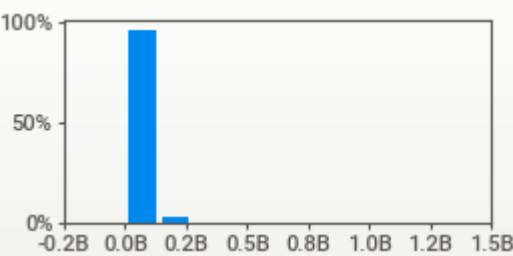


Population

VALUES: 208 (>99%)  
MISSING: 1 (<1%)  
DISTINCT: 208 (>99%)  
ZEREOES: ---

MAX	1.4B
95%	0.1B
Q3	0.0B
AVG	0.0B
MEDIAN	0.0B
Q1	0.0B
5%	0.0B
MIN	0.0B

RANGE	1.4B
IQR	24.8M
STD	104.8M
VAR	10975.9T
KURT.	135
SKEW	10.7
SUM	6.3B

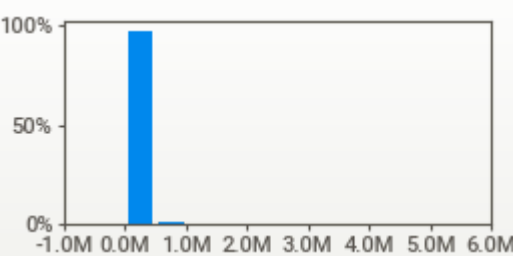


TotalCases

VALUES: 209 (100%)  
MISSING: ---  
DISTINCT: 206 (99%)  
ZEREOES: ---

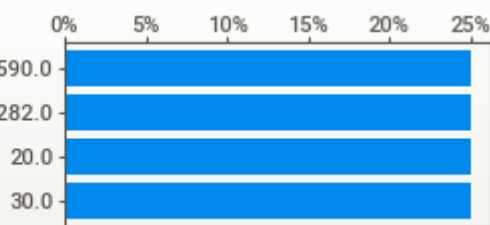
MAX	5.0M
95%	0.3M
Q3	0.0M
AVG	0.1M
MEDIAN	0.0M
Q1	0.0M
5%	0.0M
MIN	0.0M

RANGE	5.0M
IQR	36.184
STD	433k
VAR	187.1B
KURT.	92.2
SKEW	9.06
SUM	19.2M



NewCases

VALUES: 4 (2%)  
MISSING: 205 (98%)  
DISTINCT: 4 (2%)

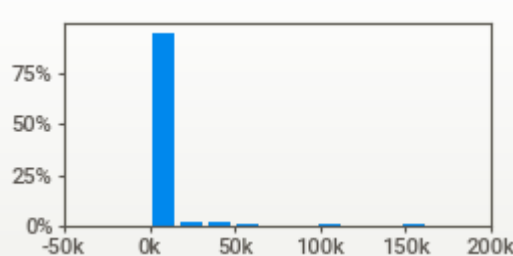


TotalDeaths

VALUES: 188 (90%)  
MISSING: 21 (10%)  
DISTINCT: 150 (72%)  
ZEREOES: ---

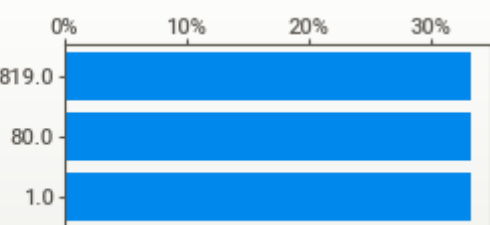
MAX	163k
95%	17k
Q3	1k
AVG	4k
MEDIAN	0k
Q1	0k
5%	0k
MIN	0k

RANGE	163k
IQR	764
STD	15,487
VAR	239.9M
KURT.	67.2
SKEW	7.53
SUM	713k



NewDeaths

VALUES: 3 (1%)  
MISSING: 206 (99%)  
DISTINCT: 3 (1%)

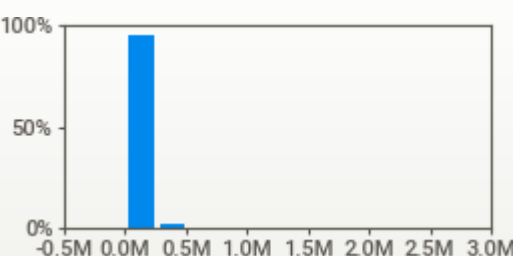


TotalRecovered

VALUES: 205 (98%)  
MISSING: 4 (2%)  
DISTINCT: 201 (96%)  
ZEREOES: ---

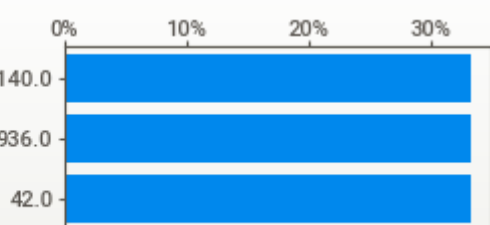
MAX	2.6M
95%	0.2M
Q3	0.0M
AVG	0.1M
MEDIAN	0.0M
Q1	0.0M
5%	0.0M
MIN	0.0M

RANGE	2.6M
IQR	20,219
STD	257k
VAR	65.9B
KURT.	65.6
SKEW	7.74
SUM	12.1M



NewRecovered

VALUES: 3 (1%)  
MISSING: 206 (99%)  
DISTINCT: 3 (1%)

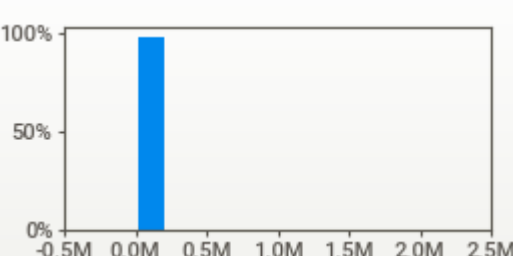


ActiveCases

VALUES: 205 (98%)  
MISSING: 4 (2%)  
DISTINCT: 180 (86%)  
ZEREOES: 11 (5%)

MAX	2.3M
95%	0.1M
Q3	0.0M
AVG	0.0M
MEDIAN	0.0M
Q1	0.0M
5%	0.0M
MIN	0.0M

RANGE	2.3M
IQR	7,038
STD	175k
VAR	30.5B
KURT.	142
SKEW	11.4
SUM	5.7M

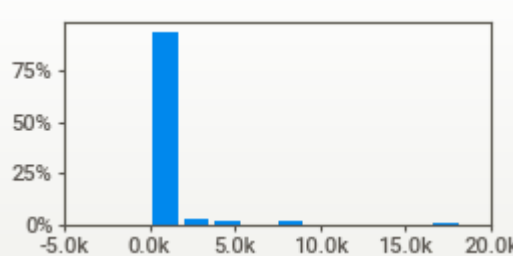


Serious,Critical

VALUES: 122 (58%)  
MISSING: 87 (42%)  
DISTINCT: 74 (35%)  
ZEREOES: ---

MAX	18,296
95%	2,246
Q3	160
AVG	534
MEDIAN	28
Q1	3
5%	1
MIN	1

RANGE	18,295
IQR	157
STD	2,048
VAR	4.2M
KURT.	50.6
SKEW	6.62
SUM	65,196

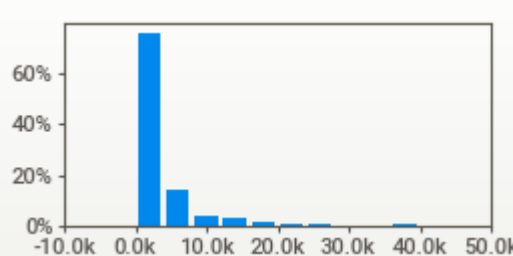


Tot Cases/1M pop

VALUES: 208 (>99%)  
MISSING: 1 (<1%)  
DISTINCT: 202 (97%)  
ZEREOES: ---

MAX	39,922
95%	13,766
Q3	3,842
AVG	3,196
MEDIAN	1,015
Q1	282
5%	31
MIN	3

RANGE	39,919
IQR	3,560
STD	5,192
VAR	27.0M
KURT.	15.6
SKEW	3.39
SUM	665k

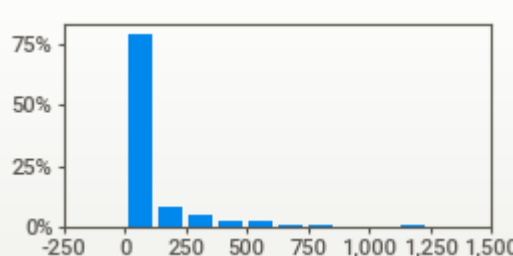


Deaths/1M pop

VALUES: 187 (89%)  
MISSING: 22 (11%)  
DISTINCT: 107 (51%)  
ZEREOES: ---

MAX	1,238
95%	484
Q3	98
AVG	99
MEDIAN	29
Q1	6
5%	1
MIN	0

RANGE	1,238
IQR	92.0
STD	175
VAR	30,610
KURT.	12.4
SKEW	3.14
SUM	18,453

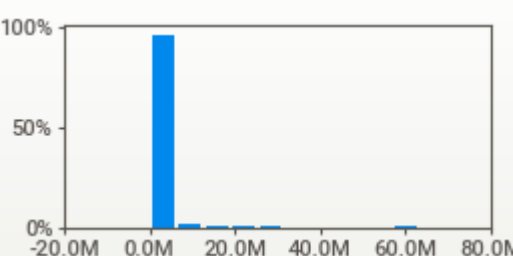


TotalTests

VALUES: 191 (91%)  
MISSING: 18 (9%)  
DISTINCT: 190 (91%)  
ZEREOES: ---

MAX	63.1M
95%	4.9M
Q3	0.8M
AVG	1.4M
MEDIAN	0.1M
Q1	0.0M
5%	0.0M
MIN	0.0M

RANGE	63.1M
IQR	732k
STD	5.6M
VAR	30.8T
KURT.	85.2
SKEW	8.49
SUM	267.9M

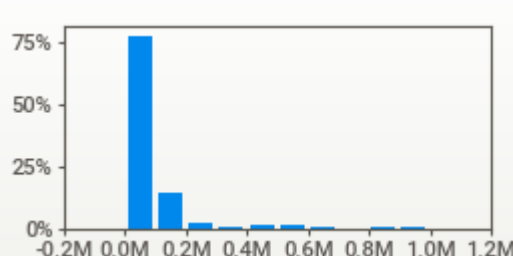


Tests/1M pop

VALUES: 191 (91%)  
MISSING: 18 (9%)  
DISTINCT: 190 (91%)  
ZEREOES: ---

MAX	995k
95%	366k
Q3	92k
AVG	84k
MEDIAN	33k
Q1	9k
5%	1k
MIN	0k

RANGE	995k
IQR	83,198
STD	153k
VAR	23.3B
KURT.	17.1
SKEW	3.85
SUM	16.0M



WHO Region

VALUES: 184 (88%)  
MISSING: 25 (12%)  
DISTINCT: 6 (3%)

