

# Credit Card Transaction Report

Q1

Q2

Q3

Q4

week\_start\_date

All

55M

Sum of Revenue

7.84M

Sum of interest\_ea...

45M

Sum of total\_trans...

656K

Sum of total\_trans...

F

M

Blue

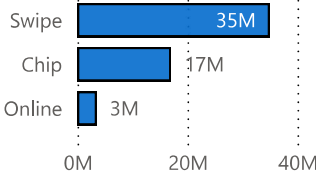
Gold

Platinum

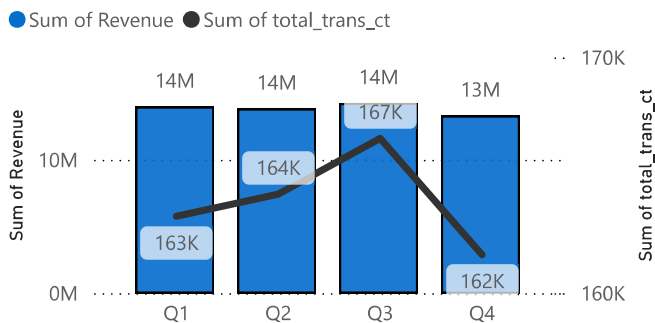
Silver

card_category	Sum of Revenue	Sum of total_trans_amt	Sum of interest_earned
Blue	46139398	36957875	64,95,887.74
Silver	5586332	4586746	8,12,081.28
Gold	2454072	2024078	3,73,784.16
Platinum	1135608	953314	1,61,629.05
Total	55315410	44522013	78,43,382.23

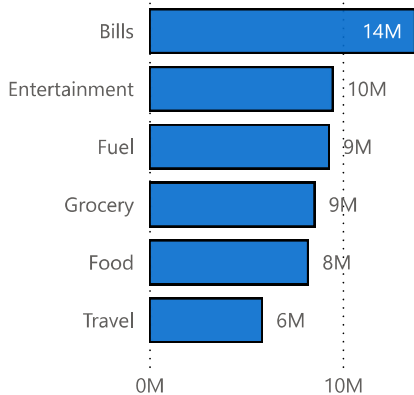
Revenue by use\_chip



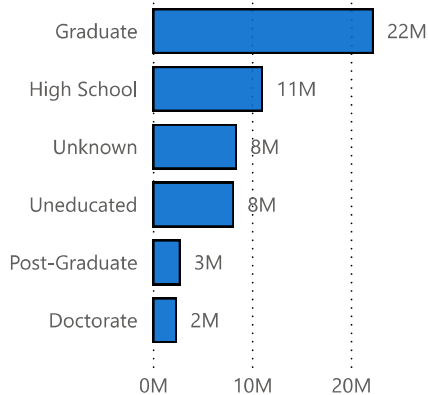
Revenue & total\_trans\_ct by qtr



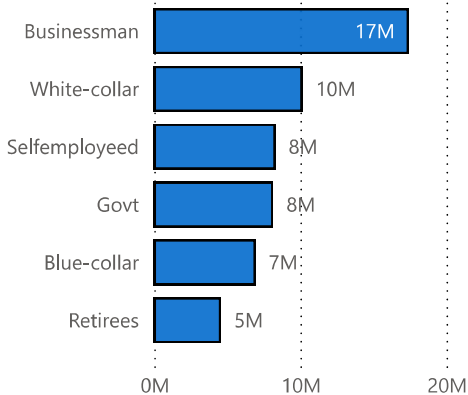
Revenue by exp\_type



Revenue by education\_level



Revenue by customer\_job



Revenue by card\_category

