

SUPER STORE PROFIT REPORT

State

- ☐ (Blank)
- ☐ Alabama
- ☐ Arizona
- ☐ Arkansas
- ☐ California
- ☐ Colorado
- ☐ Connecticut
- ☐ Delaware
- ☐ District of ...
- ☐ Florida
- ☐ Georgia
- ☐ Idaho
- ☐ Illinois
- ☐ Indiana
- ☐ Iowa
- ☐ Kansas
- ☐ Kentucky
- ☐ Louisiana
- ☐ Maine
- ☐ Maryland
- ☐ Massachu...
- ☐ Michigan
- ☐ Minnesota
- ☐ Mississippi

2.30M

Sales

286.4...

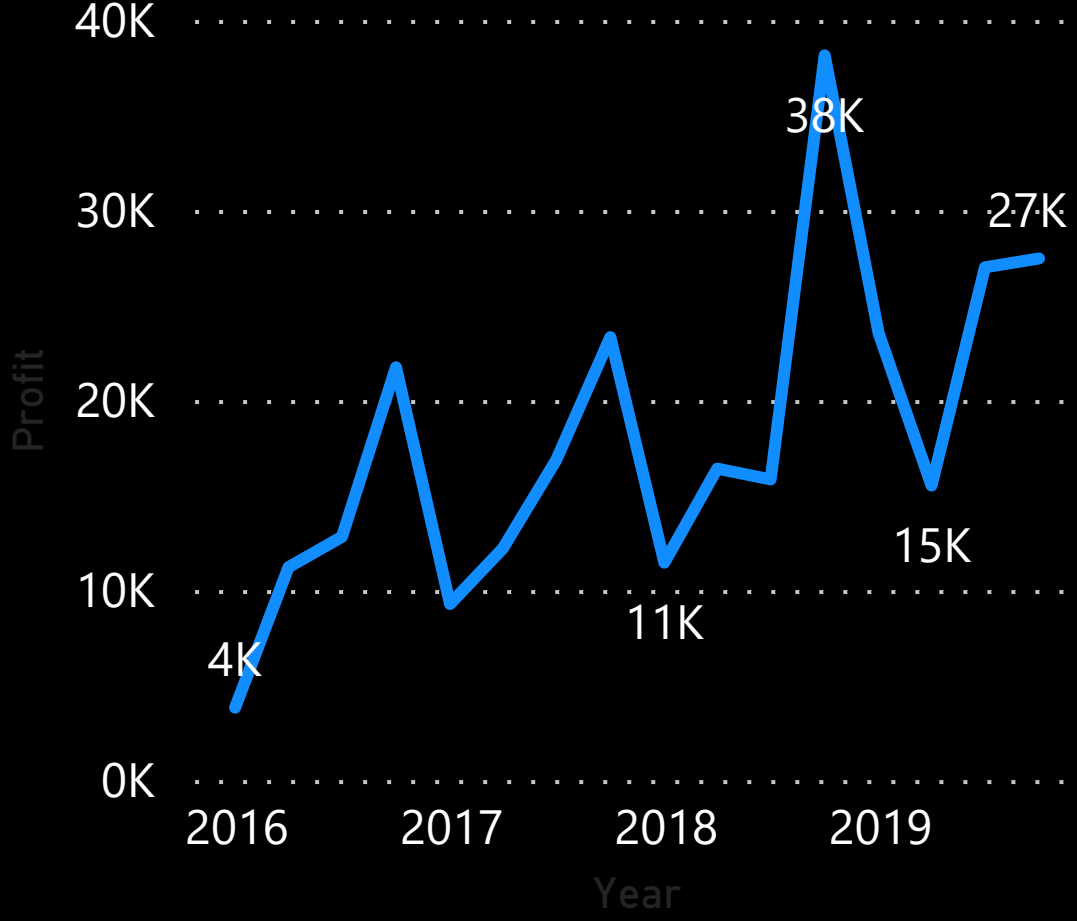
Profit

38K

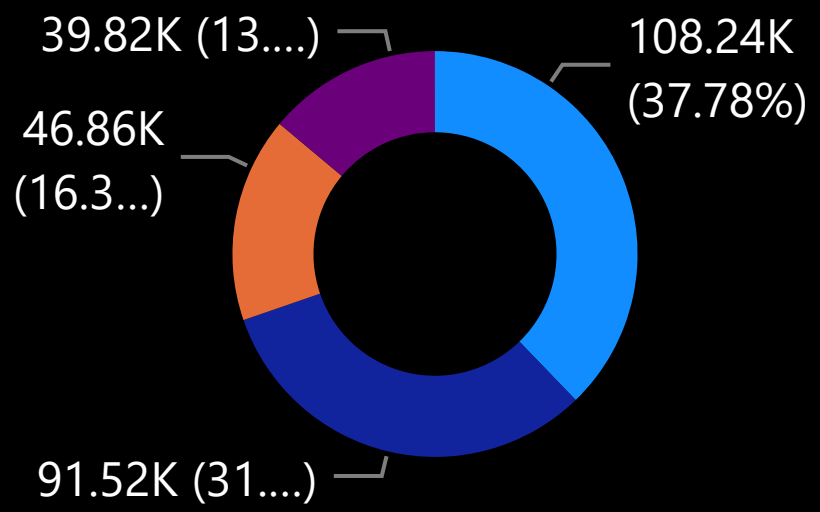
Quantity

Sub-Category	Central	East	NorthEAST	South	SouthWEST	West
Accessories	33,956.08	45,033.37		27,276.75		61,114.1
Appliances	23,513.22	34,188.47		19,525.33	68.81	30,236.3
Art	5,765.34	7,485.76		4,655.62	8.56	9,203.5
Binders	56,920.74	53,498.00		37,030.34	410.52	55,553.1
Bookcases	24,157.18	43,819.33	261.96	10,637.40		36,004.1
Chairs	85,230.65	96,260.68	731.94	44,444.51		101,781.3
Copiers	37,259.57	53,219.46		9,299.76		49,749.2
Envelopes	4,636.87	4,375.87		3,345.56		4,118.1
Fasteners	778.03	819.72		503.32		923.2
Furnishings	15,254.27	29,071.28	48.86	17,206.68		20,022.6
Total	500,502.66	678,781.24	2,037.33	389,732.51	1,438.30	724,708.8

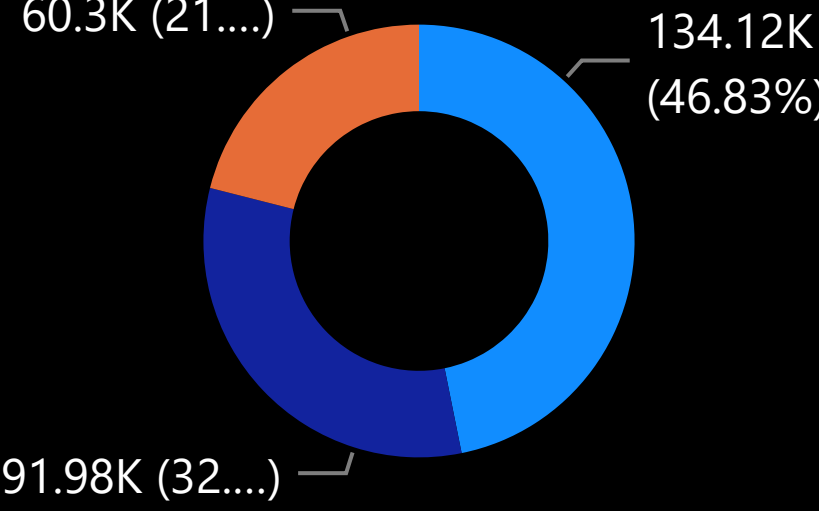
Profit by Year and Quarter



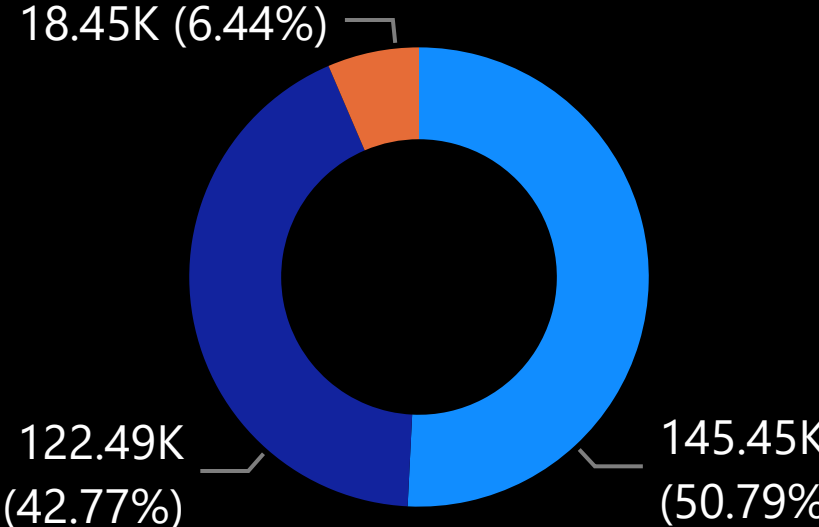
Profit by Region



Profit by Segment



Profit by Category



Profit by Sub-Category

