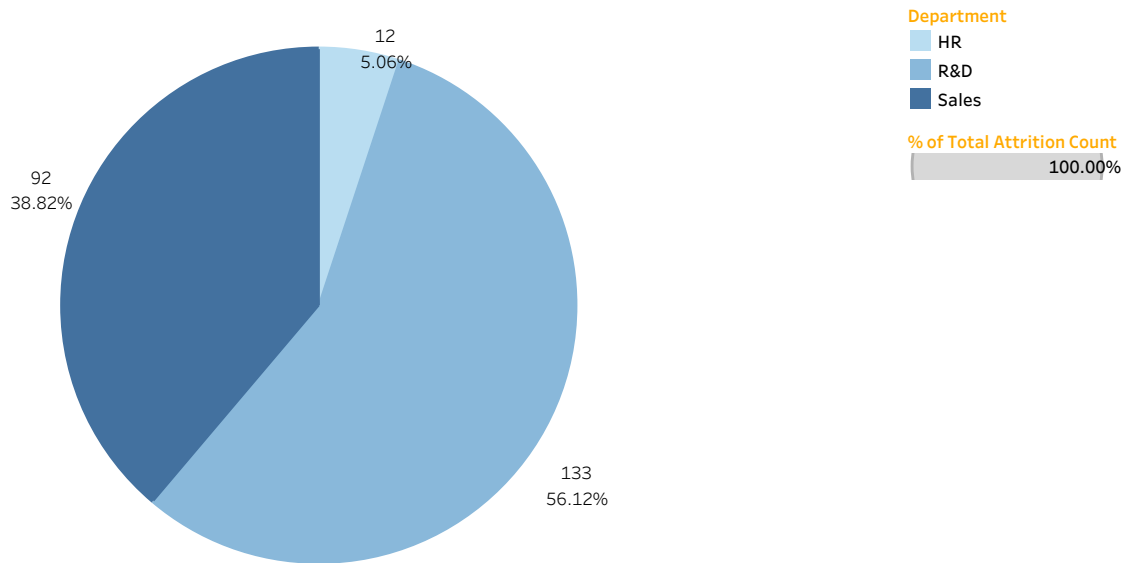


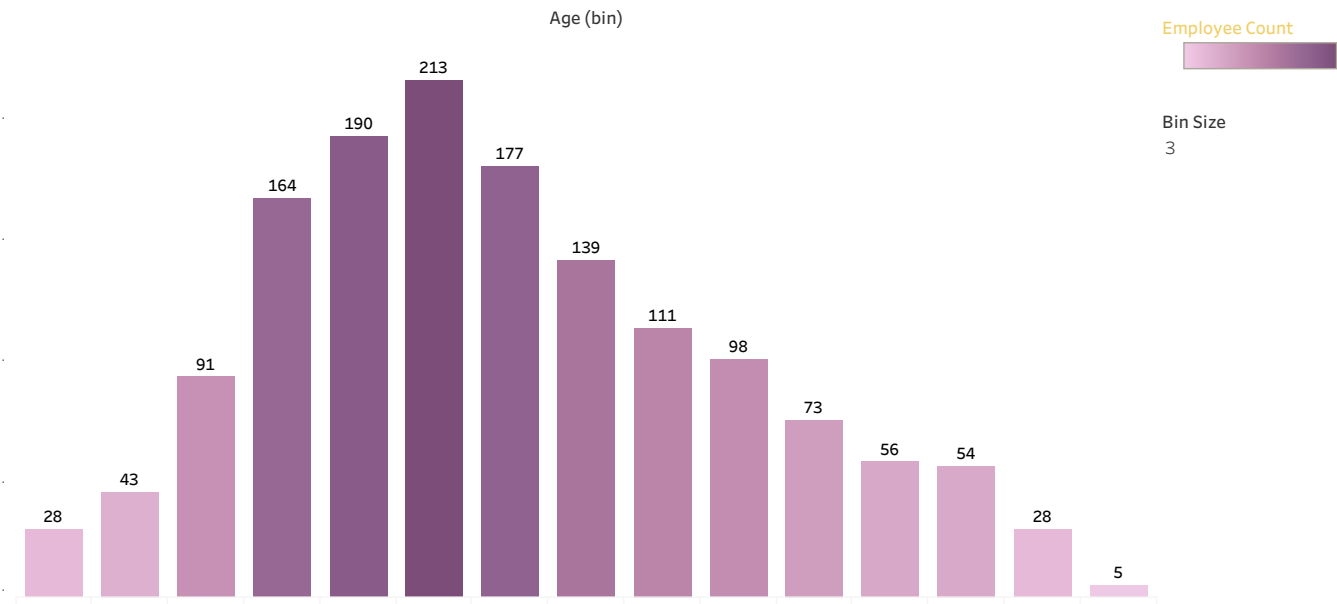
HR Analytics Storyline

R&D department has the highest no. of att..	The highest no. of employees i.e213 are ..	Employees are expected to be satisfi..	Modt if the attrition occurs in the field of li..	Males are expected to leave the organisatio..
---	--	--	---	---



HR Analytics Storyline

R&D department has the highest no. of att..	The highest no. of employees i.e213 are ..	Employees are expected to be satisfi..	Modt if the attrition occurs in the field of li..	Males are expected to leave the organisatio..
---	--	--	---	---



HR Analytics Storyline

R&D department has the highest no. of att..

The highest no. of employees i.e213 are ..

Employees are expected to be satisfi..

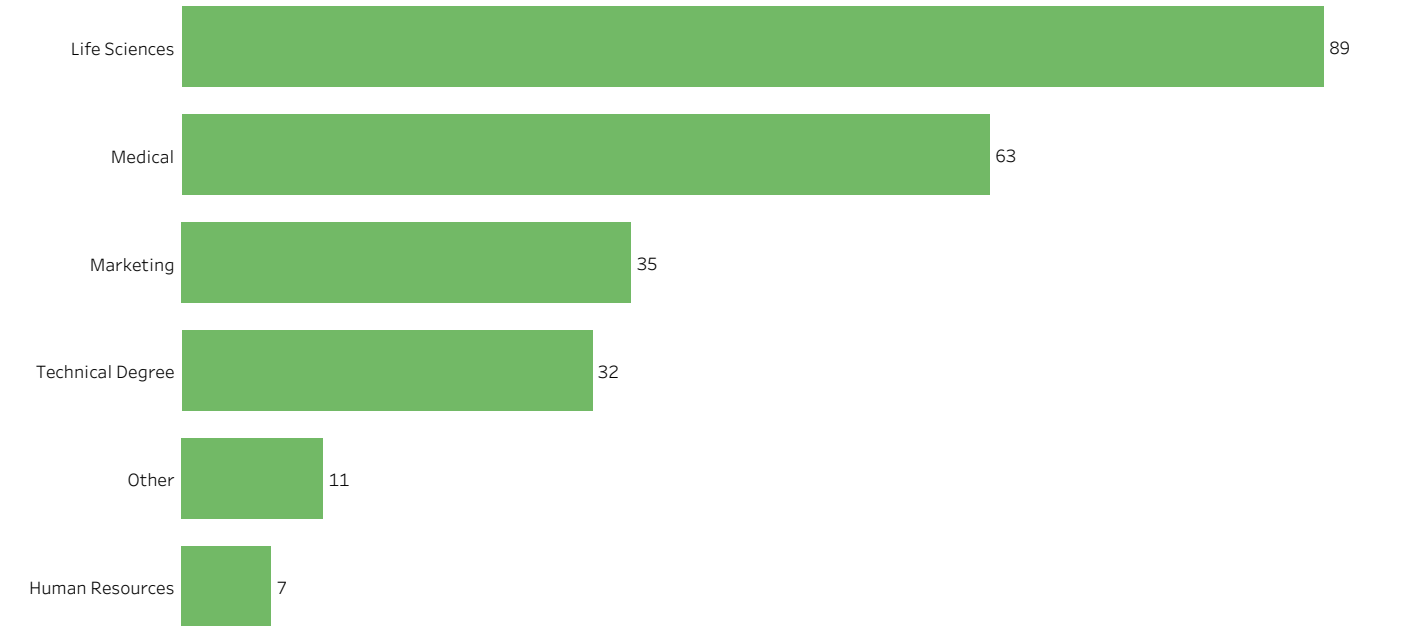
Modt if the attrition occurs in the field of li..

Males are expected to leave the organisatio..

Job Role	Job Satisfaction				Grand Total	Employee Count
	2	1	3	4		
Healthcare Representative	19	26	43	43	131	<div>10<div></div>112</div>
Human Resources	16	10	13	13	52	
Laboratory Technician	48	56	75	80	259	
Manager	21	21	27	33	102	
Manufacturing Director	32	26	49	38	145	
Research Director	16	15	27	22	80	
Research Scientist	53	54	90	95	292	
Sales Executive	54	69	91	112	326	
Sales Representative	21	12	27	23	83	
Grand Total	280	289	442	459	1,470	

HR Analytics Storyline

R&D department has the highest no. of att..	The highest no. of employees i.e213 are ..	Employees are expected to be satisfi..	Modt if the attrition occurs in the field of li..	Males are expected to leave the organisatio..
---	--	--	---	---



HR Analytics Storyline

R&D department has the highest no. of att..	The highest no. of employees i.e213 are ..	Employees are expected to be satisfi..	Modt if the attrition occurs in the field of li..	Males are expected to leave the organisatio..
---	--	--	---	---

