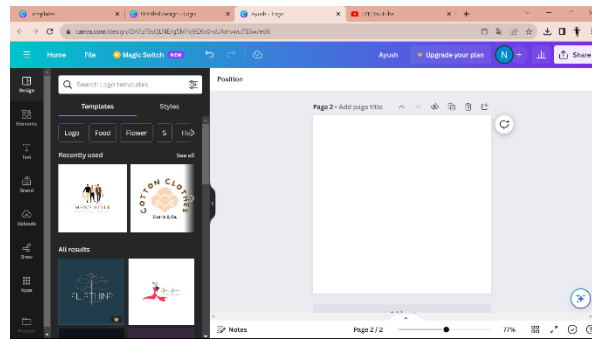


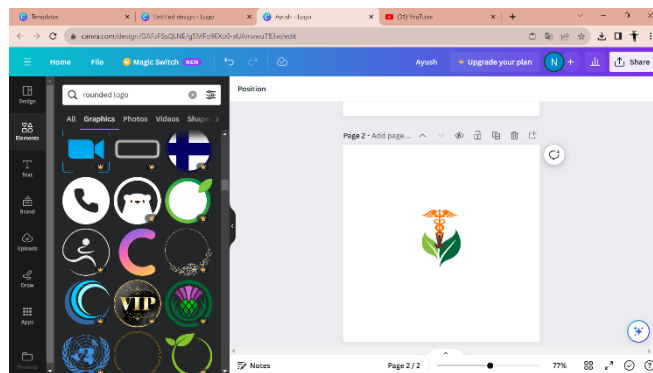
CREATING A BRAND LOGO USING CANVA

YouTube Link: <https://youtu.be/A3mOtWkU620>

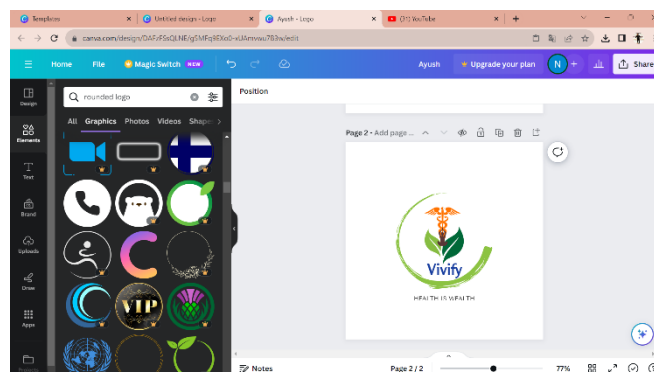
STEP – 1: Choosing template



STEP – 2: Choosing icons & elements



STEP – 3: Choosing Text Fonts & Finishing



Final Logo:



TEAM MEMBERS DETAILS:

S. No	Name	Department/Yr	College Name	NM Id
1.	Naveen. J	Chemical/IV	Agni College of Technology	596801878C2589FAA394A447C0D4B16D
2.	Sanjay. K	Chemical/IV	Agni College of Technology	4A4C922CFEA245599614320DD91CEB55
3.	Santhosh Sivan. G	Chemical/IV	Agni College of Technology	7910782F7B8BD099C894E0166B5DFF4C
4	Sunil Kumar. K	Chemical/IV	Agni College of Technology	F9DC736443AA5DC97D148FCF748B23EF