

Cucumber Report

28 Jan 2025, 4:31:41 pm

Start : Jan 28, 4:29:40.720 pm

End : Jan 28, 4:31:41.045 pm

Duration : 2 m 0.325 s

Features

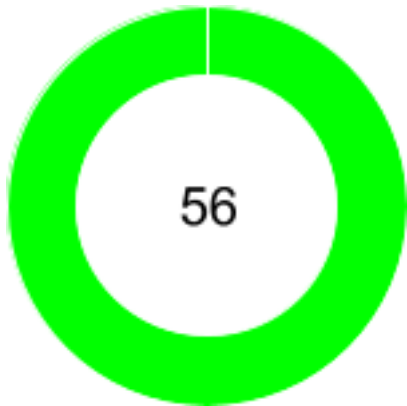
Scenarios

Steps

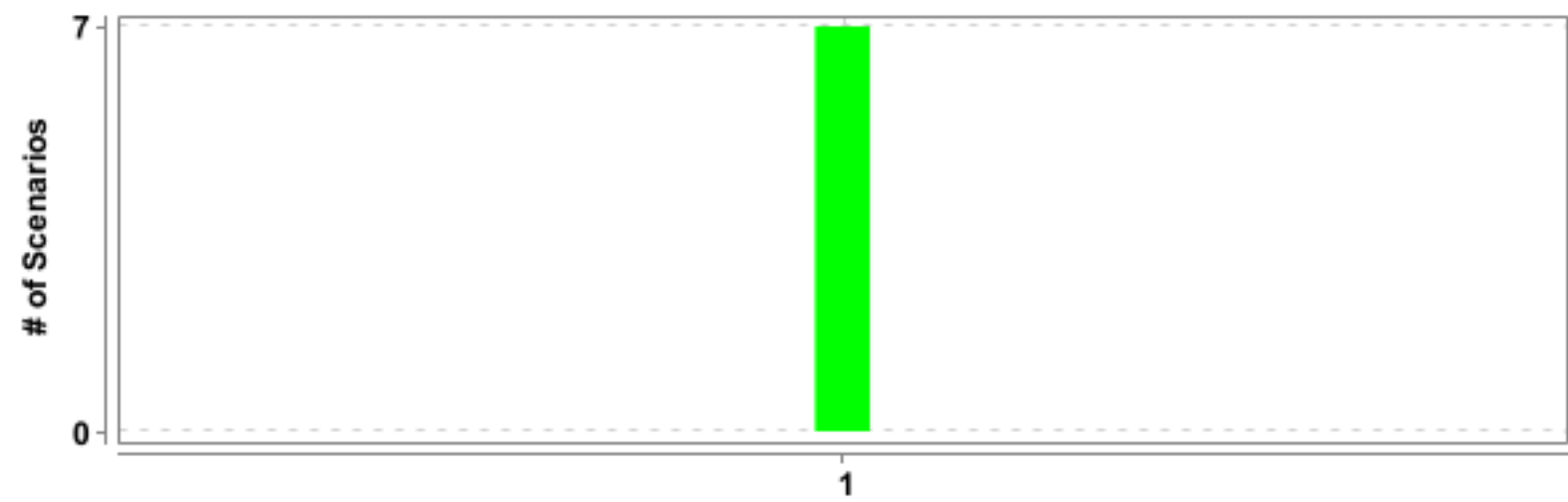
PASSED - 1
FAILED - 0
SKIPPED - 0

PASSED - 7
FAILED - 0
SKIPPED - 0

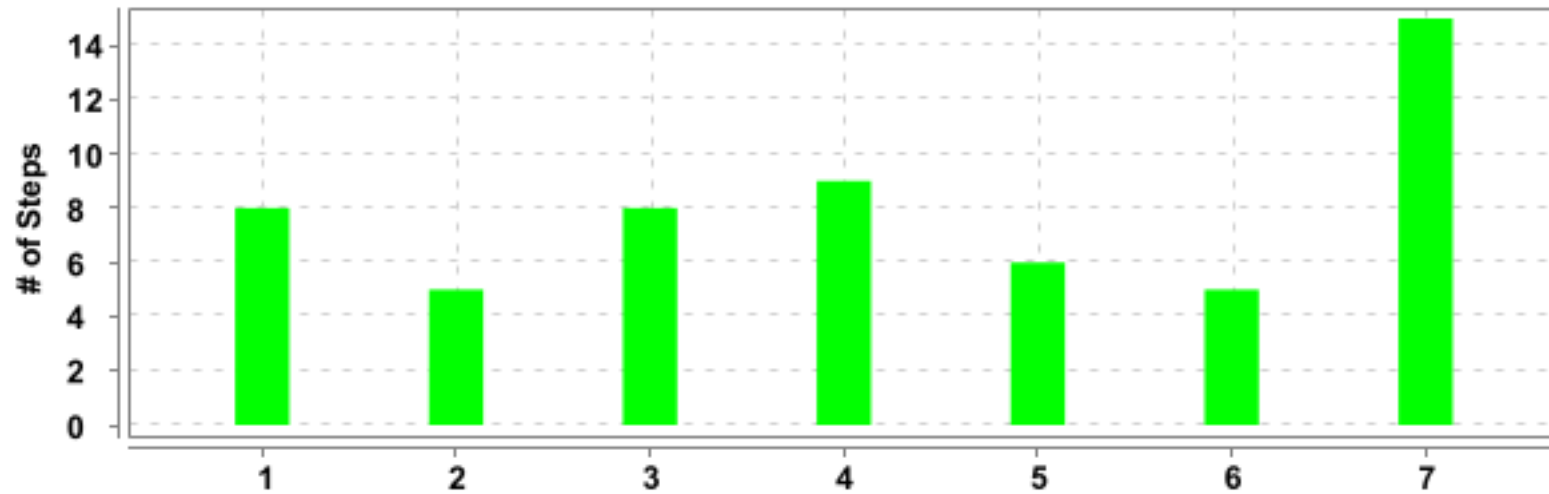
PASSED - 56
FAILED - 0
SKIPPED - 0



Feature		Scenario				Step			
Name	Duration	T	P	F	S	T	P	F	S
<u>Navia Online Trading Market Login</u>	2 m 0.325 s	7	7	0	0	56	56	0	0


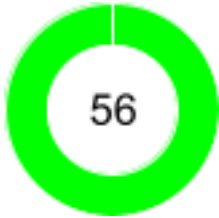


#	Feature Name	T	P	F	S	Duration
1	<u>Navia Online Trading Market Login</u>	7	7	0	0	2 m 0.325 s

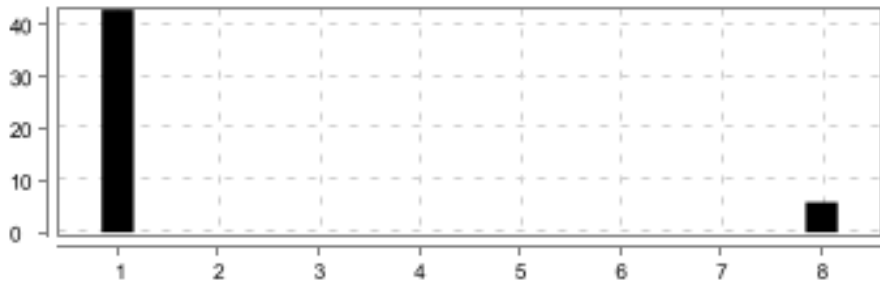



#	Feature Name	Scenario Name	T	P	F	S	Duration
1	<u>Navia Online Trading Market Login</u>	<u>Login Navia</u>	8	8	0	0	50.985 s
2		<u>Add Any Script and Verify</u>	5	5	0	0	36.722 s
3		<u>User Placing the Order</u>	8	8	0	0	6.123 s
4		<u>Modify Scrip and Verify</u>	9	9	0	0	8.112 s
5		<u>Cancel the Scrip</u>	6	6	0	0	2.051 s
6		<u>Payin add money in navia</u>	5	5	0	0	10.136 s
7		<u>Verify the Charts Changes in Different Minutes and Days</u>	15	15	0	0	6.149 s

Navia Online Trading Market Login

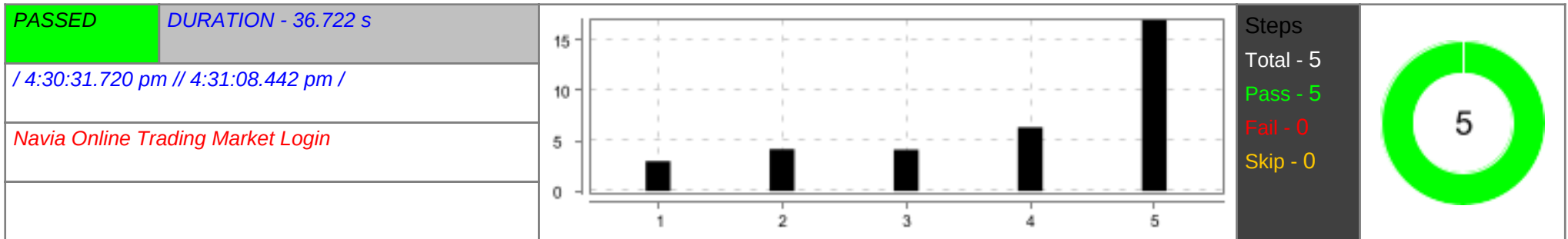
PASSED	DURATION - 2 m 0.325 s	Scenarios		Steps	
/ 4:29:40.720 pm // 4:31:41.045 pm /		Total - 7		Total - 56	
		Pass - 7		Pass - 56	
		Fail - 0		Fail - 0	
		Skip - 0		Skip - 0	

Login Navia

<div><div>PASSED</div><div>DURATION - 50.985 s</div></div>			<div>Steps</div> <div>Total - 8</div> <div>Pass - 8</div> <div>Fail - 0</div> <div>Skip - 0</div>	
/ 4:29:40.723 pm // 4:30:31.708 pm /				
Navia Online Trading Market Login				

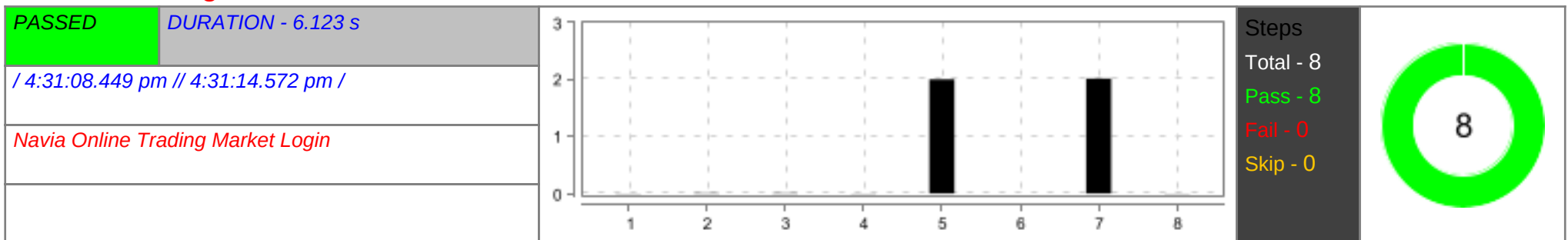
#	Step / Hook Details	Status	Duration
1	Given User Navigate to Navia	PASSED	42.887 s
2	When User Click login with client code	PASSED	0.001 s
3	And User Enter Client Code	PASSED	0.001 s
4	And User Enter Password	PASSED	0.000 s
5	And User Click Agree CheckBox	PASSED	0.000 s
6	And User Click Login button	PASSED	0.003 s
7	And User Click Otp Verification and enter manually	PASSED	0.001 s
8	And User Click Login Again	PASSED	5.829 s

Add Any Script and Verify



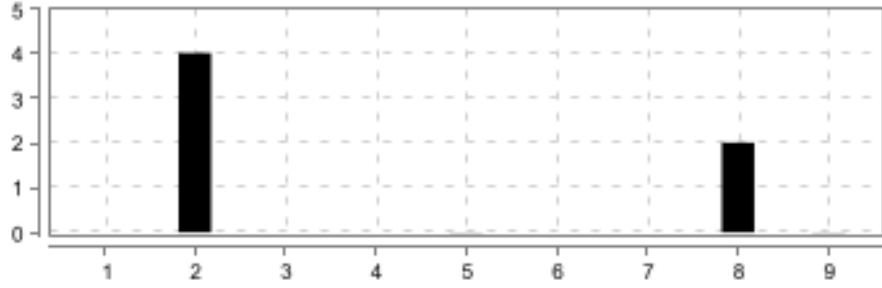

#	Step / Hook Details	Status	Duration
1	When Navigate to home page	PASSED	2.962 s
2	And User click the search box	PASSED	4.152 s
3	And User Search any "WIPRO" Scrip	PASSED	4.112 s
4	And User Mouse Over and Add a Script "WIPRO"	PASSED	6.338 s
5	And User POP Up Message Appear Verify POP UP	PASSED	16.992 s

User Placing the Order



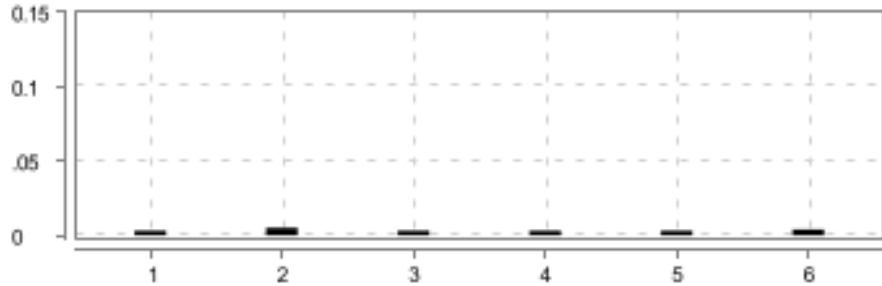

#	Step / Hook Details	Status	Duration
1	When Navigate to home page	PASSED	0.005 s
2	And User mouse the scrip Selected "WIPRO"	PASSED	0.008 s
3	And User Click the Buy scrip for Selected "WIPRO" Scrip	PASSED	0.007 s
4	And User Click Market then Limit	PASSED	0.006 s
5	And User Enter Amount in Price Text Box "4232"	PASSED	2.002 s
6	And User Click Buy	PASSED	0.000 s
7	And User Click Yes Popup	PASSED	2.015 s
8	Then Verify the Buy Scrip Notification Pop up	PASSED	0.006 s

Modify Scrip and Verify

<div>PASSED</div>	<div>DURATION - 8.112 s</div>	<div></div>	<div>Steps</div> <div>Total - 9</div> <div>Pass - 9</div> <div>Fail - 0</div> <div>Skip - 0</div>	<div></div>
<div>/ 4:31:14.579 pm // 4:31:22.691 pm /</div>				
<div>Navia Online Trading Market Login</div>				

#	Step / Hook Details	Status	Duration
1	When Navigate to home page	PASSED	0.003 s
2	And User Click Pending Orders	PASSED	4.014 s
3	And User Click Edit Icon for Selected Scrip "WIPRO"	PASSED	0.003 s
4	And User Click Modify	PASSED	0.003 s
5	And User Modify Quality	PASSED	0.004 s
6	And User Modify Price	PASSED	0.003 s
7	And User Click Update	PASSED	0.003 s
8	And User Click Yes in Pop up	PASSED	2.012 s
9	Then Verify the Modify Notification popup	PASSED	0.004 s

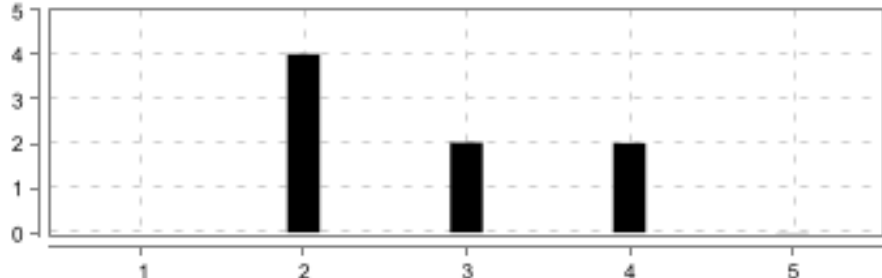

Cancel the Scrip

PASSED	DURATION - 2.051 s		Steps Total - 6 Pass - 6 Fail - 0 Skip - 0	
/ 4:31:22.698 pm // 4:31:24.749 pm /				
Navia Online Trading Market Login				

#	Step / Hook Details	Status	Duration
1	When Navigate to home page	PASSED	0.003 s
2	And User Click Pending Order	PASSED	0.005 s
3	And User Click Selected Scrip "WIPRO" Edit	PASSED	0.003 s

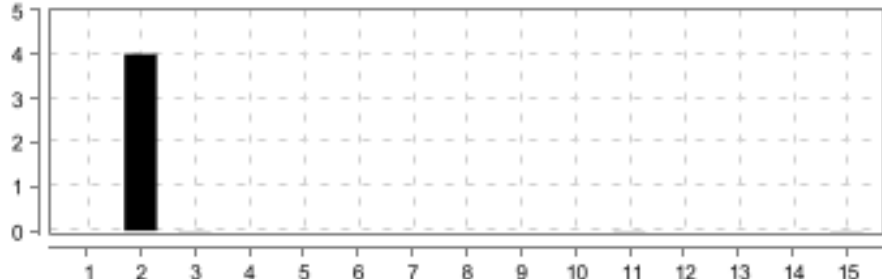
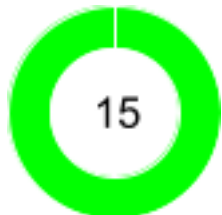
#	Step / Hook Details	Status	Duration
4	And User Click Cancel	PASSED	0.003 s
5	And User Click Yes for Confirmation	PASSED	0.003 s
6	Then User Verify the Cancellation Notification Popup	PASSED	0.004 s

Payin add money in navia

PASSED	DURATION - 10.136 s		Steps Total - 5 Pass - 5 Fail - 0 Skip - 0	
/ 4:31:24.754 pm // 4:31:34.890 pm /				
Navia Online Trading Market Login				

#	Step / Hook Details	Status	Duration
1	When Navigate to home page	PASSED	0.003 s
2	And User Click Add Money	PASSED	4.012 s
3	And User enter money in amount to add	PASSED	2.020 s
4	And User Choose Pay Using UPI	PASSED	2.010 s
5	And User Enter UPI/ID/Mobile Number and click pay now	PASSED	0.005 s

Verify the Charts Changes in Different Minutes and Days

PASSED	DURATION - 6.149 s		Steps Total - 15 Pass - 15 Fail - 0 Skip - 0	
/ 4:31:34.896 pm // 4:31:41.045 pm /				
Navia Online Trading Market Login				

#	Step / Hook Details	Status	Duration
1	When Navigate to home page	PASSED	0.003 s
2	And User Click the Watch List	PASSED	4.008 s

#	Step / Hook Details	Status	Duration
3	And User Select scrip "S&P BSE SENSEX"	PASSED	0.006 s
4	And User Click Watch List Again	PASSED	0.004 s
5	And User mouse over the scrip "Nifty 50"	PASSED	0.003 s
6	And User Click the Charts	PASSED	0.004 s
7	And User Click the Candles Icon	PASSED	0.004 s
8	And User Choose Candle "candle"	PASSED	0.003 s
9	And User Click the Mintues	PASSED	0.003 s
10	And User Choose One Minute	PASSED	0.004 s
11	And Verify One Minute Feed Connection Value and Wait One Minute Very Feed Connection Changes	PASSED	0.005 s
12	And User Click the Five Minute	PASSED	0.004 s
13	And Verify Five Minute Feed Connection Valuebb	PASSED	0.004 s
14	And User Click One Day	PASSED	0.004 s
15	And Verify One Day Feed Connection Value and Wait One Minute Very Feed Connection Changes	PASSED	0.005 s