

ATHLETE REGISTRATION

4 Simple Steps to Register for SFA Mumbai 2017

1

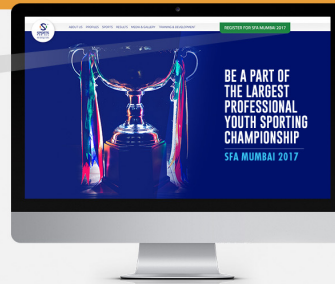
Log on to: www.sfanow.in

Click on: SFA MUMBAI 2017 > COLLEGE-REGISTER

SFA MUMBAI 2017

COLLEGE


REGISTER



2

Click on:

'Athlete Registration'



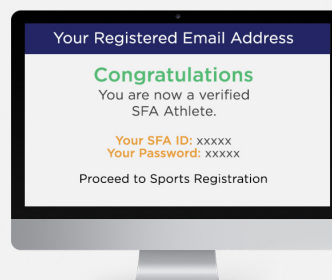
- Fill Form
- Upload Photo ID
- Make Payment ₹400
- Submit Form For Verification

*If your college does not register by 30th Sept, your application will fall under the unregistered school's athlete category and an additional fee of ₹400 will be levied.

3

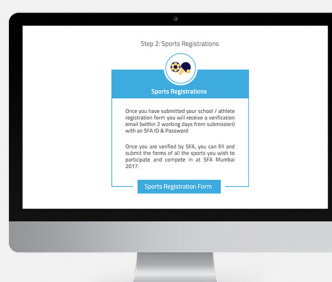
A confirmation email will be sent with your unique SFA ID and Password

Email may take upto 2 working days



4

Log on to: sfanow.in > SFA MUMBAI 2017 > Register > Select 'Sports Registration*'



- Enter SFA ID
- Enter Password
- Choose Sports
- Submit Form

*Registered Athletes will be notified by an email once Sports Registration is open.

For any queries reach us on: info@sfanow.in | +91 70456 84365/66/67

COLLEGE REGISTRATION

4 Simple Steps to Register for SFA Mumbai 2017

1

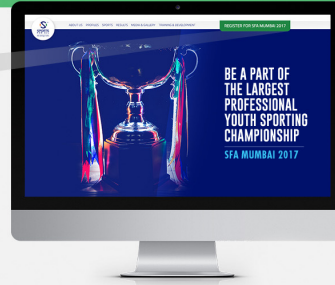
Log on to: www.sfanow.in

Click on: SFA MUMBAI 2017 > COLLEGE-REGISTER

SFA MUMBAI 2017


COLLEGE

REGISTER



2

Click on:
'College Registration'

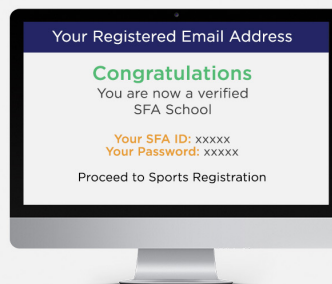


- Fill Form
- Make Payment ₹2500
- Submit Form For Verification

3

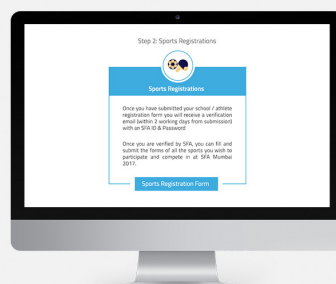
You will receive a verification call followed by a confirmation email with your SFA ID & Password

Email may take upto
2 working days



4

Log on to: sfanow.in > SFA MUMBAI 2017 >
Register > Select 'Sports Registration*'



- Enter SFA ID
- Enter Password
- Choose Sports
- Select Team/Athletes
- Submit Form

*Registered Schools will be notified by an email once Sports Registration is open.

For any queries reach us on: info@sfanow.in | +91 70456 84365/66/67