

Credit Card Customer Report

Revenue

57M

Income

588M

Total Interest

8M

CSS

3.19

Q4

Q2

Q3

Q1

week_start_date

All

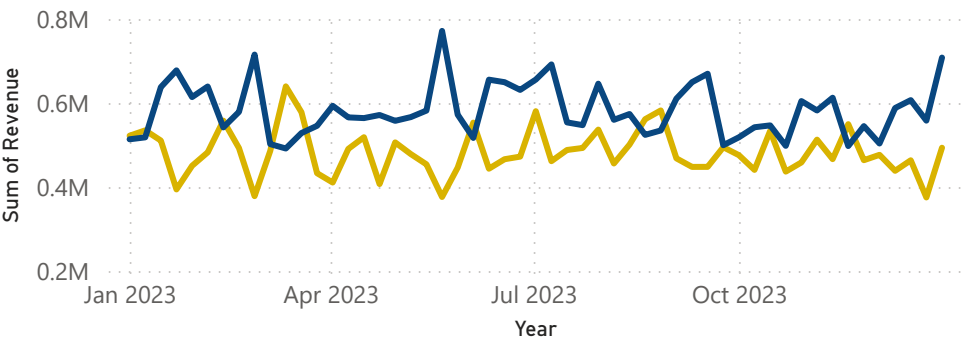
M

31M

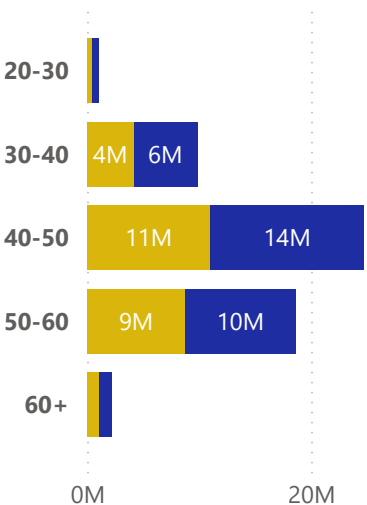
F

26M

Revenue by Week



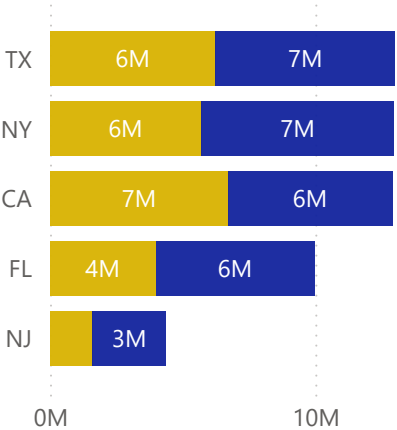
Revenue by Age Group



customer_job	Sum of Revenue	Sum of income	Sum of interest_earned
Retirees	4617448	49619308	641692
Blue-collar	7040606	73516911	967751
Selfemployeed	8542826	77659931	1141510
Govt	8335534	90834727	1182231
White-collar	10283124	105618475	1464691
Businessman	17697472	190350431	2584604
Total	56517011	587599783	7982480

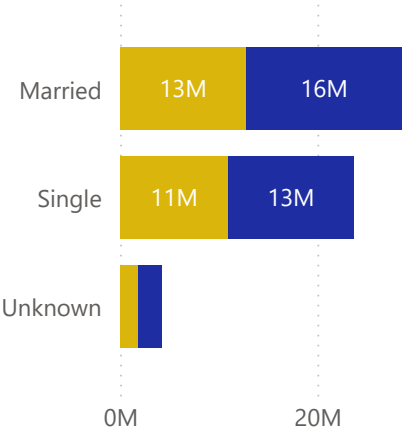
Top 5 States

gender ● F ● M



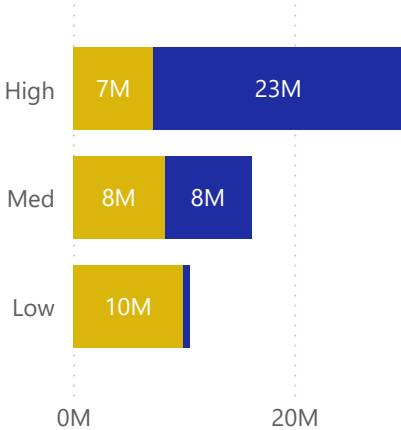
Revenue by MaritalStatus

gender ● F ● M



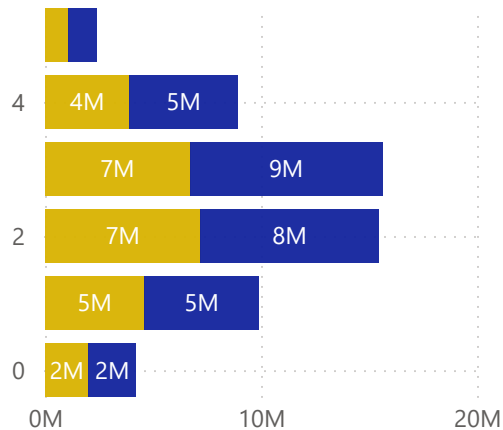
Revenue by IncomeGroup

gender ● F ● M



Revenue by Dependent

gender ● F ● M



Revenue by Education

gender ● F ● M

