

FILTER PANEL

Outlet Location Type

All

Outlet Size

All

Item Type

All

-Navneet Sinha

\$1.20M

TOTAL SALES



141

AVG SALES



8523

NO OF ITEMS



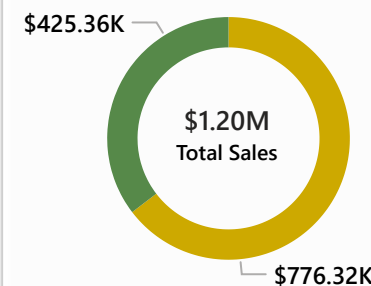
3.9

AVG RATING



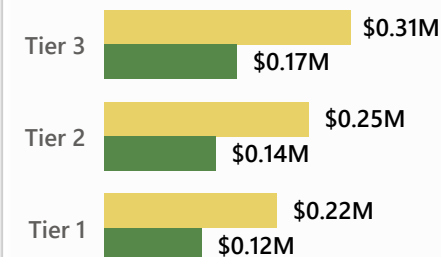
FAT CONTENT

Low Fat Regular

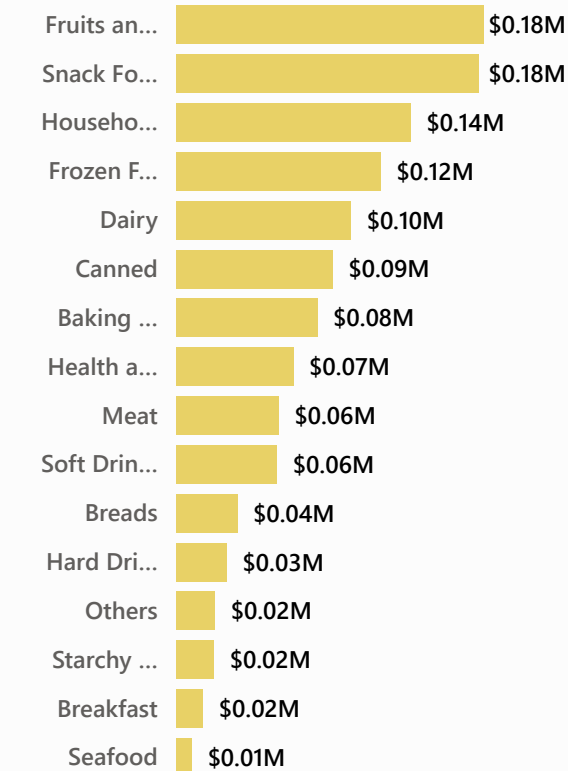


FAT BY OUTLET

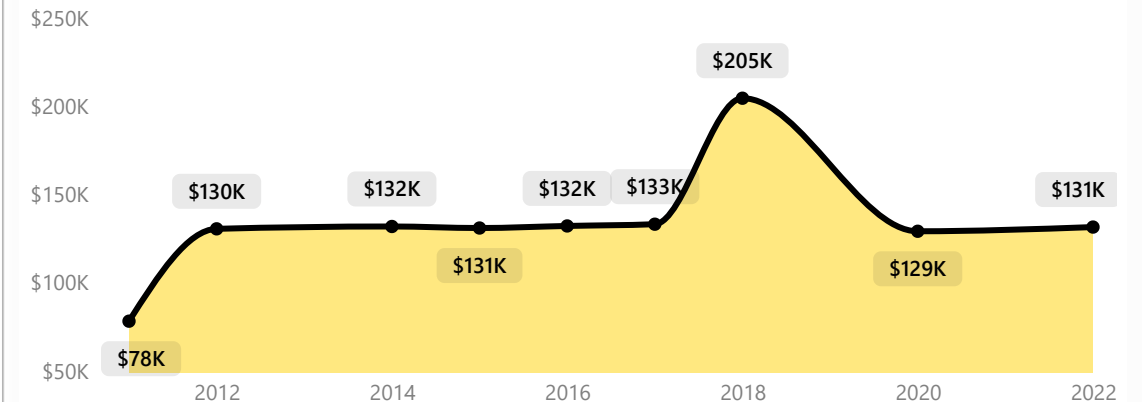
Low Fat Regular



ITEM TYPE

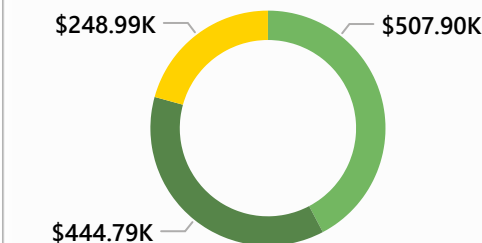


OUTLET ESTABLISHMENT

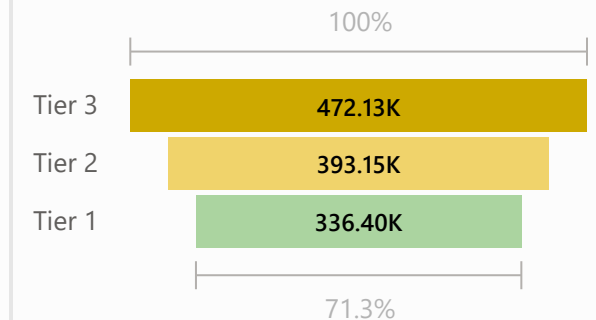


OUTLET SIZE

Medium Small High



OUTLET LOCATION



OUTLET TYPE

Outlet Type	Total Sales	No of Items	Avg Sales	Avg Rating	Item Visibility
Supermarket Type2	\$131.48K	928	142	4	56.62
Grocery Store	\$151.94K	1083	140	4	113.57
Supermarket Type1	\$787.55K	5577	141	4	338.65
Supermarket Type3	\$130.71K	935	140	4	54.80