

Madhav Ecommerce Sales Dashboard

438K

Sum of Amount

5615

Sum of Quantity

37K

Sum of Profit

121K

Sum of AOV

State

All

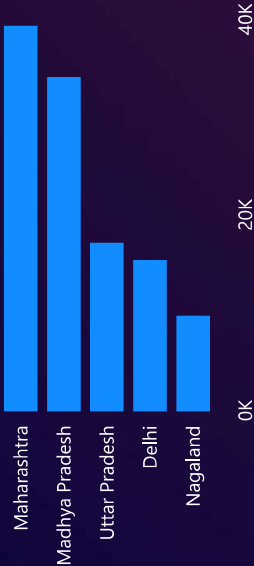
Qtr 1

Qtr 2

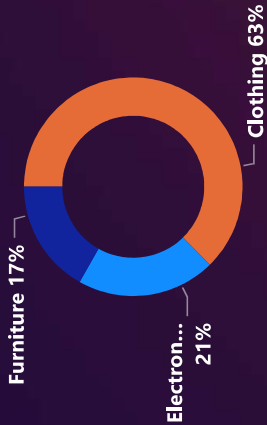
Qtr 3

Qtr 4

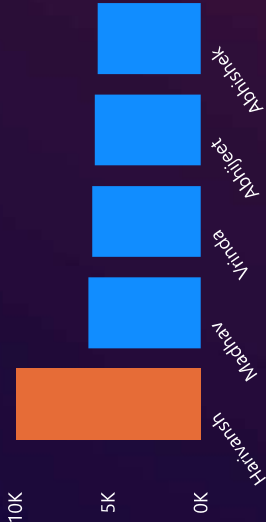
Sum of Amount by State



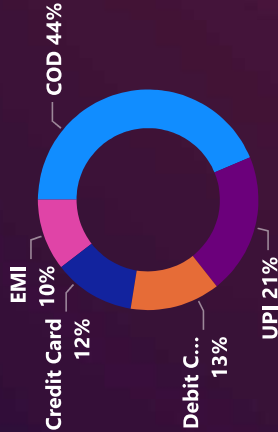
Sum of Quantity by Category



Sum of Amount by Customer name



Sum of Quantity by PaymentMode



Profit by Month



Sum of Profit by Sub-Category

