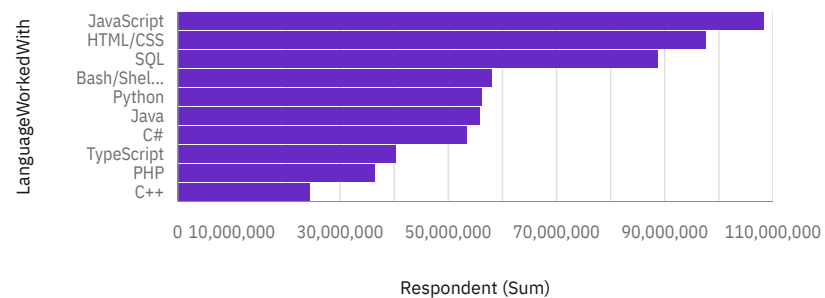


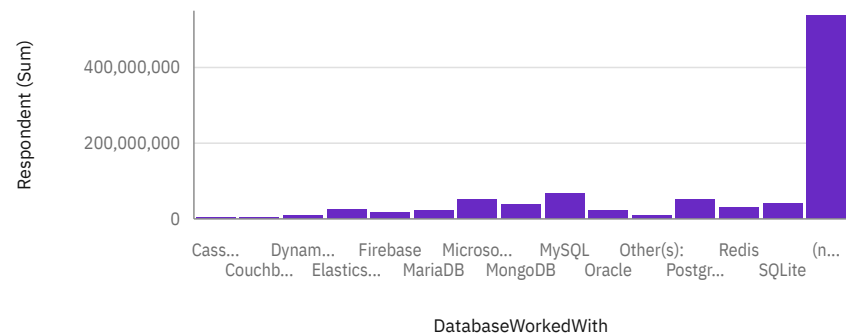
## Current Technology Usage

Respondent by LanguageWorkedWith

1



Respondent by DatabaseWorkedWith



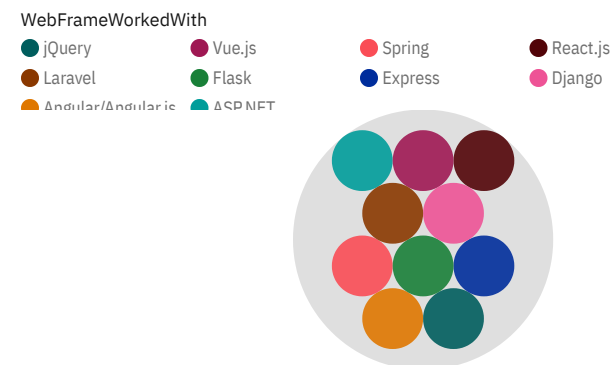
PlatformWorkedWith

2



WebFrameWorkedWith hierarchy colored by WebFrameWorkedWith

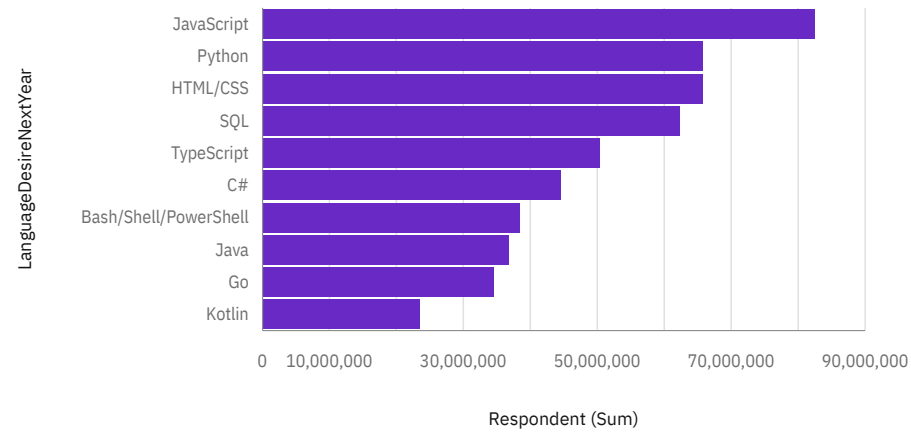
3



## Future Technology Trend

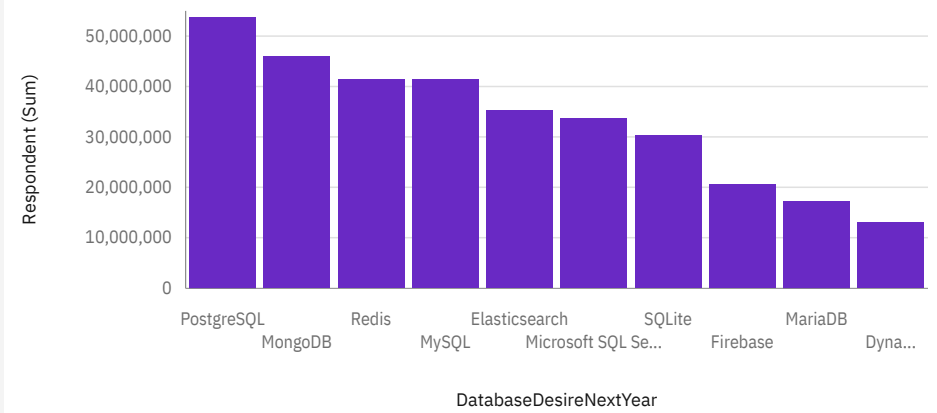
Respondent by LanguageDesireNextYear

4




Respondent by DatabaseDesireNextYear

5



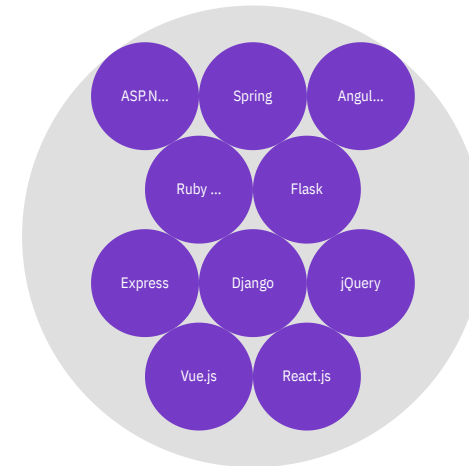
Respondent for DatabaseDesireNextYear hierarchy

6



WebFrameDesireNextYear

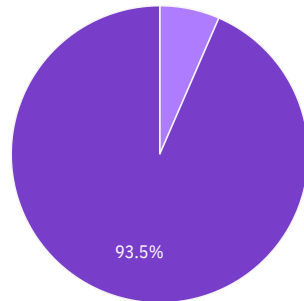
7



## Demographics

Respondent by Gender

Gender  
 Woman Man

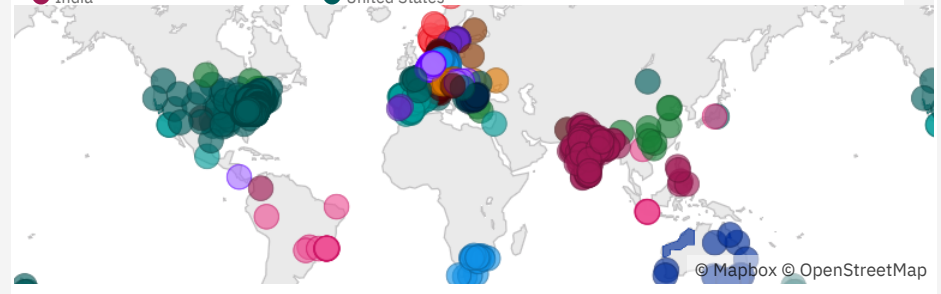


8

Country for Country and Respondent regions

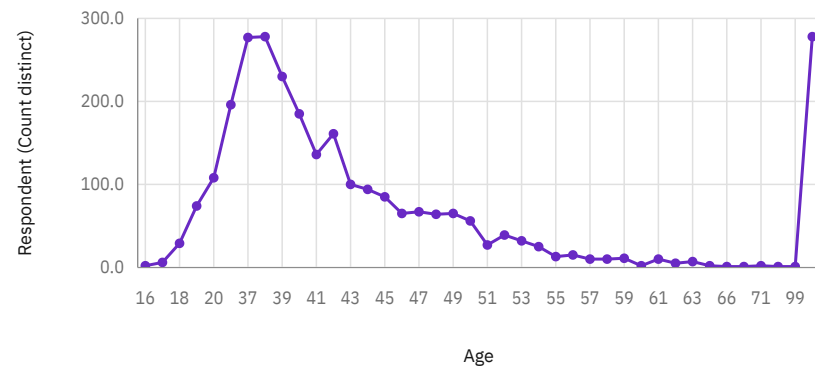
Country  
 Australia  
 Israel  
 India

Brazil  
 Serbia  
 United States



9

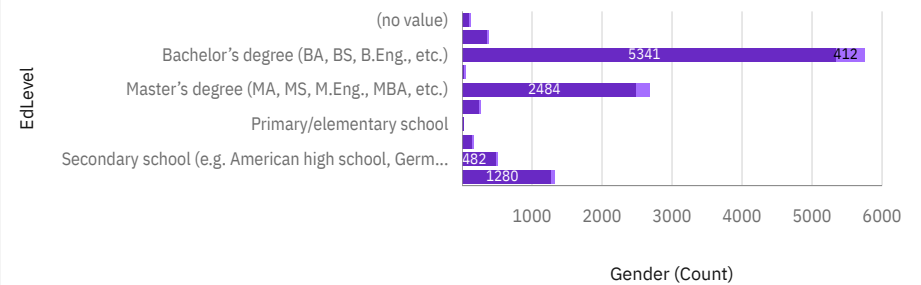
Respondent by Age



10

Gender by EdLevel colored by Gender

Gender  
 Man Woman



11

**Filter(s) applied to the visualization(s):****Widget 1**

LanguageWorkedWith Filter condition

LanguageWorkedWith Top 10 by Respondent

**Widget 2**

PlatformWorkedWith Filter condition

PlatformWorkedWith Top 10 by Respondent

**Widget 3**

WebFrameWorkedWith Filter condition

WebFrameWorkedWith Top 10 by Respondent

**Widget 4**

LanguageDesireNextYear Filter condition

LanguageDesireNextYear Top 10 by Respondent

**Widget 5**

DatabaseDesireNextYear Filter condition

DatabaseDesireNextYear Top 10 by Respondent

**Widget 6**

DatabaseDesireNextYear Filter condition

**Widget 7**

WebFrameDesireNextYear Filter condition

WebFrameDesireNextYear Top 10 by Respondent

**Widget 8**

Gender Includes: Man, Woman

**Widget 9**

Gender Includes: Man, Woman

**Widget 10**

Respondent Between 1 and 300

Gender Includes: Man, Woman

**Widget 11**

Gender Includes: Man, Woman

Gender Includes: Man, Woman