

# E-COMMERCE SALES DASHBOARD

129K

TotalOrder

₹ 71.78M

TotalSalesRevenue

557

AverageOrderValue

20K

TotalCancelledOrders

117K

TotalQuantity

Status

☐ Qtr 1

☐ Qtr 2

☐ Qtr 3

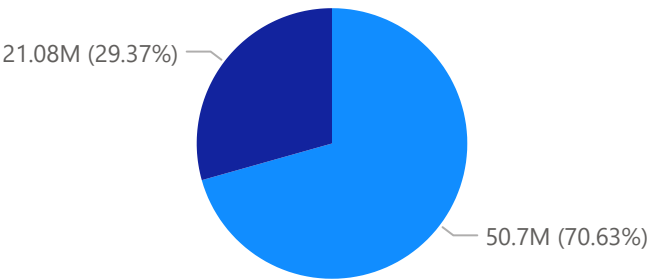
Status

☐ Cancelled

☐ Shipped

☐ Unshipped

Fulfilment - Amazon v/s Merchant

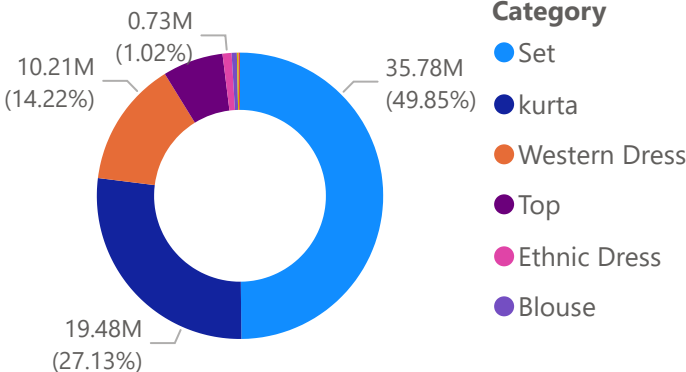


fulfilled-by

Amazon

Easy Ship

Sales by Category



Category

Set

kurta

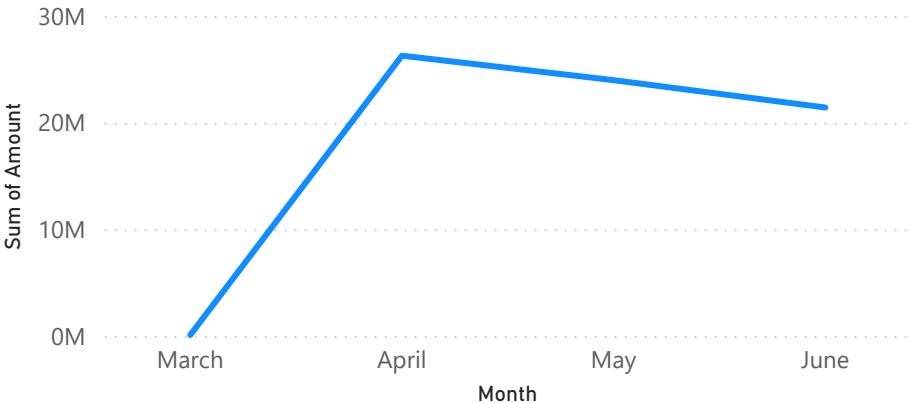
Western Dress

Top

Ethnic Dress

Blouse

Revenue by Month



Sum of Amount

March

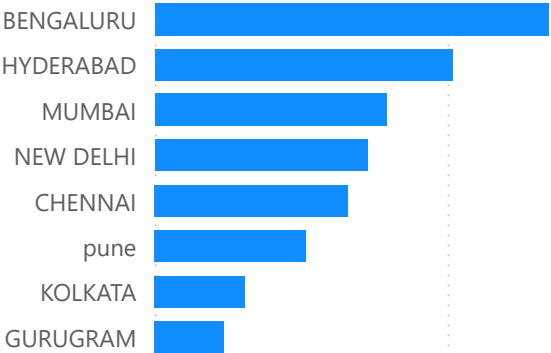
April

May

June

Month

Top Cities by Sales



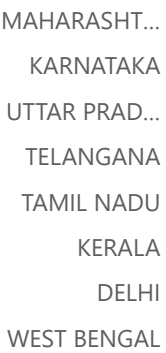
ship-city

0M

5M

Sum of Amount

TotalCancelledOrders by state



ship-state

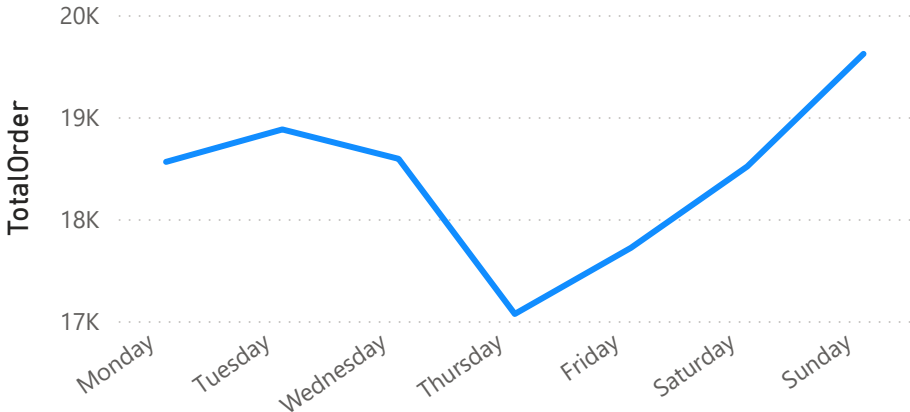
0K

2K

4K

TotalCancelledOrders

Sales by Weekday



TotalOrder

Monday

Tuesday

Wednesday

Thursday

Friday

Saturday

Sunday

WeekdayName