

BANK LOAN REPORT | SUMMARY



SUMMARY

OVERVIEW

DETAILS

State

All

Grade

All

Purpose

All

Total Loan Application

38.6K

MTD

4.3K

MOM

6.9%

Total Funded Amount

\$435.8M

MTD

\$54.0M

MOM

13.0%

Total Amount Received

\$473.1M

MTD

\$58.1M

MOM

15.8%

Average Interest Rate

12.0%

MTD

12.4%

MOM

3.5%

Average DTI

13.3%

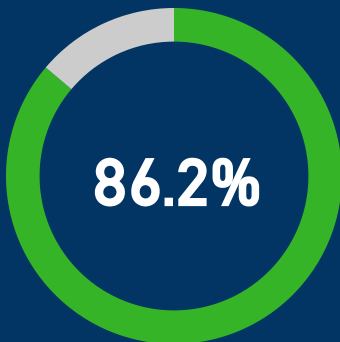
MTD

13.7%

MOM

2.7%

Good Loan Issued



Good Loan Applications

33.2K

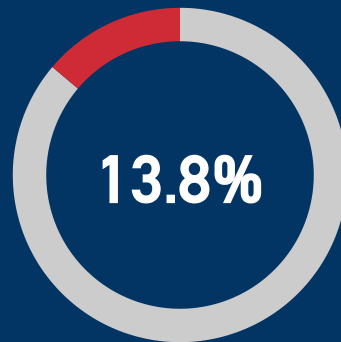
Good Loan Funded Amount

\$370.2M

Good Loan Amount Received

\$435.8M

Bad Loan Issued



Bad Loan Applications

5.3K

Bad Loan Funded Amount

\$65.5M

Bad Loan Amount Received

\$37.3M

LOAN STATUS

loan status	Total Amount Received	Total Funded Amount	Total Loan Applications	MTD Funded Amount	MTD Total Amount Received	Avg intrest rate	Avg DTI
Fully Paid	\$41,15,86,256	\$35,13,58,350	32145	\$4,13,02,025	\$4,78,15,851	11.64%	13.17%
Charged Off	\$3,72,84,763	\$6,55,32,225	5333	\$87,32,775	\$53,24,211	13.88%	14.00%
Current	\$2,41,99,914	\$1,88,66,500	1098	\$39,46,625	\$49,34,318	15.10%	14.72%
Grand Total	\$47,30,70,933	\$43,57,57,075	38576	\$5,39,81,425	\$5,80,74,380	12.05%	13.33%

BANK LOAN REPORT | OVERVIEW



SUMMARY

OVERVIEW

DETAILS

Select Measure

Total Loan Applicati... ▾

State

All ▾

Grade

All ▾

Purpose

All ▾

Total Loan Application

38.6K

MTD

4.3K

MOM

6.9%

Total Funded Amount

\$435.8M

MTD

\$54.0M

MOM

13.0%

Total Amount Received

\$473.1M

MTD

\$58.1M

MOM

15.8%

Average Interest Rate

12.0%

MTD

12.4%

MOM

3.5%

Average DTI

13.3%

MTD

13.7%

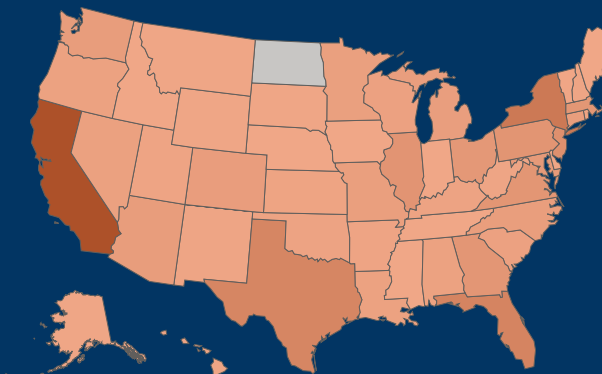
MOM

2.7%

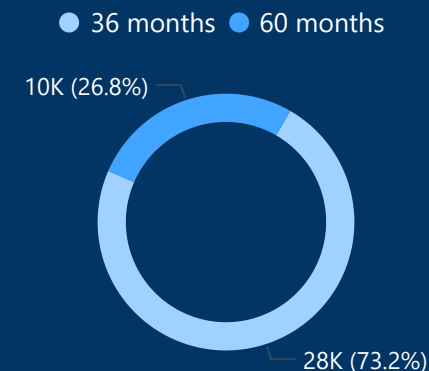
Total Loan Applications by Month



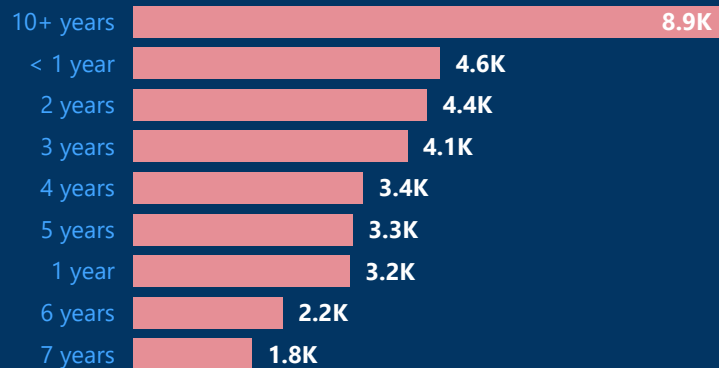
Total Loan Applications by state



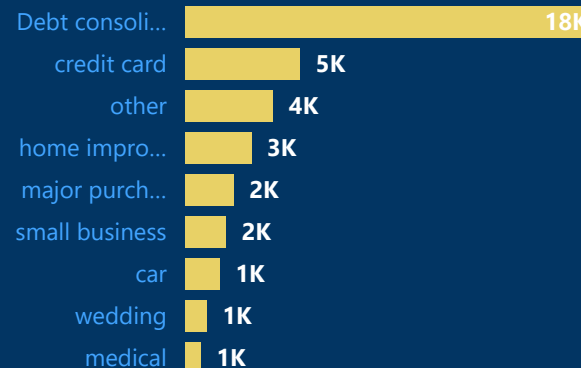
Total Amount Received by Term



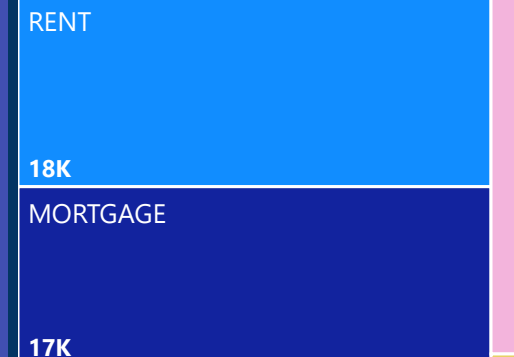
Total Loan Applications by Employee Length



Total Loan Applications by purpose



Total Loan Applications by Home Ownership



BANK LOAN REPORT | DETAILS



SUMMARY

OVERVIEW

DETAILS

State

Multiple selections

Grade

E

Purpose

Debt consolidation

Total Loan Application

1532

MTD 0.2K

MOM 14.3%

Total Funded Amount

\$26.5M

MTD \$3.3M

MOM 20.1%

Total Amount Received

\$29.6M

MTD \$3.7M

MOM 21.7%

Average Interest Rate

17.8%

MTD 18.5%

MOM 1.0%

Average DTI

15.1%

MTD 15.1%

MOM 0.2%

id	Purpose	Home Ownership	Grade	Sub Grade	Issue Date	Funded Amount	Intrest Rate	Installment	Amount Received
1069410	Debt consolidation	RENT	E	E4	11 December 2021	\$21,000	0.20	555.33	\$18,319
1068179	Debt consolidation	RENT	E	E4	11 December 2021	\$28,000	0.20	312.04	\$12,173
1068090	Debt consolidation	RENT	E	E4	11 December 2021	\$16,000	0.20	423.11	\$22,286
1068082	Debt consolidation	MORTGAGE	E	E3	11 December 2021	\$21,600	0.19	565.32	\$27,587
1066706	Debt consolidation	MORTGAGE	E	E5	11 December 2021	\$29,500	0.20	786.51	\$45,755
1066155	Debt consolidation	MORTGAGE	E	E1	11 December 2021	\$35,000	0.19	690.56	\$28,062
1065674	Debt consolidation	RENT	E	E3	11 December 2021	\$8,200	0.19	214.62	\$11,909
1065649	Debt consolidation	RENT	E	E1	11 December 2021	\$25,000	0.19	643.58	\$25,775
1065142	Debt consolidation	RENT	E	E2	11 December 2021	\$25,000	0.19	648.93	\$33,698
1063393	Debt consolidation	OWN	E	E5	11 December 2021	\$35,000	0.20	619.88	\$3,094
1063001	Debt consolidation	OWN	E	E2	11 December 2021	\$6,000	0.19	155.75	\$8,951
1062851	Debt consolidation	RENT	E	E5	11 December 2021	\$8,000	0.20	213.29	\$8,505
1062818	Debt consolidation	MORTGAGE	E	E1	11 December 2021	\$20,000	0.19	514.86	\$22,958
1062612	Debt consolidation	RENT	E	E3	11 December 2021	\$18,550	0.19	303.60	\$16,081
1062257	Debt consolidation	RENT	E	E3	11 December 2021	\$22,200	0.19	818.49	\$9,175
1062102	Debt consolidation	MORTGAGE	E	E2	11 December 2021	\$25,000	0.19	448.41	\$23,720
1061842	Debt consolidation	RENT	E	E2	11 December 2021	\$20,000	0.19	324.47	\$15,414
1061788	Debt consolidation	OWN	E	E5	11 December 2021	\$20,000	0.20	533.23	\$16,063
1061772	Debt consolidation	RENT	E	E5	11 December 2021	\$12,000	0.20	237.29	\$13,908