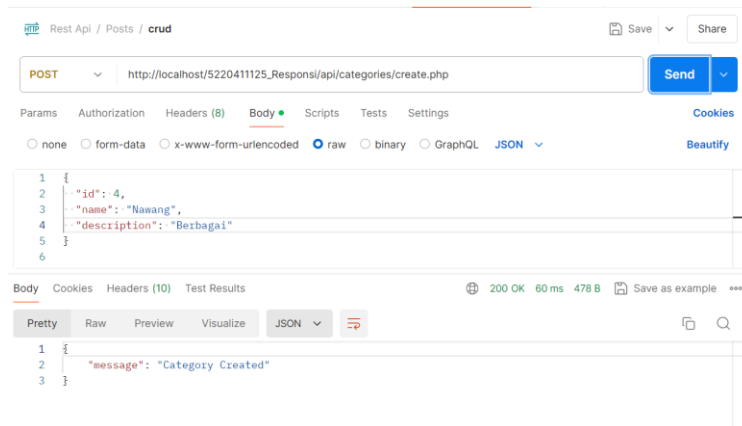
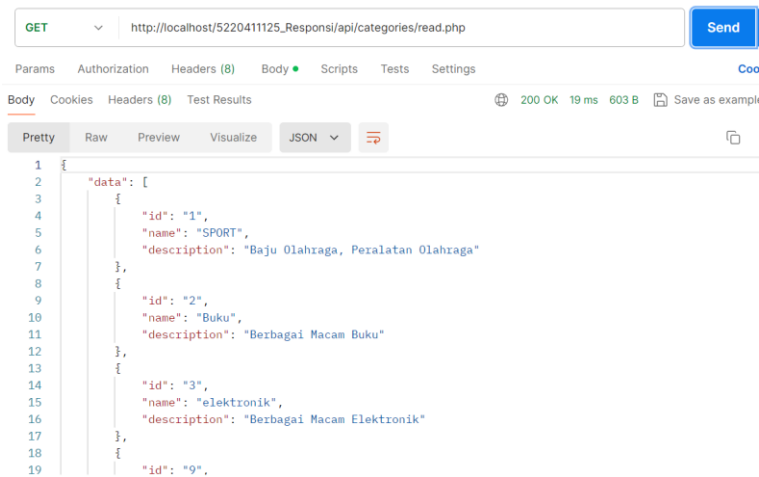


Test Api postman pada categories

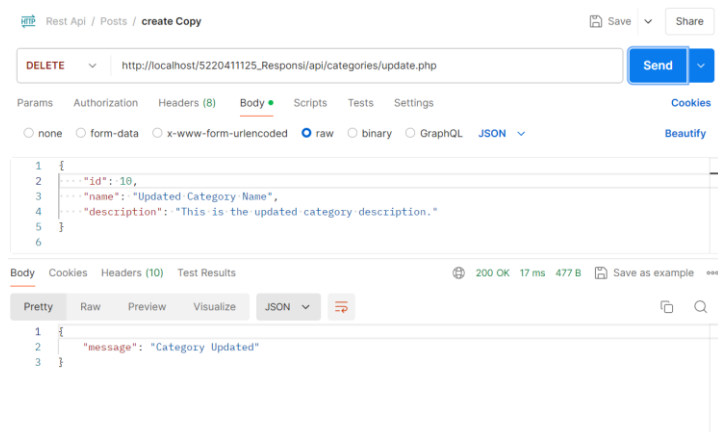
- Create data pada categories



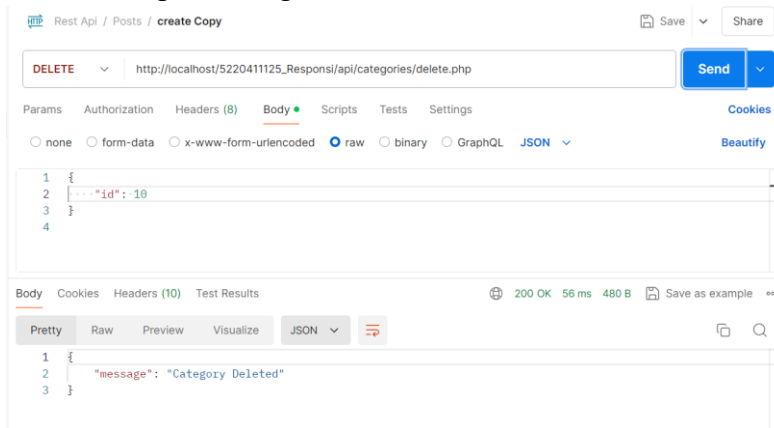
- Read data pada categories



- Update data pada categories

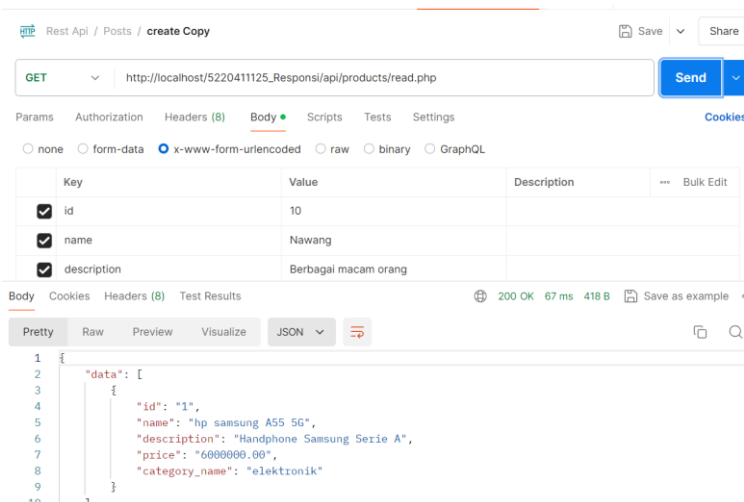


- Delete data pada categories

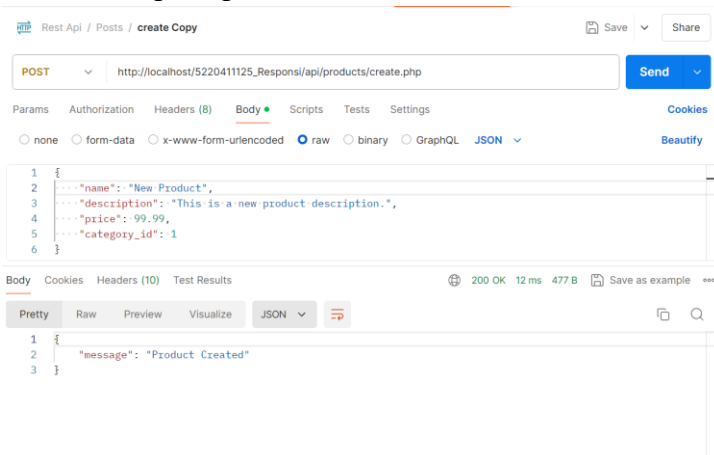


Test Api Postman Pada Products

- Read data pada products



- Create data pada products



- Update data pada products

The screenshot shows the Rest Client interface for a PUT request. The URL is `http://localhost/5220411125_Respons/api/products/update.php`. The request body is a JSON object:

```
{  "id": 1,  "name": "Updated Product Name",  "description": "This is the updated product description.",  "price": 199.99,  "category_id": 2}
```

. The response is a JSON object:

```
{  "message": "Product Updated"}
```

. The status is 200 OK, 27 ms, 476 B.

- Delete data pada products

The screenshot shows the Rest Client interface for a DELETE request. The URL is `http://localhost/5220411125_Respons/api/products/delete.php`. The request body is a JSON object:

```
{  "id": 1}
```

. The response is a JSON object:

```
{  "message": "Product Deleted"}
```

. The status is 200 OK, 55 ms, 479 B.