

Shark Tank US Dataset Dashboard

Total Seasons

14

Total Episodes

1,274

Average Overall US Viewership (in millions)

5.14

Total Deal Amount

\$226.49M

Pitchers Gender

Record Count

Male

703

Female

330

Mixed Team

234

1 - 4 / 4

<

>

Industry

Total Episodes

Food and Beverage

276

Lifestyle/Home

228

Fashion/Beauty

217

Children/Education

118

Fitness/Sports/Outdoors

113

Health/Wellness

65

Software/Tech

65

Pet Products

51

Business Services

37

Media/Entertainment

24

Uncertain/Other

18

Automotive

17

Electronics

15

Travel

11

1 - 16 / 16

<

>

Sharks

Total Investment Amount

Mark Cuban

\$59,424,333.33

Lori Greiner

\$43,243,333.33

Robert Herjavec

\$35,397,332.67

Kevin O Leary

\$28,167,500

Daymond John

\$20,249,833.33

Barbara Corcoran

\$17,715,000

1 - 6 / 6

<

>

Number of sharks in deal

Got Deal

1

568

2

171

3

17

5

6

4

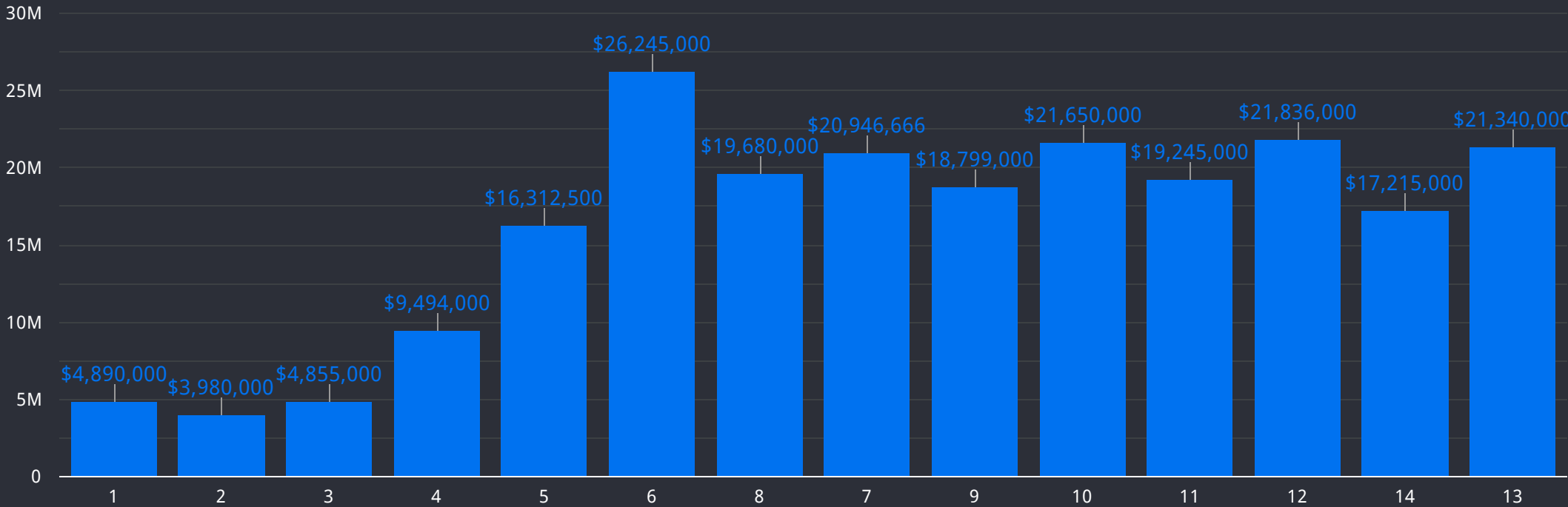
3

1 - 5 / 5

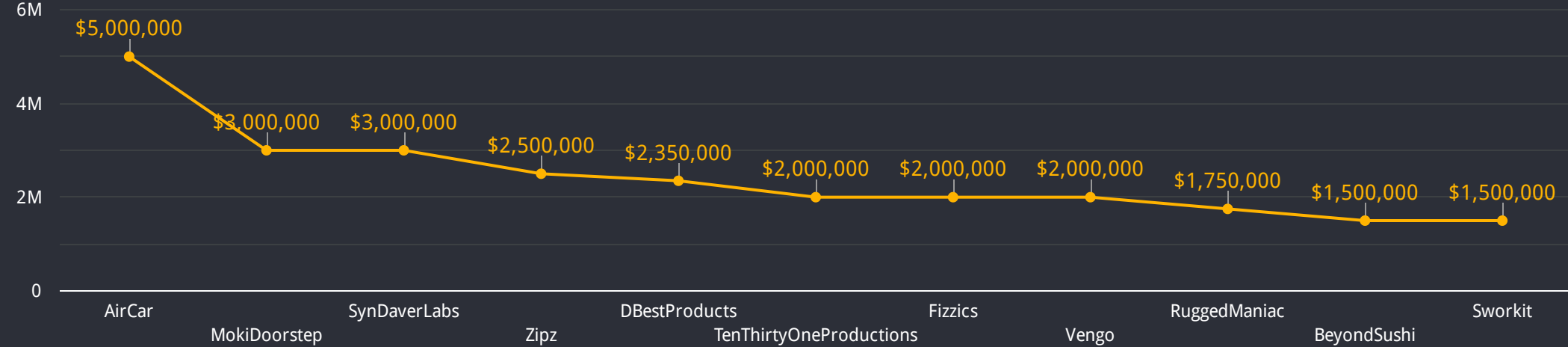
<

>

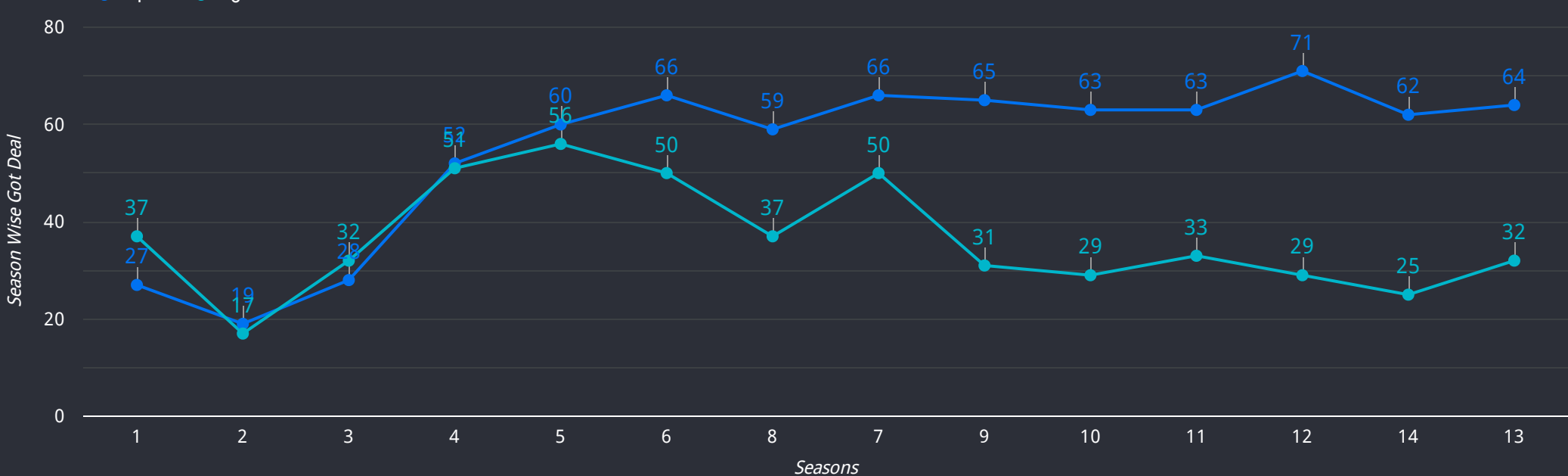
Season Wise Total Deal Amount



Startup With Highest Investment



Season Wise Number of Deals Finalised



Industry

Total Deal Amount

Food and Beverage

51,201,000

Lifestyle/Home

37,170,000

Fashion/Beauty

28,407,500

Fitness/Sports/Outdoors

20,830,000

Health/Wellness

17,665,000

Children/Education

16,121,666

Software/Tech

11,185,000

Pet Products

7,224,000

Media/Entertainment

7,150,000

1 - 16 / 16

<

>

Season Wise Average TRP Ratings (In Millions)

