

HR ANALYTICS DASHBOARD

Sales

No. Of Employee

446

Attrition

92

Attrition Rate

20.63%

Avg. Age

37

Avg Salary

7.0K

Avg. work years

7.3

Attrition by Gender

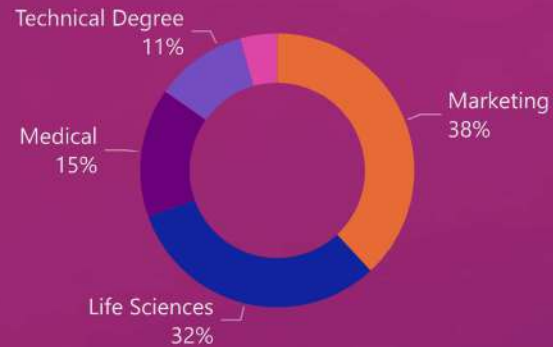
Male

54

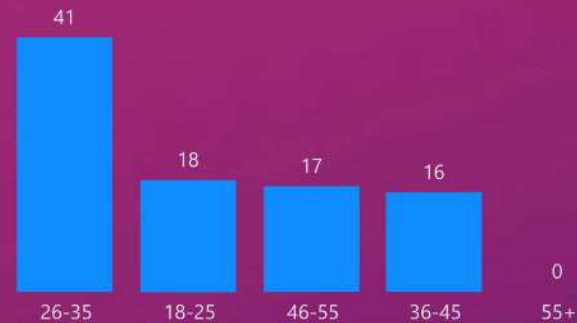
Female

38

Attrition by Education



Attrition by age



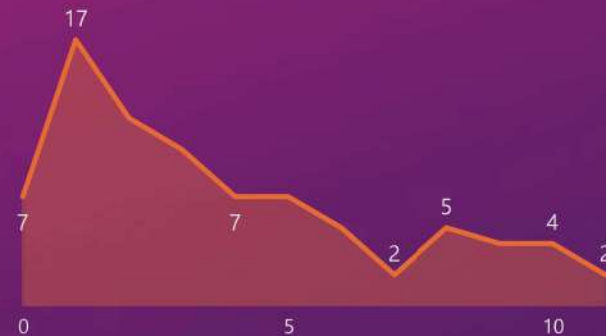
JobRole

	1	2	3	4	Total
Sales Representative	7	10	9	7	33
Sales Executive	16	9	18	14	57
Manager	0	1	0	1	2
Total	23	20	27	22	92

Attrition by Salary Slab



Attrition by Years at Company



Attrition by Job Role



HR ANALYTICS DASHBOARD

Research & Devel... 

No. Of Employee

961

Attrition

133

Attrition Rate

13.84%

Avg. Age

37


Avg Salary

6.3K

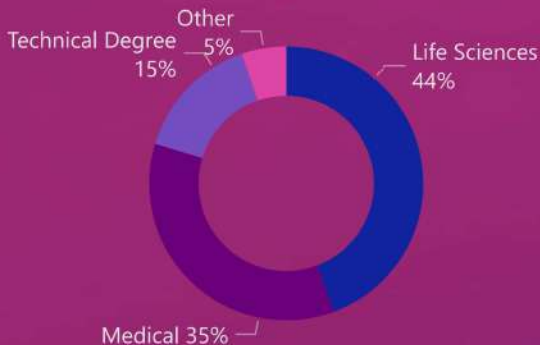
Avg. work years

6.9

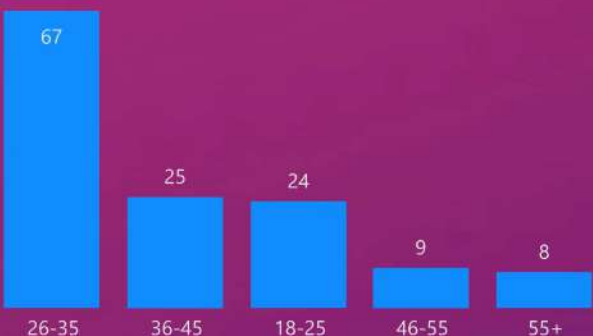
Attrition by Gender



Attrition by Education



Attrition by age



JobRole

	1	2	3	4	Total
Research Scientist	13	10	15	9	47
Research Director	0	1	1	0	2
Manufacturing Director	2	2	4	2	10
Manager	1	1	1	0	3
Laboratory Technician	20	8	21	13	62
Healthcare Representative	2	2	1	4	9
Total	38	24	43	28	133

Attrition by Salary Slab



Attrition by Years at Company



Attrition by Job Role



HR ANALYTICS DASHBOARD

Human Resources

Attrition by Gender

No. Of Employee

63

Attrition

12

Attrition Rate

19.05%

Avg. Age

38

Avg Salary

6.7K

Avg. work years

7.2

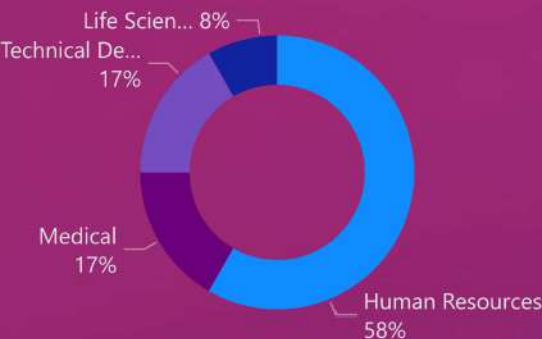
Female

6

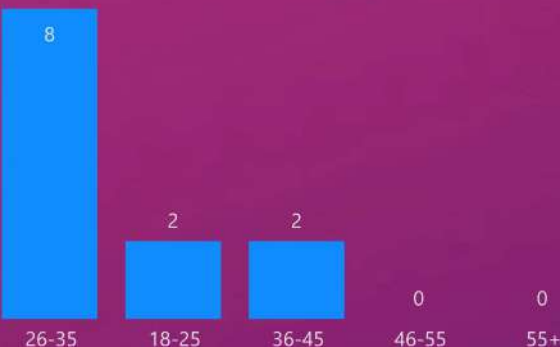
Male

6

Attrition by Education



Attrition by age



JobRole

	1	2	3	4	Total
Manager	0	0	0	0	0
Human Resources	5	2	3	2	12
Total	5	2	3	2	12

Attrition by Salary Slab



Attrition by Years at Company



Attrition by Job Role



HR ANALYTICS DASHBOARD

All

Attrition by Gender



No. Of Employee

1470

Attrition

237

Attrition Rate

16.12%

Avg. Age

37

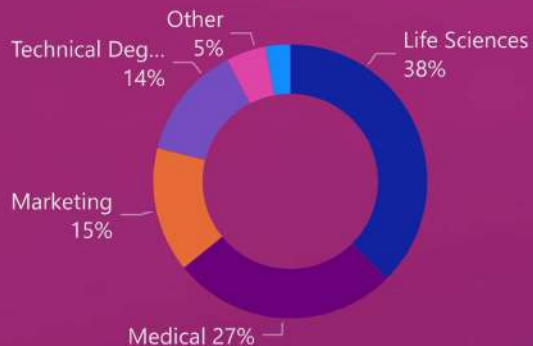
Avg Salary

6.5K

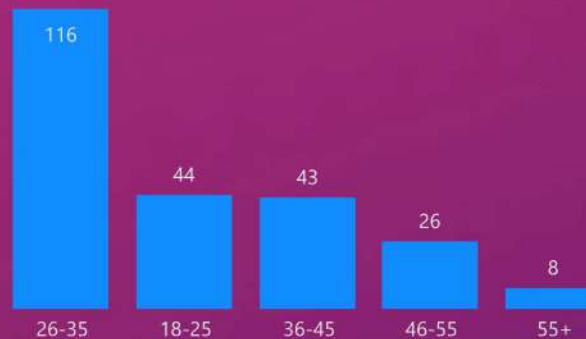
Avg. work years

7.0

Attrition by Education



Attrition by age



JobRole

	1	2	3	4	Total
Sales Representative	7	10	9	7	33
Sales Executive	16	9	18	14	57
Research Scientist	13	10	15	9	47
Research Director	0	1	1	0	2
Manufacturing Director	2	2	4	2	10
Manager	1	2	1	1	5
Laboratory Technician	20	8	21	13	62
Human Resources	5	2	3	2	12
Healthcare Representative	2	2	1	4	9
Total	66	46	73	52	237

Attrition by Salary Slab



Attrition by Years at Company



Attrition by Job Role

