

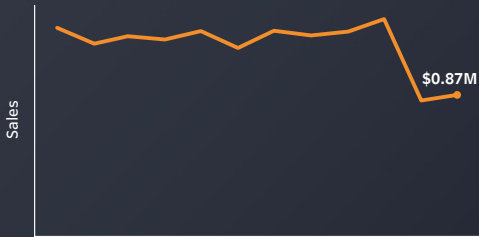
ECOMMERCE SALES DASHBOARD | YTD Sales Analysis

Market  
All

Customer Segment  
All

Sales  
\$14.11M

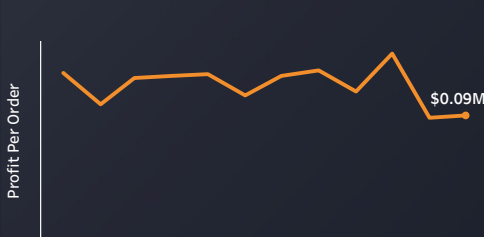
▲5.04% vs Pre Yr



Month of Order Date

Profit  
\$1.30M

▼-0.46% vs Pre Yr



Month of Order Date

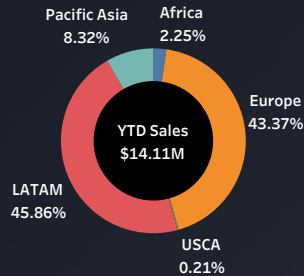
Order Quantity  
# 157,978

▲15.02% vs Pre Yr

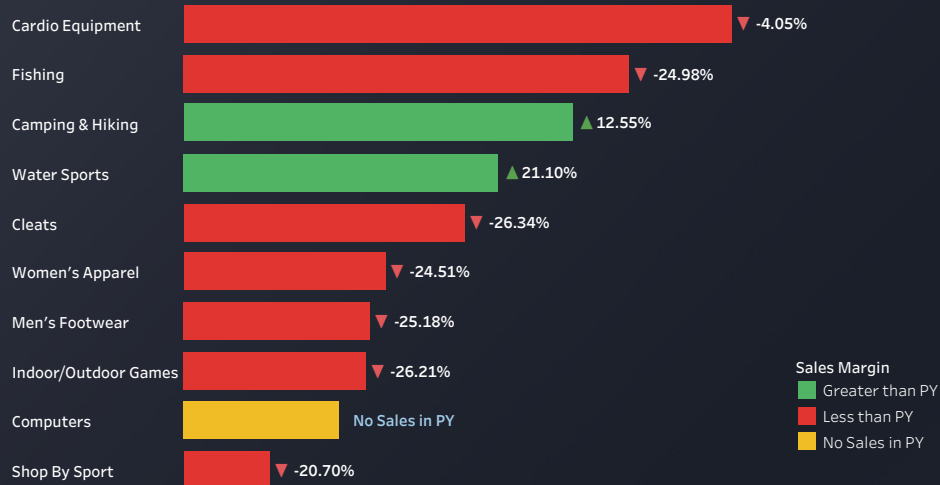


Month of Order Date

Market Share by Sales



Category wise YTD vs PYTD Sales



Year To Date Sales

Market wise Customer Acquisition per month

