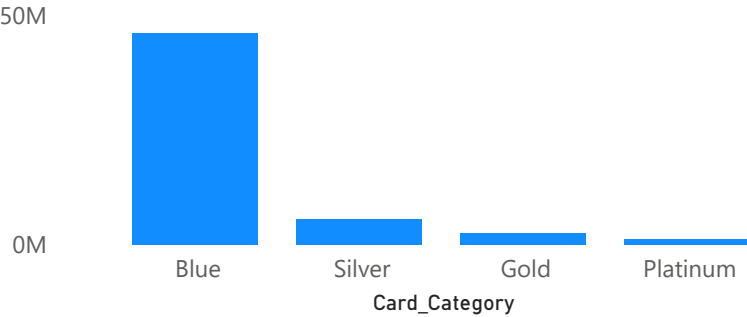
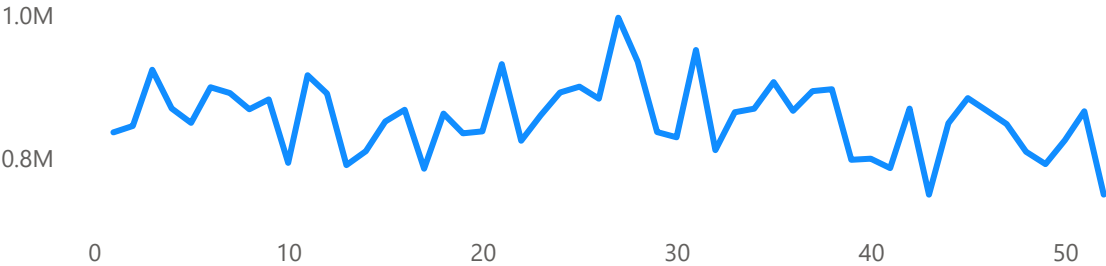


Sum of Revenue by Card_Category



weekly Total_Trans_Amt



Newweeknum	Previousweekr evenue	Currentwee krevenue	wk_over_wk _Revenue
▼			

52	1070439	933134	-13%
51	1026549	1070439	4%
50	980152	1026549	5%

Delinquent_Acc	%GT Count of Delinquent_Acc
▲	

0	93.93%
1	6.07%
Total	100.00%

Credit Card Transaction Report

Revenue
55M

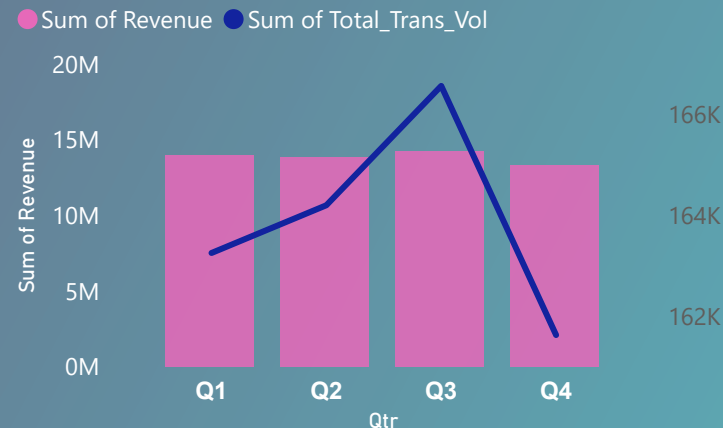
Interest
8M

Transaction Amount
45M

Transaction count
656K

Card_Category	Sum of Revenue	Sum of Total_Trans_Amt	Sum of Interest_Earned
Platinum	1135608	953314	161629
Gold	2454072	2024078	373784
Silver	5586332	4586746	812081
Blue	46139398	36957875	6495888
Total	55315410	44522013	7843382

Revenue Total_Trans_cost by Qtr



Week_Start_Date

All

Q4

Q3

Q2

Q1

Silver

Blue

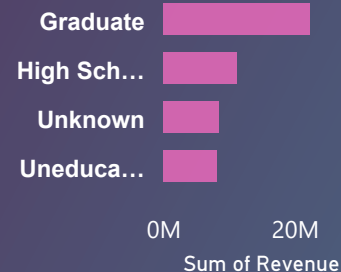
Gold

Platinum

F

M

Revenue by Education



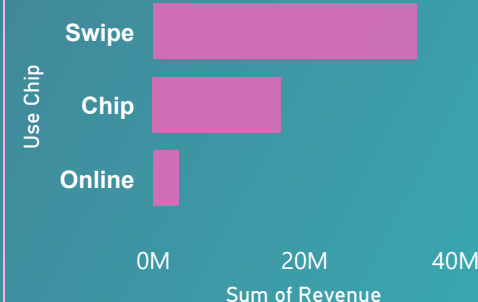
Revenue by Occupation



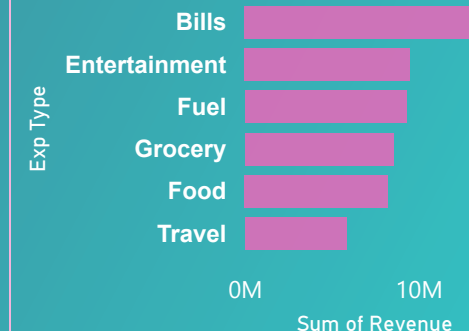
Revenue by Card



Revenue by Chip



Revenue by Exp Type



Credit Card Customer Report

Revenue

55M

Interest

8M

Income

576M

CSS

3.19

M

30M

F

25M

Week_Start_Date

All

Q4

Q3

Q2

Q1

Silver

Blue

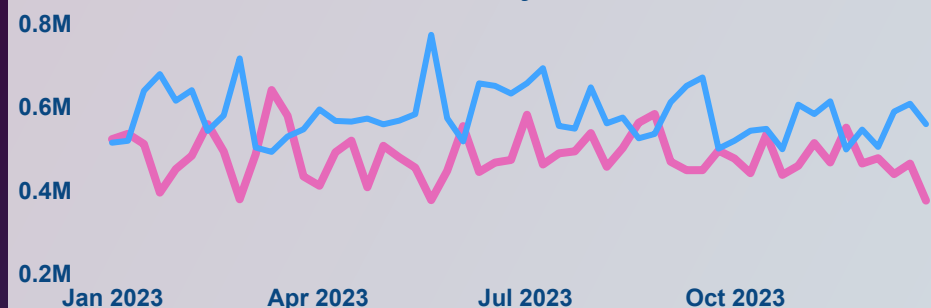
Gold

Platinum

Swipe

Chip

Revenue by Week

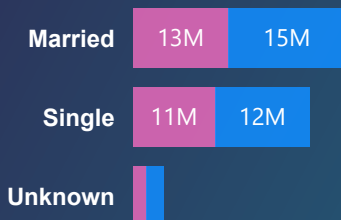


Customer_Job	Income_Group	Sum of Revenue	Sum of Interest_Earned
Retirees	LOW	956719	131292
Businessman	LOW	1132420	150259
White-collar	LOW	1184846	156280
Govt	LOW	1329894	182139
Total		55315410	7843382

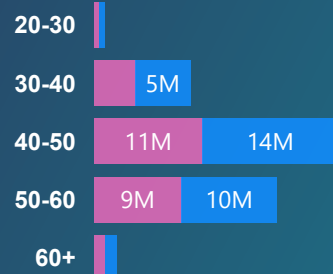
Revenue by Income



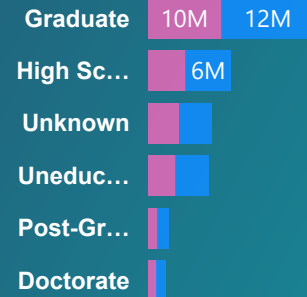
Revenue by Marital Status



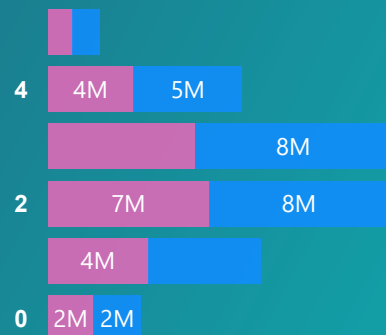
Revenue by Age



Revenue by Education



Dependent Count



Top 5 States

