

Outlet Location...

All

Outlet Type

All

Item Type

All

1.20M

TOTAL SALES



8523

NUMBER OF ITEMS



\$141

AVERAGE SALES



3.9

AVERAGE RATING



Metrics

TOTAL SALES

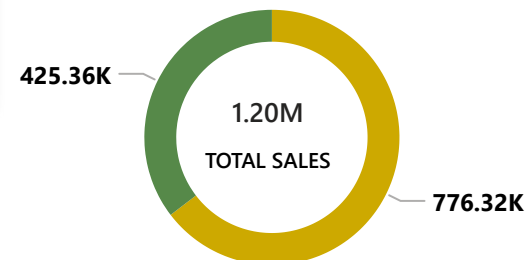
AVERAGE SALES

NUMBER OF
ITEMS

AVERAGE RATING

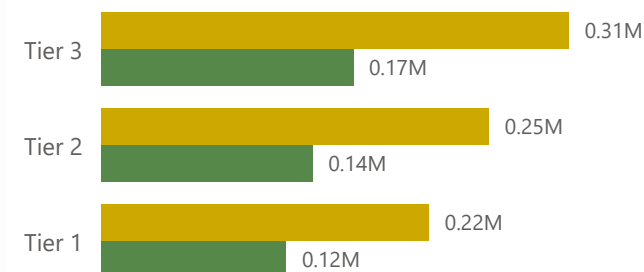
FAT CONTENT

Item Fat ... ● Low Fat ● Regular

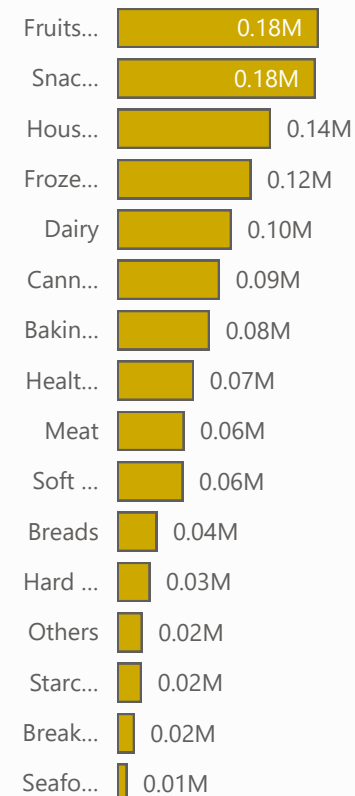


FAT BY OUTLET

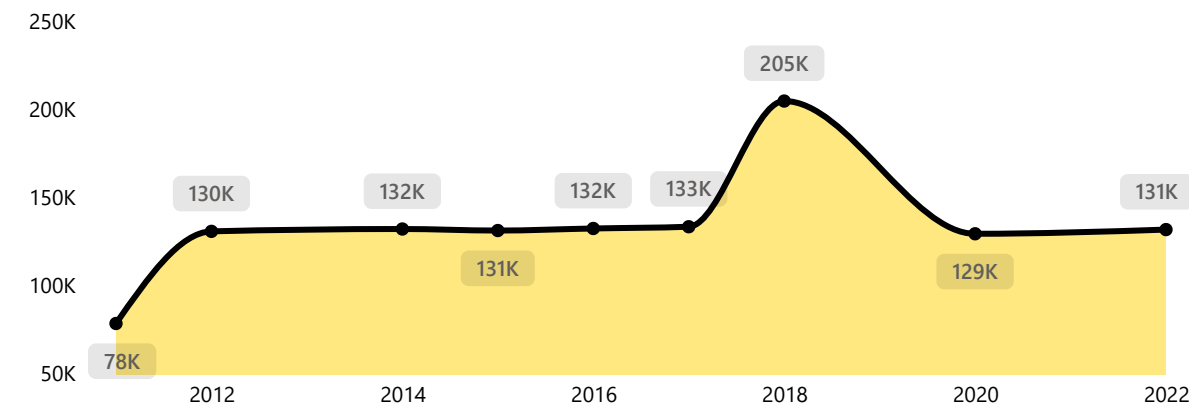
● Low Fat ● Regular



ITEM TYPE

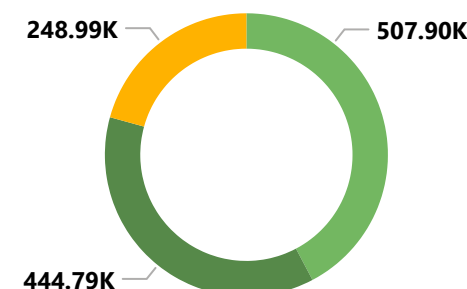


OUTLET ESTABLISHMENT

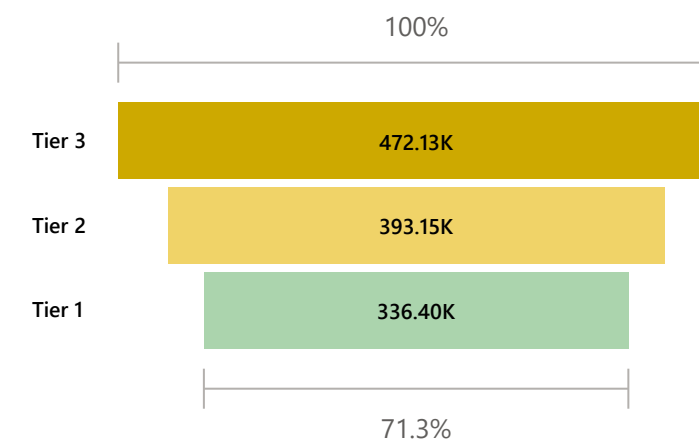


OUTLET SIZE

Outlet Size ● Medium ● Small ● High



OUTLET LOCATION



OUTLET TYPE

Outlet Type	TOTAL SALES	NUMBER OF ITEMS	AVERAGE SALES	AVERAGE RATING	ITEM VISIBILITY
Supermarket Type1	787.55K	5577	\$141	4	338.65
Grocery Store	151.94K	1083	\$140	4	113.57
Supermarket Type2	131.48K	928	\$142	4	56.62
Supermarket Type3	130.71K	935	\$140	4	54.80