

Adding an existing project to GitHub using the command line

MAC | WINDOWS | LINUX

Putting your existing work on GitHub can let you share and collaborate in lots of great ways.

If you are migrating your project from CodePlex, read the [migration guide](#) for more information.

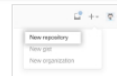
Tip: If you're most comfortable with a point-and-click user interface, try adding your project with GitHub Desktop. For more information, see "Adding a repository from your local computer to GitHub Desktop" in the *GitHub Desktop Help*.

Warning: Never `git add`, `commit`, or `push` sensitive information to a remote repository. Sensitive information can include, but is not limited to:

- › Passwords
- › SSH keys
- › [AWS access keys](#)
- › API keys
- › Credit card numbers
- › PIN numbers

For more information, see "[Removing sensitive data from a repository](#)."

- 1 Create a new repository on GitHub. To avoid errors, do not initialize the new repository with `README`, license, or `gitignore` files. You can add these files after your project has been pushed to GitHub.



- 2 Open Git Bash.

- 3 Change the current working directory to your local project.

- 4 Initialize the local directory as a Git repository.


```
$ git init
```

- 5 Add the files in your new local repository. This stages them for the first commit.

```
$ git add .
# Adds the files in the local repository and stages them for commit. To
unstage a file, use 'git reset HEAD YOUR-FILE'.
```

- 6 Commit the files that you've staged in your local repository.

```
$ git commit -m "First commit"
# Commits the tracked changes and prepares them to be pushed to a remote
repository. To remove this commit and modify the file, use 'git reset --soft
HEAD~1' and commit and add the file again.
```

- 7 At the top of your GitHub repository's Quick Setup page, click  to copy the remote repository URL.



- 8 In the Command prompt, add the URL for the remote repository where your local repository will be pushed.

```
$ git remote add origin remote_repository_URL
# Sets the new remote
$ git remote -v
# Verifies the new remote URL
```

- 9 Push the changes in your local repository to GitHub.


```
$ git push origin master
# Pushes the changes in your local repository up to the remote repository you
specified as the origin
```

Article versions

- [GitHub.com](#)
- [GitHub Enterprise 2.15](#)
- [GitHub Enterprise 2.14](#)
- [GitHub Enterprise 2.13](#)
- [GitHub Enterprise 2.12](#)

Further reading

- › ["Adding a file to a repository using the command line"](#)

 [Contact a human](#)

© 2018 GitHub Inc. All rights reserved.



[Terms of Service](#) [Privacy](#) [Security](#) [Support](#)