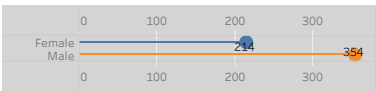


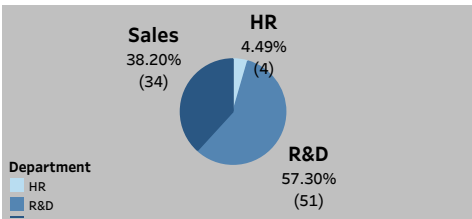
HR Analytics Dashboard

Education Multiple values

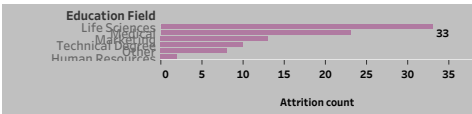
Employee Count	Attrition count	Attrition rate	Active employees	Avg. Age
568	89	15.67%	479	37



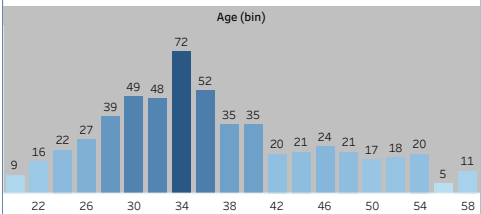
Departmentwise Attrition



Education Field wise Attrition



No.of Employees by Age Group



Job Role Satisfaction

Job Role	Job Satisfaction				Grand To..
	1	2	3	4	
Healthcare Represent..	8	9	24	18	59
Human Resources	1	4	8	2	15
Laboratory Technician	20	13	31	29	93
Manager	10	8	12	8	38
Manufacturing Director	10	8	21	14	53
Research Director	2	8	12	8	30
Research Scientist	22	17	29	48	116
Sales Executive	25	18	35	50	128
Sales Representative	8	8	11	9	36
Grand Total	106	93	183	186	568

Attrition Rate by Gender with different age group

